SFL TRANSITION OVERVIEW PACKETWEST

FY24

Transitioned Soldier Overview



TABLE OF CONTENTS

Contents

Introduction	3
Western Region	4
Alaska	5
Information on Soldiers Transitioned to Alaska (500)	6
Arizona	7
Information on Soldiers Transitioned to Arizona (1,200)	8
California	9
Information on Soldiers Transitioned to California (3,323)	10
Colorado	11
Information on Soldiers Transitioned to Colorado (2,314)	12
Hawaii	13
Information on Soldiers Transitioned to Hawaii (666)	14
Idaho	15
Information on Soldiers Transitioned to Idaho (272)	16
Montana	17
Information on Soldiers Transitioned to Montana (138)	18
New Mexico	19
Information on Soldiers Transitioned to New Mexico (329)	20
Nevada	21
Information on Soldiers Transitioned to Nevada (450)	22
Oregon	23
Information on Soldiers Transitioned to Oregon (357)	24
Utah	25
Information on Soldiers Transitioned to Utah (334)	26
Washington	27
Information on Soldiers Transitioned to Washington (2,221)	28

TABLE OF CONTENTS

Contact/ Company Information _____

29

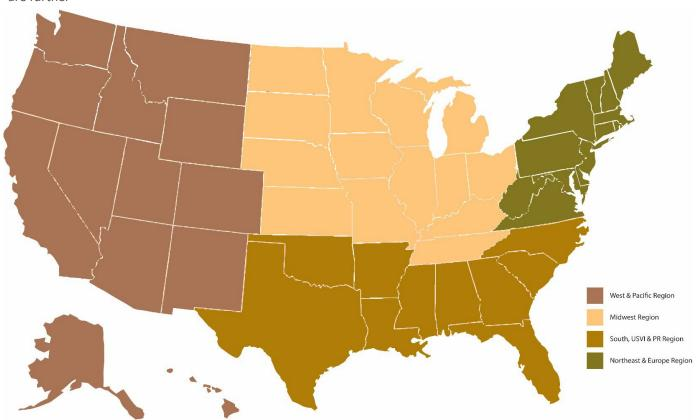
Introduction

SOLDIER FOR LIFE

Every year, roughly 62,000 Soldiers transition out of the Army*. To better serve this population, the Soldier for Life Analytics and Research team conducts a thorough investigation on the demographics of those that transitioned back into the civilian population, state by state. While we cannot know with exact certainty the number of Soldiers in our sampling that relocated to, or remained in, these areas, this is currently the best tool we have to speculate about the population and location for post service residency. In addition to assessing where Soldiers planned on residing after service, we simultaneously evaluated where they entered from. Each state overview is broken down by how many Soldiers entered service from that state, how many stated an intent to return/stay in that state, and how many non-state natives planned on making that state their home. The data are further

broken down by those individuals who transitioned from an installation within the state and those who transitioned from another state. Demographics are also provided on the bottom of each page for all Soldiers who planned on going to or staying in the state. All data presented in the following analysis is derived strictly from transitioned Soldiers' DD-214s, which is populated from the Army's TRANSPROC system. Data pulled spans the 2024 fiscal year (FY24).

It is important to note that if there are less than 100 soldiers that transitioned to a state this review will not include that state.



^{*}Transition data does not account for National Guard or Reservists and only includes Soldiers within the Army's Active component that had an Honorable or Honorable general character of service.

Western Region

LTC Raymond Willson **West Deputy Director** SFC Olajide Gamu WA MT OR ID WY NV UT CA CO AZ NM AK HI

West Director

Alaska

FY24 Alaska	
Total Army Records	
Total Soldiers Entered in AK	

Total Soldiers Entered in AK

Total from AK staying in AK

Total Soldiers Transitioned to AK

127

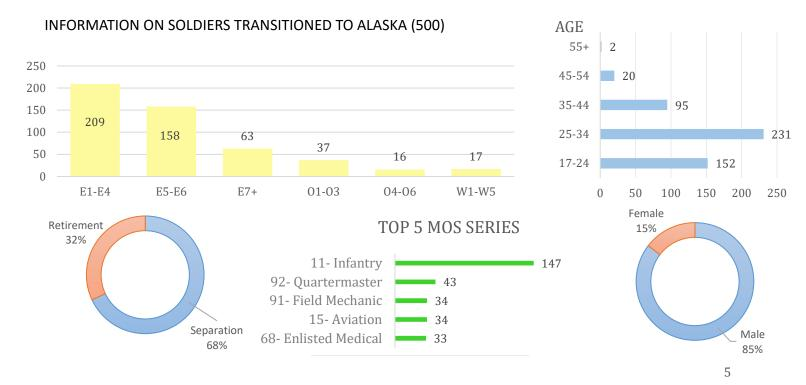
Loss of 67 Alaskans

500

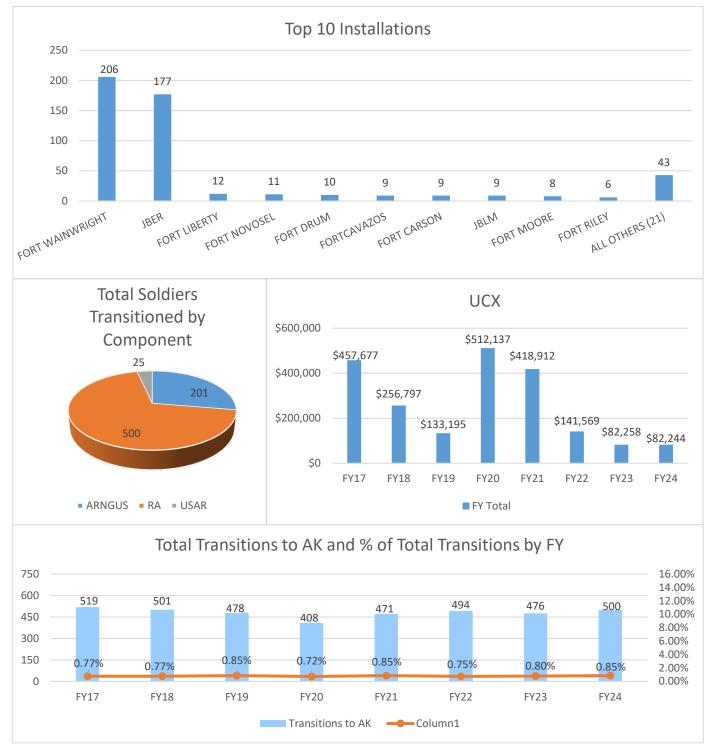
Gain of 440 non-Alaskans

Entered in AK (127)	Transitioned from a base in AK Fort Wainwright 9(8/1) JB ELMENDORF-RICHARDSON 14(12/2)	23	Staying in AK Going to another state	20	3
	Transitioned from a base NOT in AK	104	Going to AK Going to another state	40	64
Did not enter in AK (58,376)	Transitioned from a base in AK	1,624	Staying in AK Going to another state	363	1,261
	Transitioned from a base NOT in AK	56,752	Going to AK Going to another state	77	56,675
			Total to Alaska Total to another state	500	58,003

58,503



Information on Soldiers Transitioned to Alaska (500)

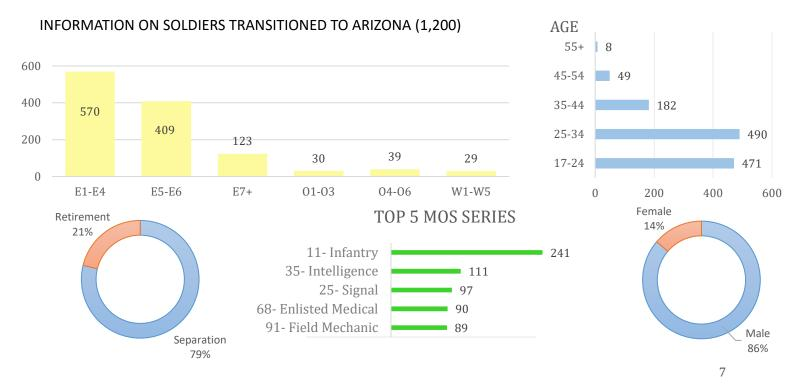


Arizona

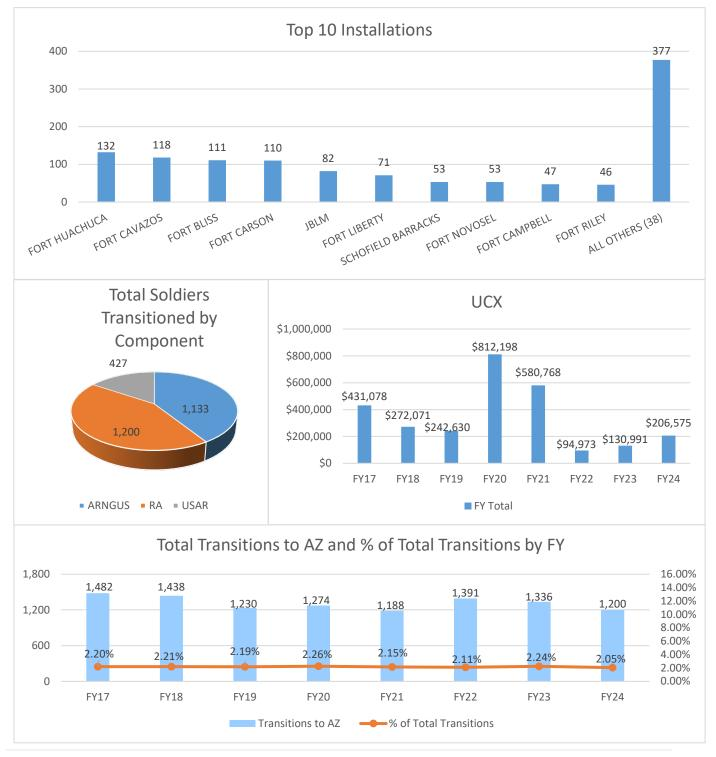
FY24 Arizona

Total Army Records	58,503	
Total Soldiers Entered in AZ	1,356	
Total from AZ staying in AZ	721	Loss of 635 Arizonans
Total Soldiers Transitioned to AZ	1,200	Gain of 479 non-Arizonans

Entered in AZ (1,356)	Transitioned from a base in AZ	25	Staying in AZ	22	
	Fort Huachuca 25(22/3)		Going to another state		3
	Transitioned from a base NOT in AZ	1,331	Going to AZ	699	
			Going to another state		632
Did not enter in AZ (57,147)	Transitioned from a base in AZ	223	Staying in AZ	110	
			Going to another state		113
	Transitioned from a base NOT in AZ	56,924	Going to AZ	369	
			Going to another state		56,555
			Total to Arizona	1,200	
			Total to another state		57,303



Information on Soldiers Transitioned to Arizona (1,200)



California

	_		_
FY24	Са	litor	'nia

Total Army Records

Total Soldiers Entered in CA

Total from CA staying in CA Total Soldiers Transitioned		2,803 3,323	Loss of 2,831 Californians Gain of 520 non-Californians		
		,			
Entered in CA (5,634)	Transitioned from a base in CA Fort Irwin 178(154/24) Presidio of Monterey 21(19/2)	199	Staying in CA Going to another state	173	26
	Transitioned from a base NOT i	n CA 5,435	Going to CA Going to another state	2,630	2,805

58,503

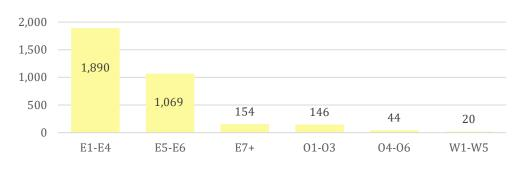
5,634

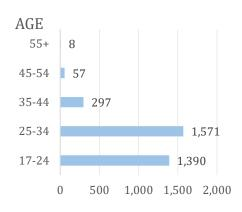
Did not enter in CA (52,869) Transitioned from a base in CA 505 Staying in CA 60 Going to another state

Transitioned from a base NOT in CA 52,364 Going to CA 440 Going to another state 51,924

Total to California 3,323
Total to another state 55,180

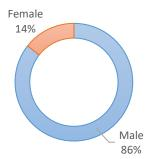
INFORMATION ON SOLDIERS TRANSITIONED TO CALIFORNIA (3,323)







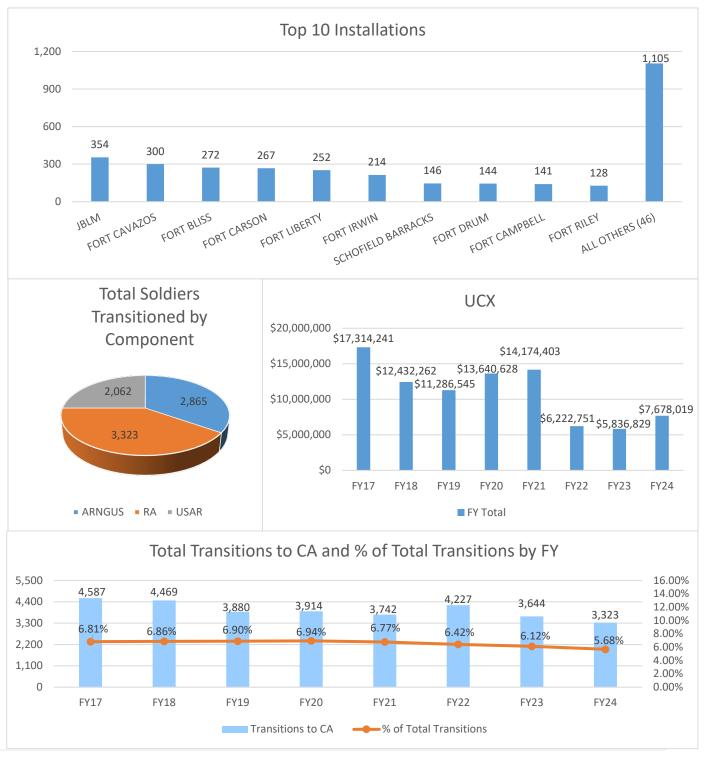




9

425

Information on Soldiers Transitioned to California (3,323)



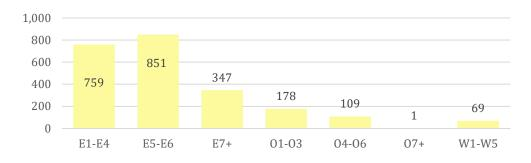
Colorado

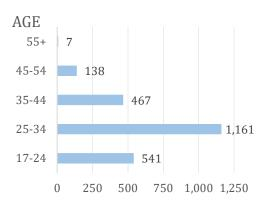
EV21	$C \cap$	lora	dΩ

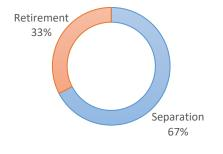
Total Army Records	58,503	
Total Soldiers Entered in CO	951	
Total from CO staying in CO	473	Loss of 478 Coloradans
Total Soldiers Transitioned to CO	2,314	Gain of 1,841 non-Coloradans

Entered in CO (951)	Transitioned from a base in CO	200	Staying in CO	172	
	Fort Carson 200(172/28)		Going to another state		28
	Transitioned from a base NOT in CO	751	Going to CO Going to another state	301	450
Did not enter in CO (57,552)	Transitioned from a base in CO	4,030	Staying in CO Going to another state	1,425	2,605
	Transitioned from a base NOT in CO	53,522	Going to CO Going to another state	416	53,106
			Total to Colorado	2,314	
			Total to another state		56,189

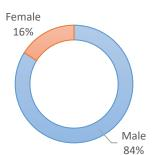
INFORMATION ON SOLDIERS TRANSITIONED TO COLORADO (2,314)





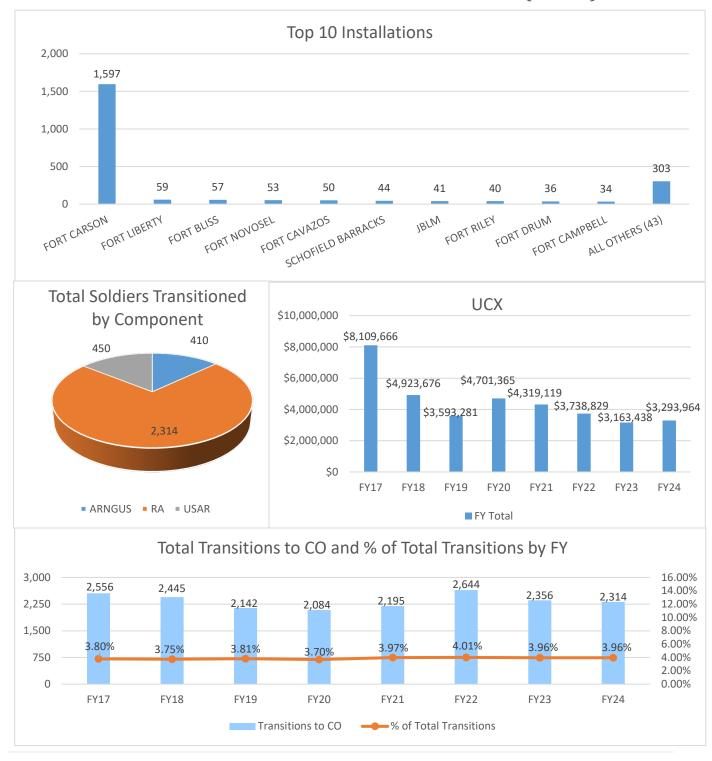






11

Information on Soldiers Transitioned to Colorado (2,314)



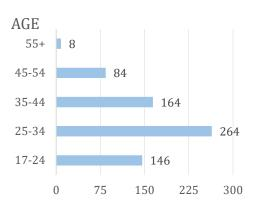
Hawaii

FY24 Hawaii

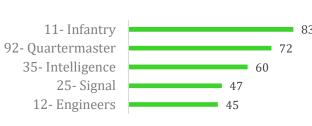
Total Army Records	58,503	
Total Soldiers Entered in HI	482	
Total from HI staying in HI	162	Loss of 320 Hawaiians
Total Soldiers Transitioned to HI	666	Gain of 504 non-Hawaiians

Entered in HI (482)	Transitioned from a base in HI	72	Staying in HI	49	
	Schofield Barracks 72(49/23)		Going to another state		23
	Transitioned from a base NOT in HI	410	Going to HI	113	
			Going to another state		297
Did not enter in HI (58,021)	Transitioned from a base in HI	2,136	Staying in HI	389	
			Going to another state		1,747
	Transitioned from a base NOT in HI	55,885	Going to HI	115	
			Going to another state		55,770
			Total to Hawaii	666	
			Total to another state		57,837

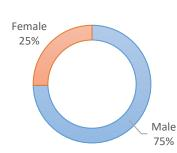






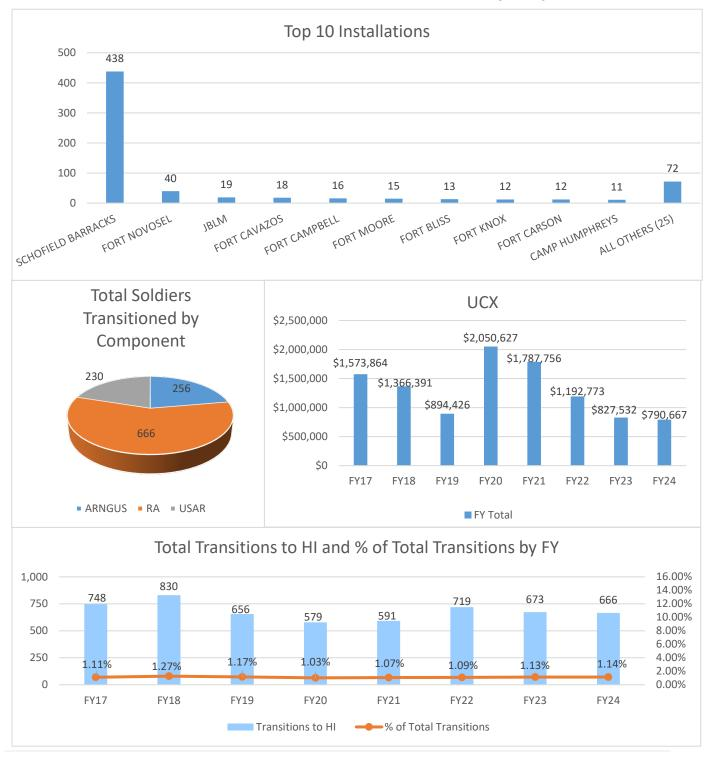


TOP 5 MOS SERIES



13

Information on Soldiers Transitioned to Hawaii (666)

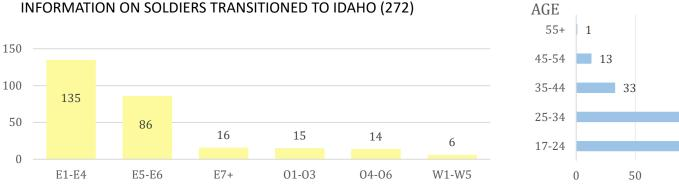



Idaho

FY24	Idaho	

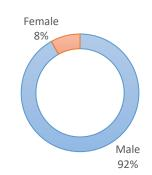
Total Army Records	58,503	
Total Soldiers Entered in ID	254	
Total from ID staying in ID	124	Loss of 130 Idahoans
Total Soldiers Transitioned to ID	272	Gain of 148 non-Idahoans

Entered in ID (254)	Transitioned from a base in ID N/A	0	Staying in ID Going to another state	0	0
	Transitioned from a base NOT in ID	254	Going to ID Going to another state	124	130
Did not enter in ID (58,249)	Transitioned from a base in ID	0	Staying in ID Going to another state	0	0
	Transitioned from a base NOT in ID	58,249	Going to ID Going to another state	148	58,101
			Total to Idaho Total to another state	272	58,231





INFORMATION ON SOLDIERS TRANSITIONED TO IDAHO (272)



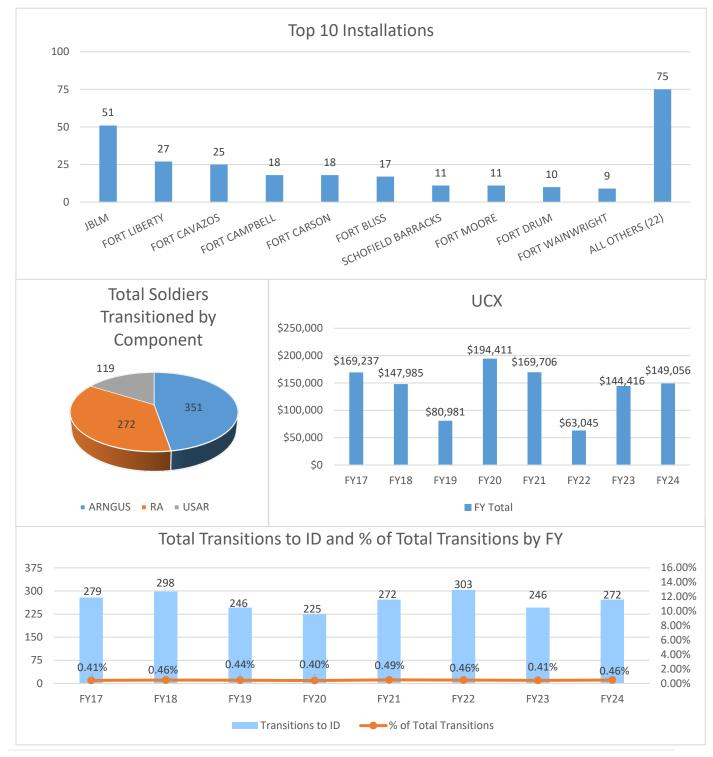
100

106

119

150

Information on Soldiers Transitioned to Idaho (272)

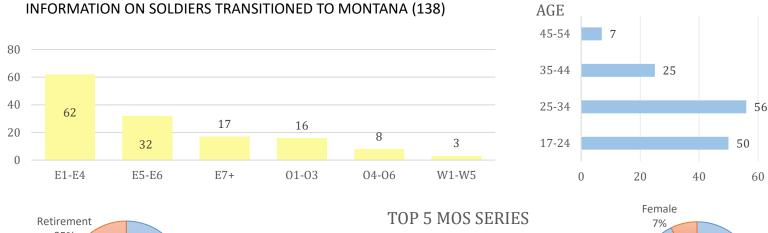


Montana

FY24	M	ont	tana

Total Army Records	58,503	
Total Soldiers Entered in MT	217	
Total from MT staying in MT	73	Loss of 144 Montanans
Total Soldiers Transitioned to MT	138	Gain of 65 non-Montanans

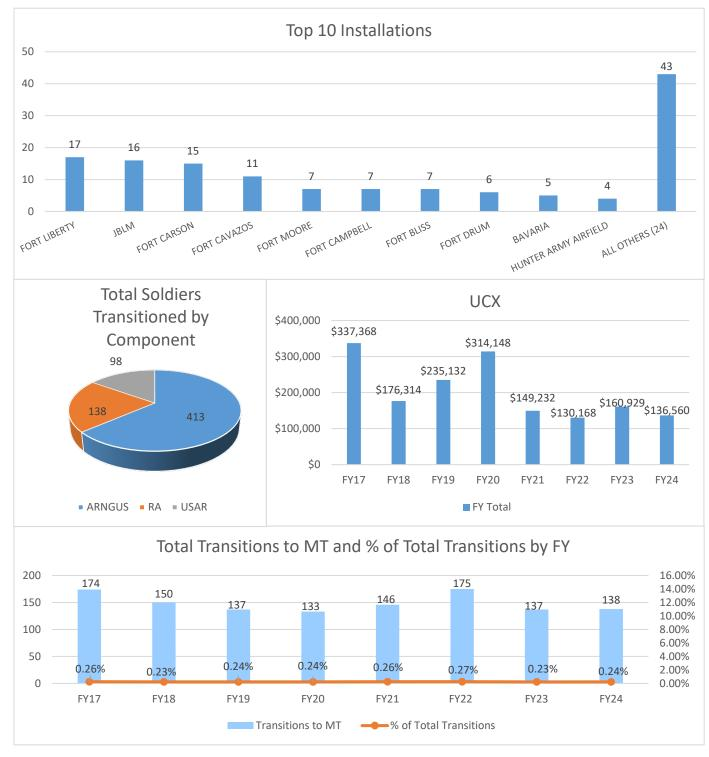
Entered in MT (217)	Transitioned from a base in MT	0	Staying in MT	0	
	N/A		Going to another state		0
	Transitioned from a base NOT in MT	217	Going to MT	73	
			Going to another state		144
Did not enter in MT (58,286)	Transitioned from a base in MT	0	Staying in MT	0	
			Going to another state		0
	Transitioned from a base NOT in MT	58,286	Going to MT	65	
			Going to another state		58,221
			Total to Montana	138	
			Total to another state		58,365





17

Information on Soldiers Transitioned to Montana (138)



New Mexico

EV2/I	Naw	Mexico	

Total Army Records	58,503	
Total Soldiers Entered in NM	299	
Total from NM staying in NM	147	Loss of 152 New Mexicans
Total Soldiers Transitioned to NM	329	Gain of 182 non-New Mexicans

Entered in NM (299)	Transitioned from a base in NM N/A	0	Staying in NM Going to another state	0	0
	Transitioned from a base NOT in NM	299	Going to NM Going to another state	147	152
Did not enter in NM (58,204)	Transitioned from a base in NM	0	Staying in NM Going to another state	0	0
	Transitioned from a base NOT in NM	58,204	Going to NM Going to another state	182	58,022
			Total to New Mexico Total to another state	329	58,174



The above table and charts contain data extracted from the annual TRANSPROC report and is filtered to show Active Component Soldiers receiving either an Honorable or an Other than Honorable General Discharge. Some of the data in the above charts contain blank fields and may not reflect the Total number of Soldiers Transitioned to the state.

28

Male

88%

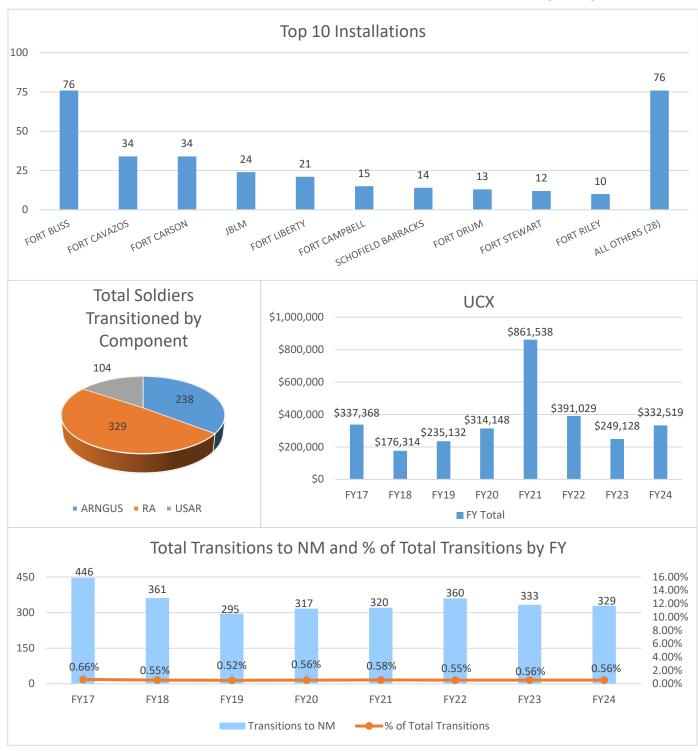
68- Enlisted Medical

91- Field Mechanic

Separation

82%

Information on Soldiers Transitioned to New Mexico (329)

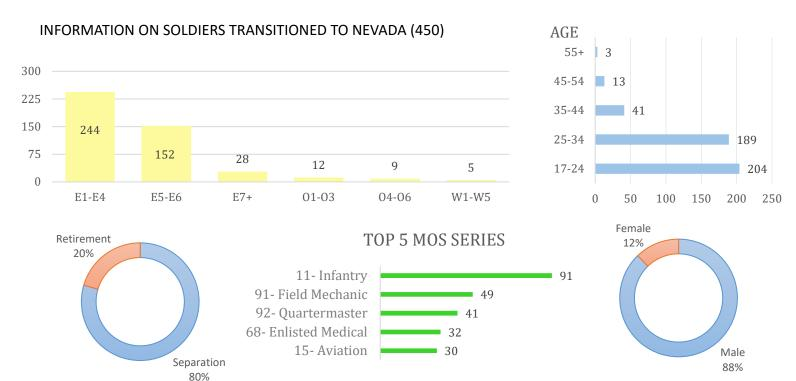


Nevada

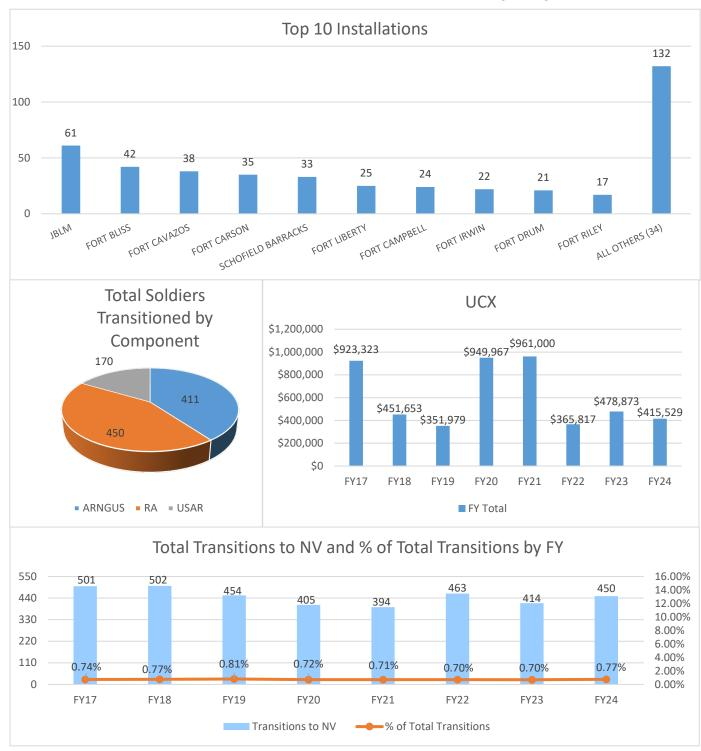
EV/2.4	NII
FY/4	Nevada

Total Army Records	58,503	
Total Soldiers Entered in NV	318	
Total from NV staying in NV	182	Loss of 136 Nevadans
Total Soldiers Transitioned to NV	450	Gain of 268 non-Nevadans

Entered in NV (318)	Transitioned from a base in NV	0	Staying in NV	0	
·	N/A		Going to another state		0
	Transitioned from a base NOT in NV	318	Going to NV	182	
			Going to another state		136
Did not enter in NV (58,185)	Transitioned from a base in NV	0	Staying in NV	0	
			Going to another state		0
	Transitioned from a base NOT in NV	58,185	Going to NV	268	
			Going to another state		57,917
			Total to Nevada	450	
			Total to another state		58,053



Information on Soldiers Transitioned to Nevada (450)

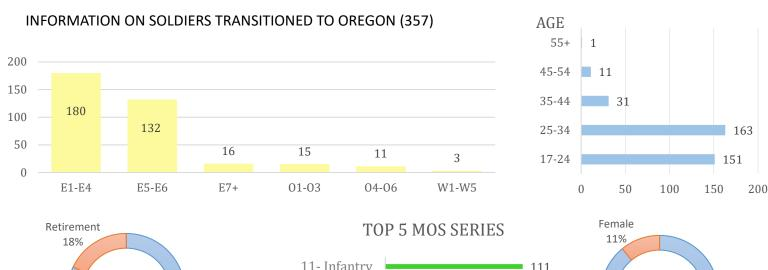


Oregon

FY24	Oregon	

Total Army Records	58.503	
Total Soldiers Entered in OR	621	
Total from OR staying in OR	231	Loss of 390 Oregonians
Total Soldiers Transitioned to OR	357	Gain of 126 non-Oregonians

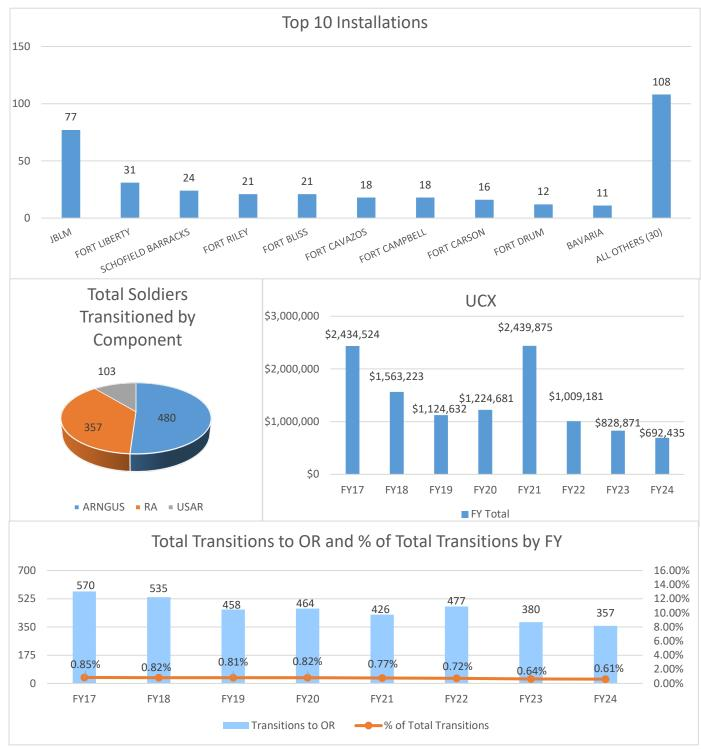
Entered in OR (621)	Transitioned from a base in OR	0	Staying in OR	0	
	N/A		Going to another state		0
	Transitioned from a base NOT in OR	621	Going to OR	231	
			Going to another state		390
Did not enter in OR (57,882)	Transitioned from a base in OR	0	Staying in OR	0	
			Going to another state		0
	Transitioned from a base NOT in OR	57,882	Going to OR	126	
			Going to another state		57,756
			Total to Oregon	357	
			Total to another state		58,146





23

Information on Soldiers Transitioned to Oregon (357)

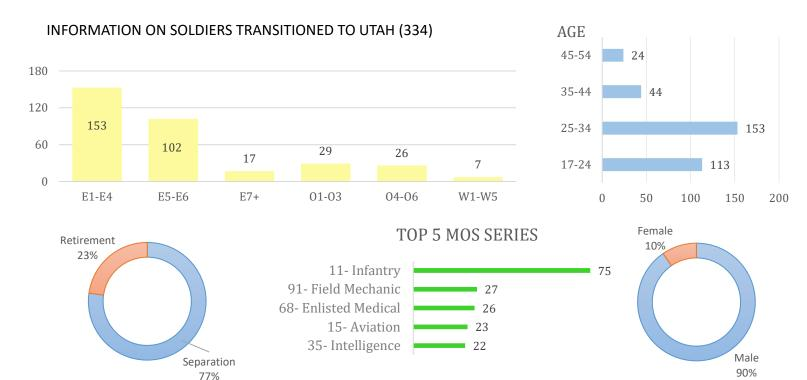


Utah

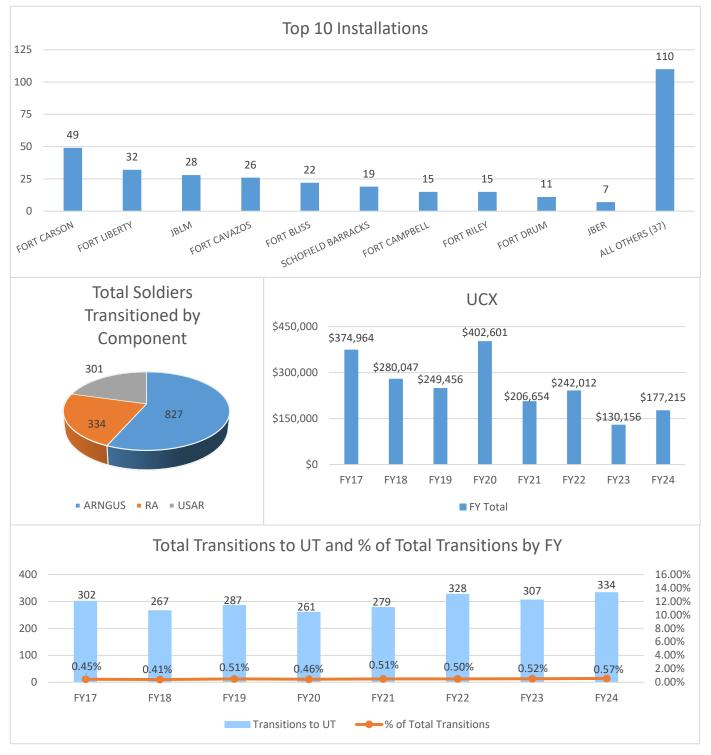
EV21	1	Itah

Total Army Records	58,503	
Total Soldiers Entered in UT	528	
Total from UT staying in UT	209	Loss of 319 Utahans
Total Soldiers Transitioned to UT	334	Gain of 125 non-Utahans

Entered in UT (528)	Transitioned from a base in UT	0	Staying In UT	0	
	N/A		Going to another state		0
	Transitioned from a base NOT in UT	528	Going to UT	209	
			Going to another state		319
Did not enter in UT (57,975)	Transitioned from a base in UT	0	Staying in UT	0	
			Going to another state		0
	Transitioned from a base NOT in UT	57,975	Going to UT	125	
			Going to another state		57,850
			Total to Utah	334	
			Total to another state		58,169



Information on Soldiers Transitioned to Utah (334)



Washington

Retirement

31%

Total fro	my Record diers Ento m WA sta		WA		58,503 1,136 549 2,221		Loss of 587 Was Gain of 1,672 no	_		
Entered	in WA (1,	,136)		d from a base Chord 232(18		232	Staying in WA Going to anothe	r state	189	43
				d from a base		904	Going to WA Going to anothe		360	544
Did not e	enter in V	VA (57,367)		from a base		3,635	Staying in WA Going to anothe	r state	1,238	2,397
			Transitioned	d from a base	NOT IN WA	53,732	Going to WA Going to anothe Total to Washing	gton	434 2,221	53,298
INF	ORMATIO	ON ON SOLI	DIERS TRANS	ITIONED TO \	WASHINGT	ON (2,22	Total to another 1) AGE 55+	state		56,282
900 —							45-54	149		
600 —	766	760	336				35-44		483	
300 —	700		330	172	122	65	25-34			1,020
0 —	E1-E4	E5-E6	E7+	01-03	04-06	W1-W	17-24	0 300	555 600 9	000 1,200
	L1-L4	F2-E0	L/ I	01-03	04-00	AA T-AA	3	0 300	5000	700 1,200

27

Male

83%

Female

17%

409

The above table and charts contain data extracted from the annual TRANSPROC report and is filtered to show Active Component Soldiers receiving either an Honorable or an Other than Honorable General Discharge. Some of the data in the above charts contain blank fields and may not reflect the Total number of Soldiers Transitioned to the state.

11- Infantry

15- Aviation

25- Signal

92- Quartermaster 68- Enlisted Medical

Separation

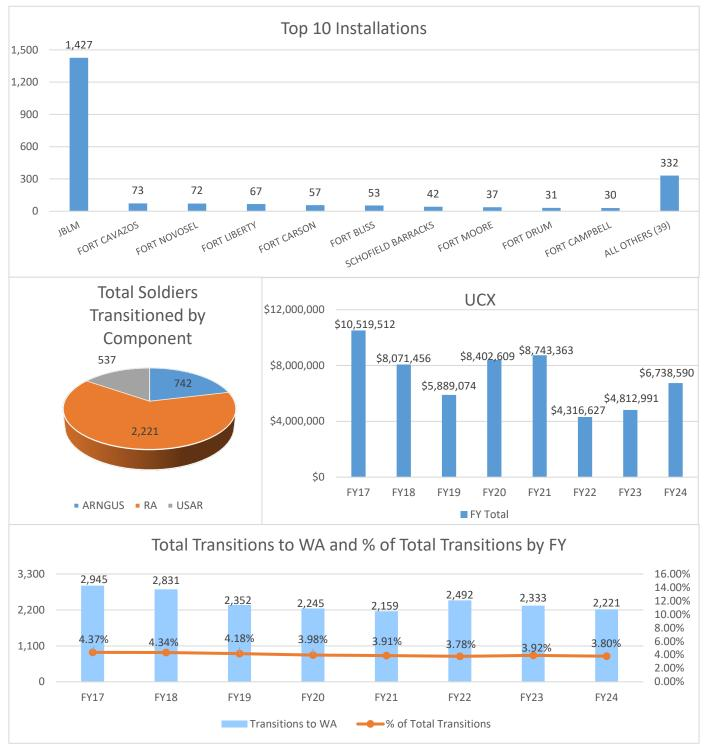
69%

TOP 5 MOS SERIES

181

167

Information on Soldiers Transitioned to Washington (2,221)



Contact/ Company Information

Joseph Prestigiacomo Senior Analyst Tanya Wright Junior Analyst

U.S. Army Soldier for Life 251 18th Street South, Arlington, VA 22202 Tel (703) 545-2637

Email: usarmysoldierforlife@army.mil

https://soldierforlife.army.mil/Transitioned-Soldier-Analytics





Last updated: 12/11/2024