SFL TRANSITION OVERVIEW PACKET MIDWEST

FY24

Transitioning Soldier Overview



TABLE OF CONTENTS

Contents

Introduction	3
Midwestern Region	4
Illinois	5
Information on Soldiers Transitioned to Illinois (1,066)	6
Indiana	7
Information on Soldiers Transitioned to Indiana (739)	8
Iowa	9
Information on Soldiers Transitioned to Iowa (268)	10
Kansas	11
Information on Soldiers Transitioned to Kansas (1,054)	12
Kentucky	13
Information on Soldiers Transitioned to Kentucky (976)	14
Michigan	15
Information on Soldiers Transitioned to Michigan (823)	16
Minnesota	17
Information on Soldiers Transitioned to Minnesota (317)	18
Missouri	19
Information on Soldiers Transitioned to Missouri (944)	20
Nebraska	21
Information on Soldiers Transitioned to Nebraska (200)	22
Ohio	23
Information on Soldiers Transitioned to Ohio (1,175)	24
Tennessee	25
Information on Soldiers Transitioned to Tennessee (2,314)	26
Wisconsin	27
Information on Soldiers Transitioned to Wisconsin (486)	28

TABLE OF CONTENTS

Contact/Company Information	29
, , ,	20

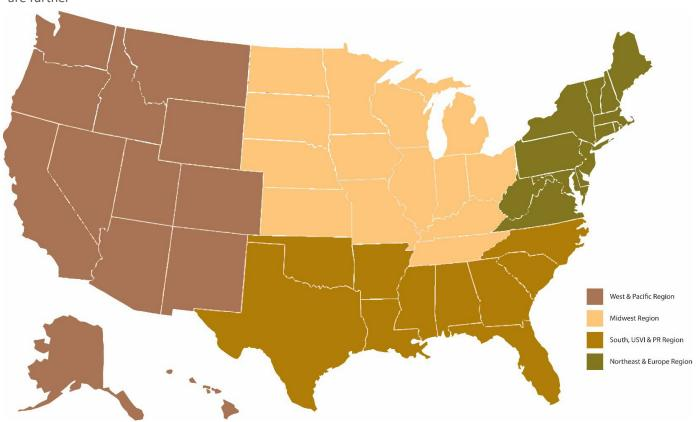
Introduction

SOLDIER FOR LIFE

Every year, roughly 62,000 Soldiers transition out of the Army*. To better serve this population, the Soldier for Life Analytics and Research team conducts a thorough investigation on the demographics of those that transitioned back into the civilian population, state by state. While we cannot know with exact certainty the number of Soldiers in our sampling that relocated to, or remained in, these areas, this is currently the best tool we have to speculate about the population and location for post service residency. In addition to assessing where Soldiers planned on residing after service, we simultaneously evaluated where they entered from. Each state overview is broken down by how many Soldiers entered service from that state, how many stated an intent to return/stay in that state, and how many non-state natives planned on making that state their home. The data are further

broken down by those individuals who transitioned from an installation within the state and those who transitioned from another state. Demographics are also provided on the bottom of each page for all Soldiers who planned on going to or staying in the state. All data presented in the following analysis is derived strictly from transitioned Soldiers' DD-214s, which is populated from the Army's TRANSPROC system. Data pulled spans the 2024 fiscal year (FY24).

It is important to note if there are less than 100 Soldiers that transitioned to a state this review will not include that state.



^{*}Transition data only includes Soldiers within the Army's Active component and does account for National Guard or Reservists.

Midwestern Region

Midwest Director: LTC Joshua Ginn

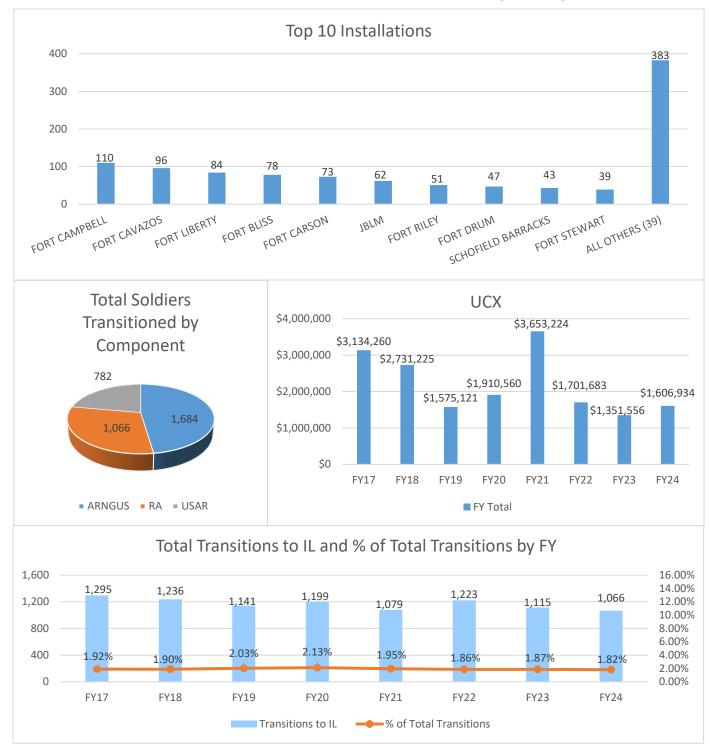
Midwest Deputy Director



Illinois

FY24 Illinois 58,503 **Total Army Records** Total Soldiers Entered in IL 1,158 Total from IL staying in IL 504 Loss of 654 Illinoisans Total Soldiers Transitioned to IL 1,066 Gain of 562 non-Illinoisans **Entered in IL (1,158)** Transitioned from a base in IL 0 Staying in IL 0 0 N/A Going to another state Transitioned from a base NOT in IL Going to IL 504 1,158 654 Going to another state Did not enter in IL (57,345) Transitioned from a base in IL 0 Staying in IL 0 Going to another state Transitioned from a base NOT in IL 57,345 Going to IL 562 Going to another state 56,783 **Total to Illinois** 1,066 Total to another state 57,437 **AGE** INFORMATION ON SOLDIERS TRANSITIONED TO ILLINOIS (1,066) 55+ 600 45-54 25 35-44 112 400 589 25-34 472 200 307 60 65 36 17-24 453 8 1 0 0 200 400 600 E1-E4 E5-E6 E7+ 01-03 04-06 07+ W1-W5 Female 13% **TOP 5 MOS SERIES** Retirement 17% 11-Infantry 91- Field Mechanics 92- Quartermaster 80 12- Engineer Separation Male 13- Field Artillery 83% 87%

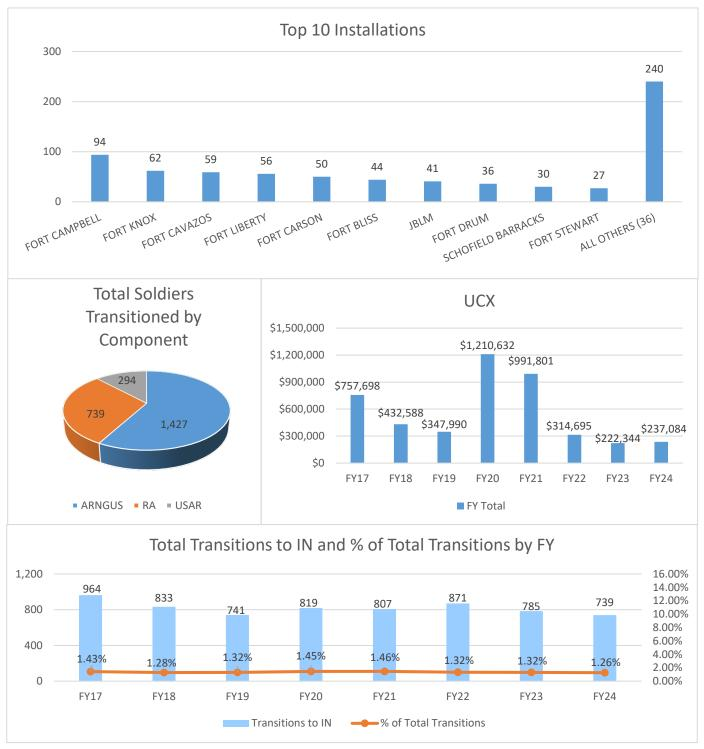
Information on Soldiers Transitioned to Illinois (1,066)



Indiana

Total Sol	ny Record diers Ente m IL stayir	red in IN	N		58,503 734 371 739		Loss of 363 Indianans Gain of 368 non-Indiana	ans	
Entered i	in IN (734))	Transitions N/A	ed from a base	in IN	0	Staying in IN Going to another state	0	0
			Transitione	ed from a base	NOT in IN	734	Going to IN Going to another state	371	363
Did not e	enter in IN	(57,769)	Transition	ed from a base	in IN	0	Staying in IN Going to another state	0	0
			Transition	ed from a base	NOT in IN	57,769	Going to IN	368	
							Going to another state Total to Indiana Total to another state	739	57,401 57,764
	ORMATIC	N ON SOLD	IERS TRAN	SITIONED TO I	INDIANA (7	39)	AGE 55+ 2		
450 —							45-54 26		
300 —	384						35-44	103	200
150 —		208	74	40	25	8	25-34 17-24		306
0 —	E1-E4	E5-E6	E7+	01-03	04-06	W1-W5	0 10	00 200 3	300 400
	rement 1%	S	separation 79%	11- Infa 13- Field Arti 12- Engin 19- Ai 91- Field Mech	antry illery neers	60 	ERIES Fe	emale 9%	Male 91%

Information on Soldiers Transitioned to Indiana (739)

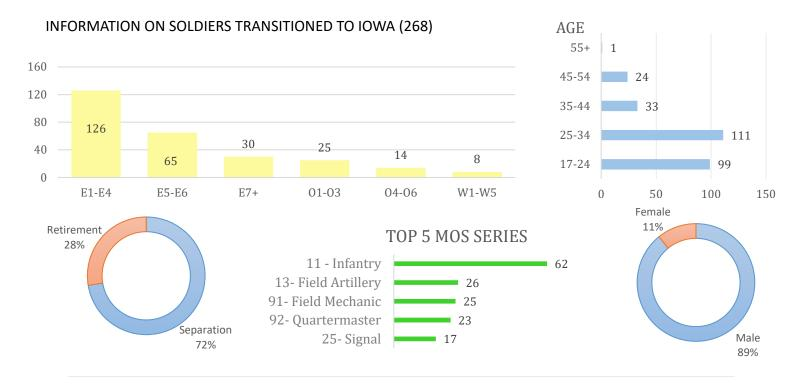


Iowa

FY24	lowa

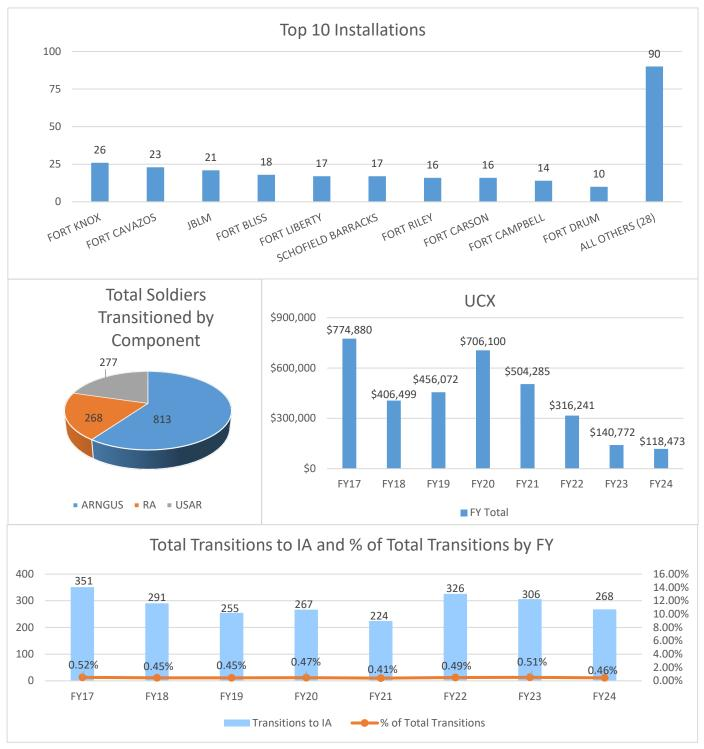
Total Army Records	58,503	
Total Soldiers Entered in IA	318	
Total from IA staying in IA	138	Loss of 180 lowans
Total Soldiers Transitioned to IA	268	Gain of 130 non-lowans

Entered in IA (318)	Transitioned from a base in IA N/A	0	Staying in IA Going to another state	0	0
	Transitioned from a base NOT in IA	318	Going to IA Going to another state	138	180
Did not enter in IA (58,185)	Transitioned from a base in IA	0	Staying in IA Going to another state	0	0
	Transitioned from a base NOT in IA	58,185	Going to IA Going to another state	130	58,055
			Total to lowa Total to another state	268	58,235



9

Information on Soldiers Transitioned to Iowa (268)

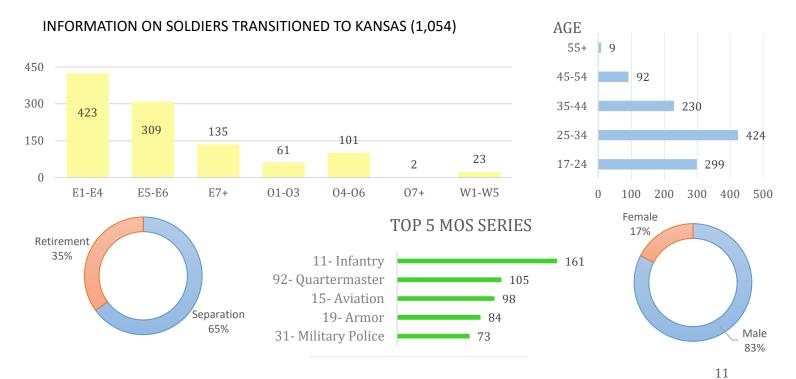


Kansas

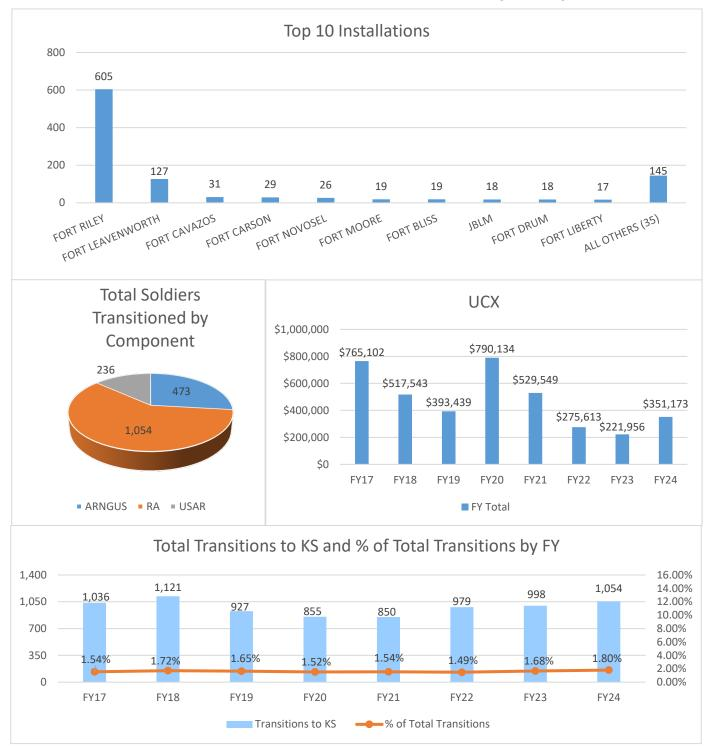
FY24	Kansas

Total Army Records	58,503	
Total Soldiers Entered in KS	104	
Total from KS staying in KS	49	Loss of 55 Kansans
Total Soldiers Transitioned to KS	1,054	Gain of 1,005 non-Kansans

	,				
Entered in KS (104)	Transitioned from a base in KS Fort Riley 11(8/3) Fort Leavenworth 4(2/2)	15	Staying in KS Going to another state	10	5
	Transitioned from a base NOT in KS	89	Going to KS Going to another state	39	50
Did not enter in KS (58,399)	Transitioned from a base in KS	2,642	Staying in KS Going to another state	722	1,920
	Transitioned from a base NOT in KS	55,757	Going to KS Going to another state	283	55,474
			Total to Kansas Total to another state	1,054	57,449

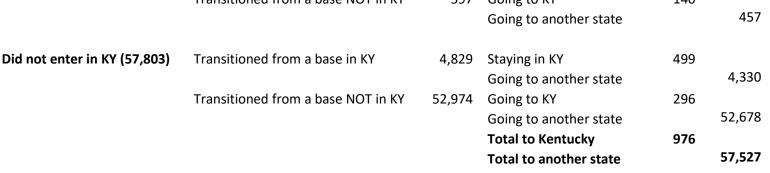


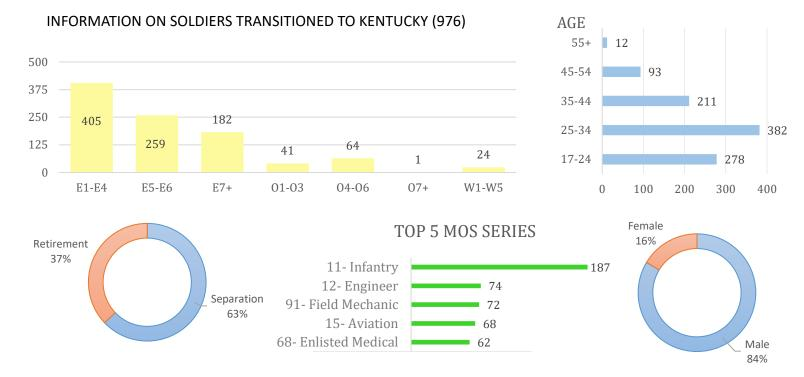
Information on Soldiers Transitioned to Kansas (1,054)



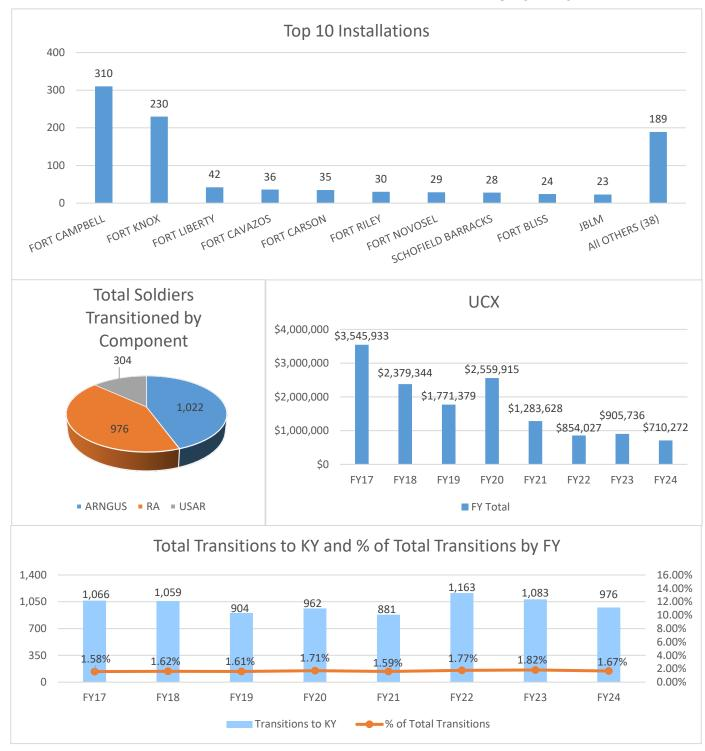
Kentucky

FY24 Kentucky Total Army Records 58,503 Total Soldiers Entered in KY 700 Total from KY staying in KY 181 Loss of 519 Kentuckians Total Soldiers Transitioning to KY 976 Gain of 795 non-Kentuckians Entered in KY (700) Transitioned from a base in KY 103 Staying in KY 41 62 Fort Campbell 73(27/46) Going to another state Fort Knox 30(18/12) Transitioned from a base NOT in KY 597 Going to KY 140 Going to another state





Information on Soldiers Transitioned to Kentucky (976)

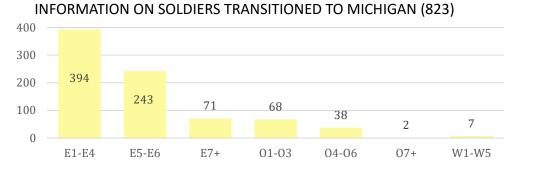


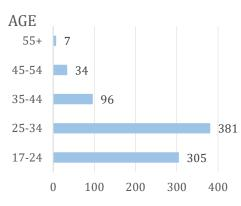
Michigan

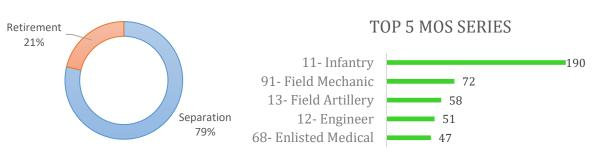
FY24 Michigan

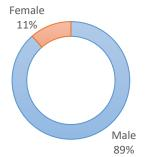
Total Army Records	58,503	
Total Soldiers Entered in MI	1,090	
Total from MI staying in MI	555	Loss of 535 Michiganians
Total Soldiers Transitioned to MI	823	Gain of 268 non-Michiganians

Entered in MI (1,090)	Transitioned from a base in MI N/A	0	Staying in MI Going to another state	0	0
	Transitioned from a base NOT in MI	1,090	Going to MI Going to another state	555	535
Did not enter in MI (57,413)	Transitioned from a base in MI	0	Staying in MI Going to another state	0	0
	Transitioned from a base NOT in MI	57,413	Going to MI Going to another state	268	57,145
			Total to Michigan Total to another state	823	57,680



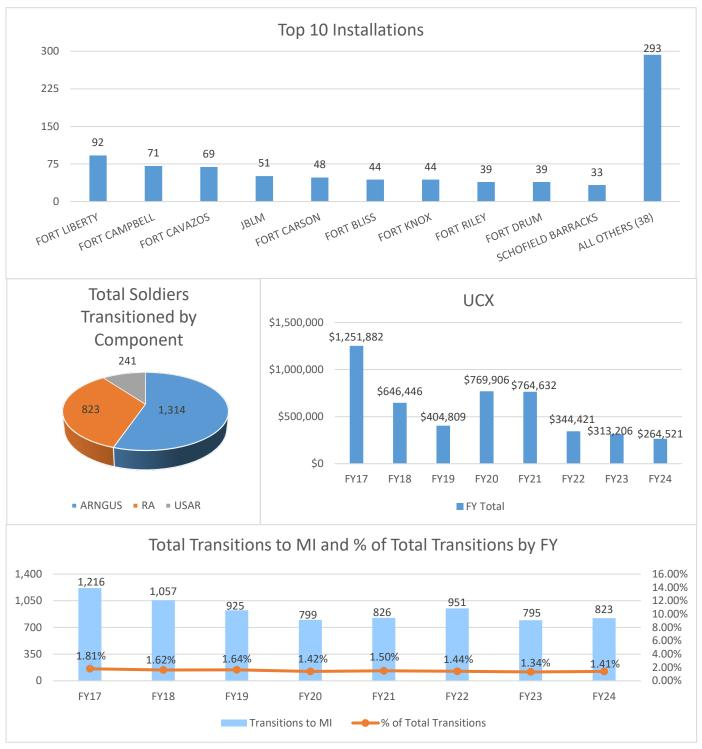






15

Information on Soldiers Transitioned to Michigan (823)



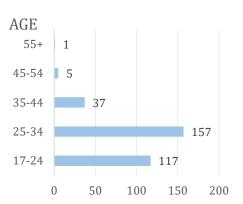
Minnesota

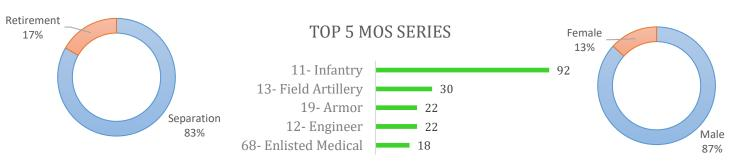
FY24 Minnesota

Total Army Records	58,503	
Total Soldiers Entered in MN	374	
Total from MN staying in MN	184	Loss of 190 Minnesotans
Total Soldiers Transitioned to MN	317	Gain of 133 non-Minnesotans

Entered in MN (374)	Transitioned from a base in MN N/A	0	Staying in MN Going to another state	0	0
	Transitioned from a base NOT in MN	374	Going to MN Going to another state	184	190
Did not enter in MN (58,129)	Transitioned from a base in MN	0	Staying in MN Going to another state	0	0
	Transitioned from a base NOT in MN	58,129	Going to MN Going to another state	133	57,996
			Total to Minnesota Total to another state	317	58,186

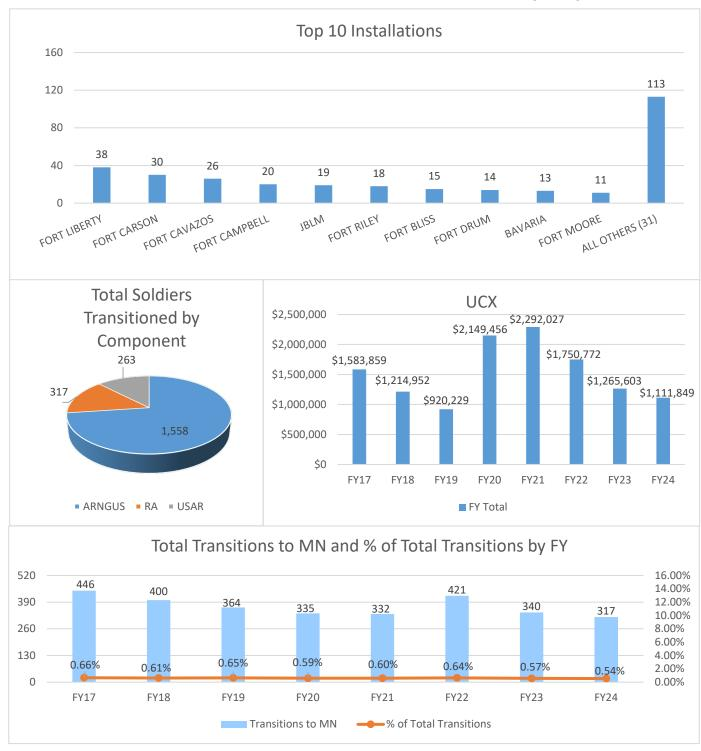






17

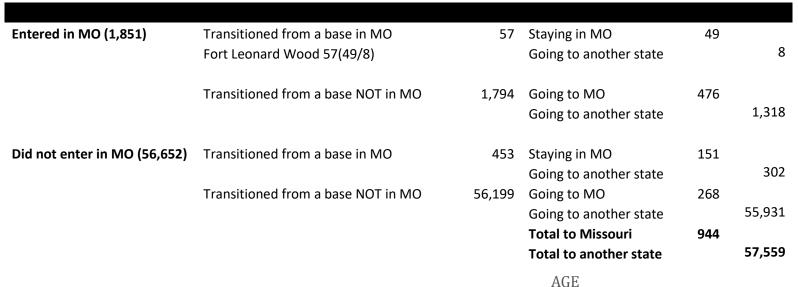
Information on Soldiers Transitioned to Minnesota (317)

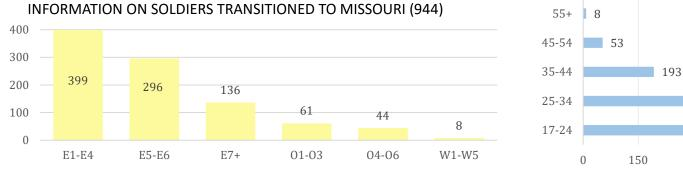


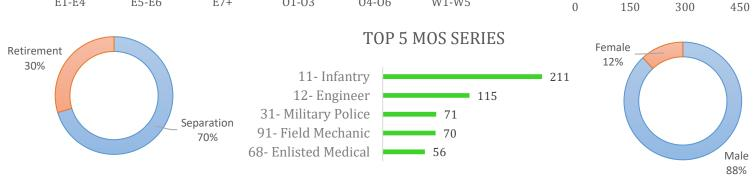
Missouri

FV24	Misson	ıri

Total Army Records	58,503	
Total Soldiers Entered in MO	1,851	
Total from MO staying in MO	525	Loss of 1,326 Missourians
Total Soldiers Transitioned to MO	944	Gain of 419 non-Missourians





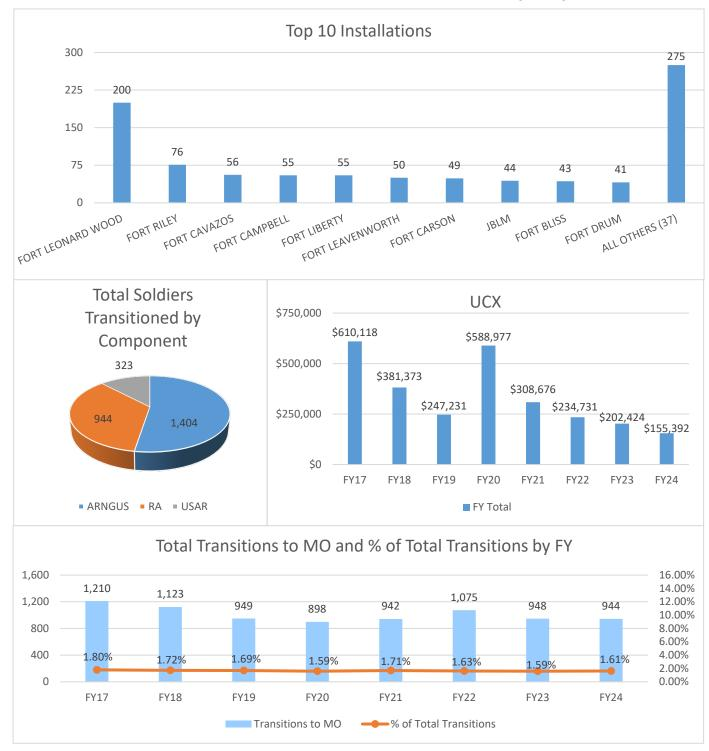


19

365

325

Information on Soldiers Transitioned to Missouri (944)

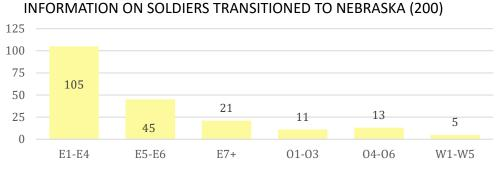


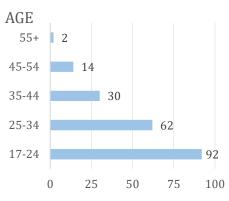
Nebraska


FY74	Nebrask:	a

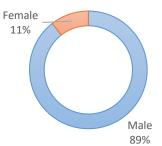
Total Army Records	58,503	
Total Soldiers Entered in NE	249	
Total from NE staying in NE	113	Loss of 136 Nebraskans
Total Soldiers Transitioned to NE	200	Gain of 87 non-Nebraskans

Entered in NE (249)	Transitioned from a base in NE N/A	0	Staying in NE Going to another state	0	0
	Transitioned from a base NOT in NE	249	Going to NE Going to another state	113	136
Did not enter in NE (58,254)	Transitioned from a base in NE	0	Staying in NE Going to another state	0	0
	Transitioned from a base NOT in NE	58,254	Going to NE Going to another state	87	58,167
			Total to Nebraska Total to another state	200	58,303
			ACE		



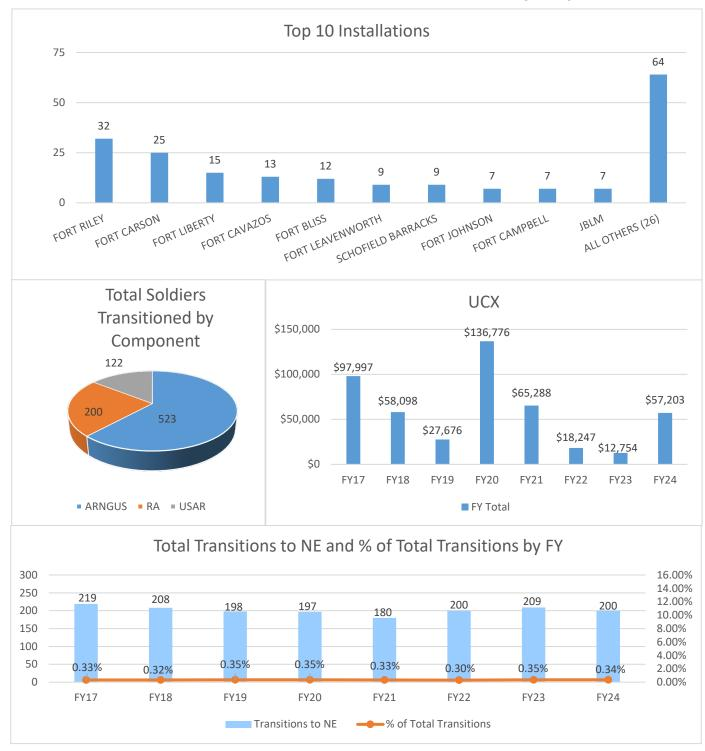






21

Information on Soldiers Transitioned to Nebraska (200)



Ohio

Total Soldiers Transitioned to OH

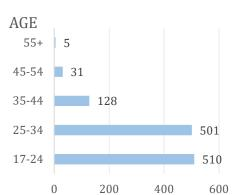
FY24 Ohio	
Total Army Records	58,503
Total Soldiers Entered in OH	1,673
Total from OH staying in OH	865

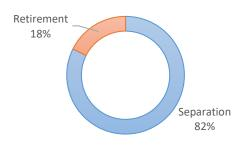
Loss of 808 Ohioans Gain of 310 non-Ohioans

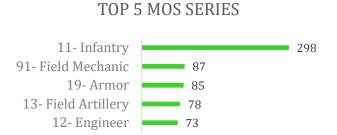
Entered in OH (1,673)	Transitioned from a base in OH	0	Staying in OH	0	
	N/A		Going to another state		0
	Transitioned from a base NOT in OH	1,673	Going to OH	865	
			Going to another state		808
Did not enter in OH (56,830)	Transitioned from a base in OH	0	Staying in OH	0	
			Going to another state		0
	Transitioned from a base NOT in OH	56,830	Going to OH	310	
			Going to another state		56,520
			Total to Ohio	1,175	
			Total to another state		57,328
			AGE		

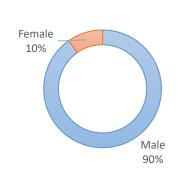
1,175





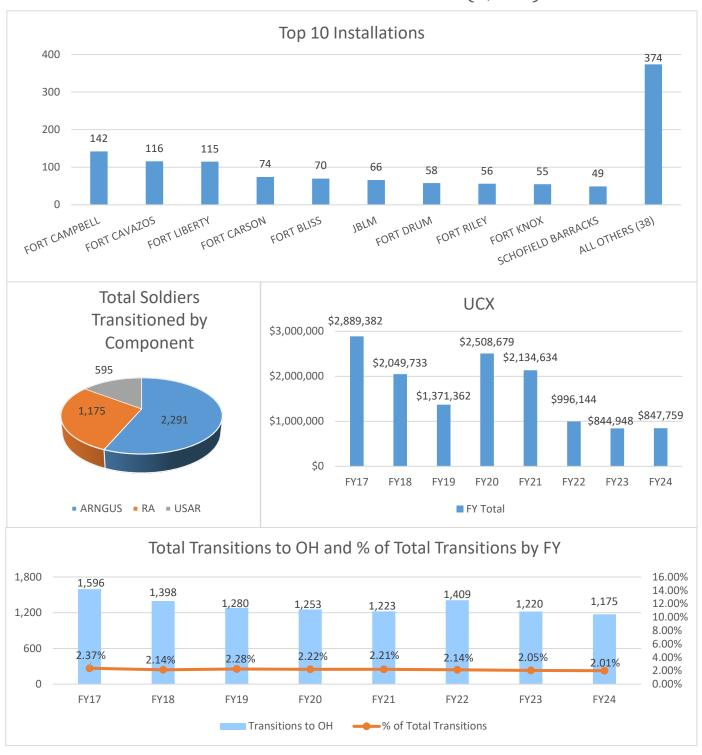






23

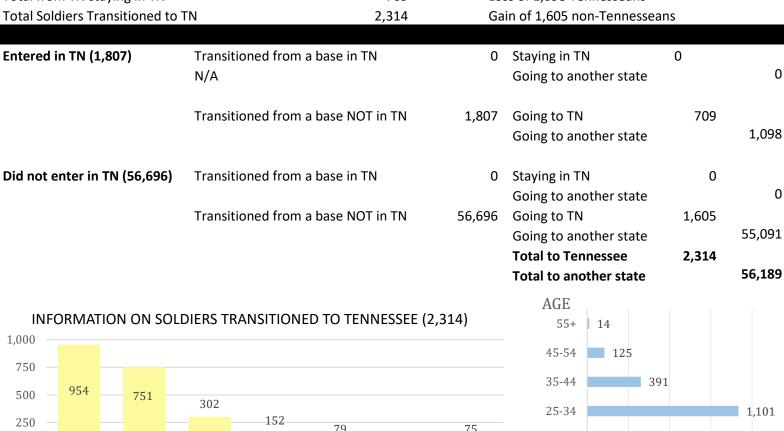
Information on Soldiers Transitioned to Ohio (1,175)

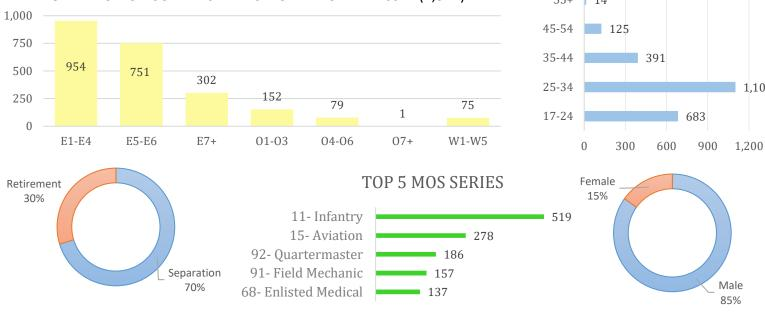


Tennessee

FY24 Tennessee

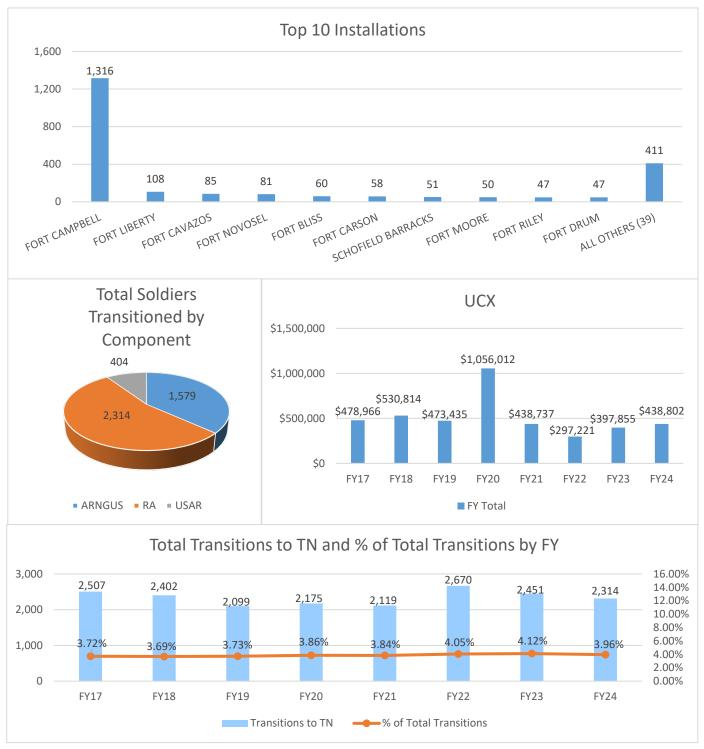
Total Army Records	58,503	
Total Soldiers Entered in TN	1,807	
Total from TN staying in TN	709	Loss of 1,098 Tennesseans
Total Soldiers Transitioned to TN	2.314	Gain of 1.605 non-Tennesseans





2.5

Information on Soldiers Transitioned to Tennessee (2,314)

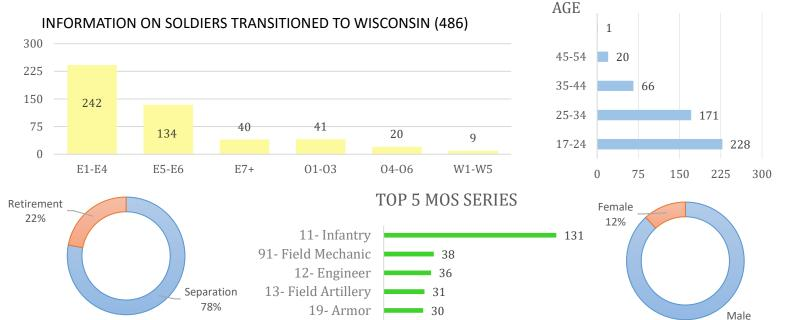


Wisconsin

FY24 Wisconsin

Total Army Records	58,503	
Total Soldiers Entered in WI	745	
Total from WI staying in WI	326	Loss of 419 Wisconsins
Total Soldiers Transitioned to WI	486	Gain of 160 non-Wisconsins

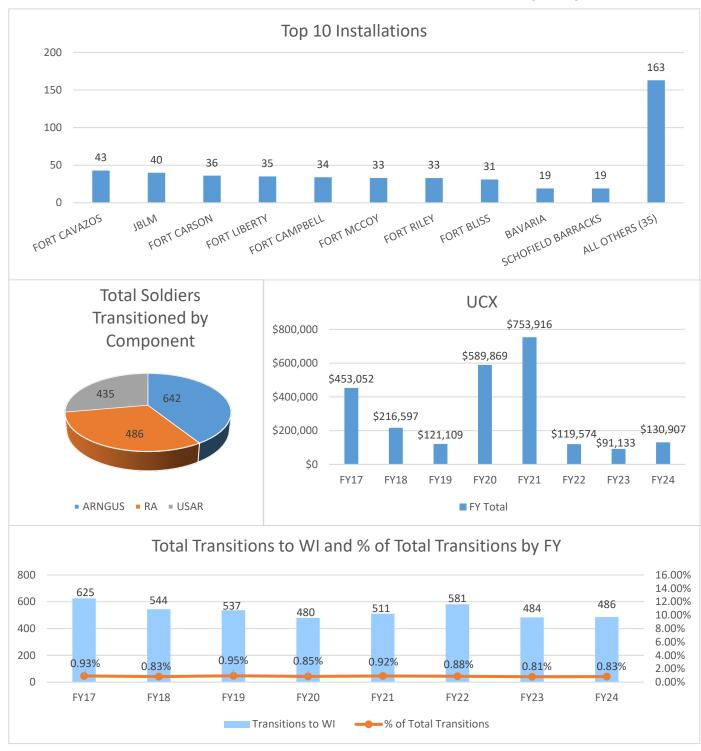
Fortaged in NAU (745)	Top weiting and frame a base in 140	10	Charling in MII	10	
Entered in WI (745)	Transitioned from a base in WI	10	Staying in WI	10	_
	Fort McCoy 10(10/0)		Going to another state		0
	Transitioned from a base NOT in WI	735	Going to WI	316	
			Going to another state		419
Did not enter in WI (57,758)	Transitioned from a base in WI	105	Staying in WI	23	
			Going to another state		82
	Transitioned from a base NOT in WI	57,653	Going to WI	137	
			Going to another state		57,516
			Total to Wisconsin	486	
			Total to another state		58,017
			4.00		



2.7

88%

Information on Soldiers Transitioned to Wisconsin (486)



COMPANY/CONTACT INFORMATION

Contact/Company Information

Joseph Prestigiacomo Senior Analyst Tanya Wright Junior Analyst

U.S. Army Soldier for Life 251 18th Street South, Arlington, VA 22202 Tel (703) 545-2637

Email: usarmysoldierforlife@army.mil

https://soldierforlife.army.mil/Transitioned-Soldier-Analytics



