SFL TRANSITION OVERVIEW PACKET-NATIONAL

FY24

Transitioned Soldier Overview



Contents

Introduction	3
Western Region	
Alaska	4
Information on Soldiers Transitioned to Alaska (500)	
Arizona	
Information on Soldiers Transitioned to Arizona (1,200)	7
California	8
Information on Soldiers Transitioned to California (3,323)	9
Colorado	10
Information on Soldiers Transitioned to Colorado (2,314)	11
Hawaii	12
Information on Soldiers Transitioned to Hawaii (666)	13
Idaho	14
Information on Soldiers Transitioned to Idaho (272)	15
Montana	16
Information on Soldiers Transitioned to Montana (138)	17
New Mexico	18
Information on Soldiers Transitioned to New Mexico (329)	19
Nevada	20
Information on Soldiers Transitioned to Nevada (450)	21
Oregon	22
Information on Soldiers Transitioned to Oregon (357)	23
Utah	24
Information on Soldiers Transitioned to Utah (334)	
Washington	26
Information on Soldiers Transitioned to Washington (2,221)	27

Midwestern Region	4
Illinois	3
Information on Soldiers Transitioned to Illinois (1,066)	4
Indiana	5
Information on Soldiers Transitioned to Indiana (739)	6
Iowa	7
Information on Soldiers Transitioned to Iowa (268)	8
Kansas	9
Information on Soldiers Transitioned to Kansas (1,054)	10
Kentucky	11
Information on Soldiers Transitioned to Kentucky (976)	12
Michigan	13
Information on Soldiers Transitioned to Michigan (823)	14
Minnesota	15
Information on Soldiers Transitioned to Minnesota (317)	16
Missouri	17
Information on Soldiers Transitioned to Missouri (944)	18
Nebraska	19
Information on Soldiers Transitioned to Nebraska (200)	20
Ohio	21
Information on Soldiers Transitioned to Ohio (1,175)	22
Tennessee	23
Information on Soldiers Transitioned to Tennessee (2,314)	24
Wisconsin	25
Information on Soldiers Transitioned to Wisconsin (486)	26
Southern Region	27
Alabama	29
Information on Soldiers Transitioned to Alabama (1,464)	30

Arkansas	31
Information on Soldiers Transitioned to Arkansas (332)	32
Florida	33
Information on Soldiers Transitioned to Florida (3,844)	34
Georgia	35
Information on Soldiers Transitioned to Georgia (3,954)	36
Louisiana	37
Information on Soldiers Transitioned to Louisiana (631)	38
Mississippi	39
Information on Soldiers Transitioned to Mississippi (348)	40
North Carolina	41
Information on Soldiers Transitioned to North Carolina (4,326)	42
Oklahoma	43
Information on Soldiers Transitioned to Oklahoma (832)	44
South Carolina	45
Information on Soldiers Transitioned to South Carolina (1,252)	46
Texas	47
Information on Soldiers Transitioned to Texas (9,397)	48
Connecticut	49
Information on Soldiers Transitioned to Connecticut (246)	50
Delaware	51
Information on Soldiers Transitioned to Delaware (119)	52
Maine	53
Information on Soldiers Transitioned to Maine (152)	54
Maryland	55
Information on Soldiers Transitioned to Maryland (1,361)	56
Massachusetts	57
Information on Soldiers Transitioned to Massachusetts (472)	58

New Hampshire	59
Information on Soldiers Transitioned to New Hampshire (168)	60
New Jersey	61
Information on Soldiers Transitioned to New Jersey (598)	62
New York	63
Information on Soldiers Transitioned to New York (1,806)	64
Pennsylvania	65
Information on Soldiers Transitioned to Pennsylvania (1,129)	66
Virginia	67
Information on Soldiers Transitioned to Virginia (2,502)	68
West Virginia	69
Information on Soldiers Transitioned to West Virginia (192)	70
Contact/ Company Information	71

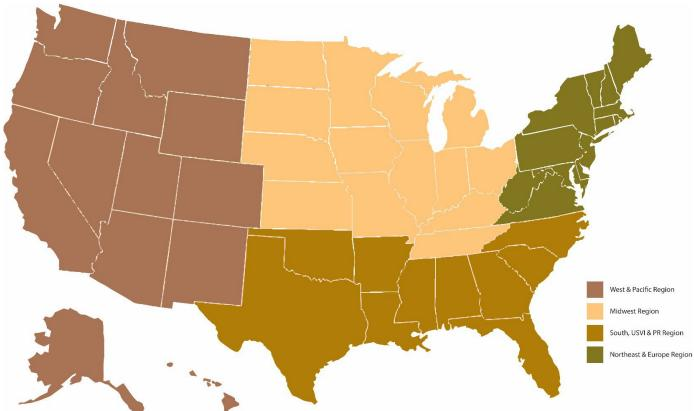
Introduction

SOLDIER FOR LIFE

Every year, roughly 62,000 Soldiers transition out of the Army*. To better serve this population, the Soldier for Life Analytics and Research team conducts a thorough investigation on the demographics of those that transitioned back into the civilian population, state by state. While we cannot know with exact certainty the number of Soldiers in our sampling that relocated to, or remained in, these areas, this is currently the best tool we have to speculate about the population and location for post service residency. In addition to assessing where Soldiers planned on residing after service, we simultaneously evaluated where they entered from. Each state overview is broken down by how many Soldiers entered service from that state, how many stated an intent to return/stay in that state, and how many non-state natives planned on making that state their home. The data are further

broken down by those individuals who transitioned from an installation within the state and those who transitioned from another state. Demographics are also provided on the bottom of each page for all Soldiers who planned on going to or staying in the state. All data presented in the following analysis is derived strictly from transitioned Soldiers' DD-214s, which is populated from the Army's TRANSPROC system. Data pulled spans the 2024 fiscal year (FY24).

It is important to note that if there are less than 100 soldiers that transitioned to a state this review will not include that state.



*Transition data does not account for National Guard or Reservists and only includes Soldiers within the Army's Active component that had an Honorable or Honorable general character of service.

Western Region

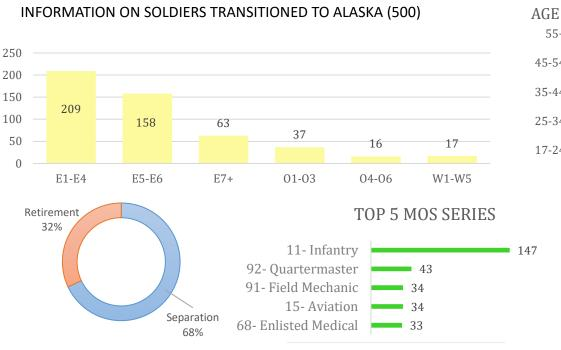
West Director LTC Raymond Willson West Deputy Director SFC Olajide Gamu

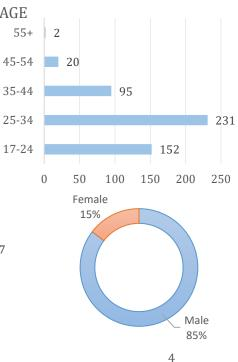


PAGE INTENTIONALLY LEFT BLANK

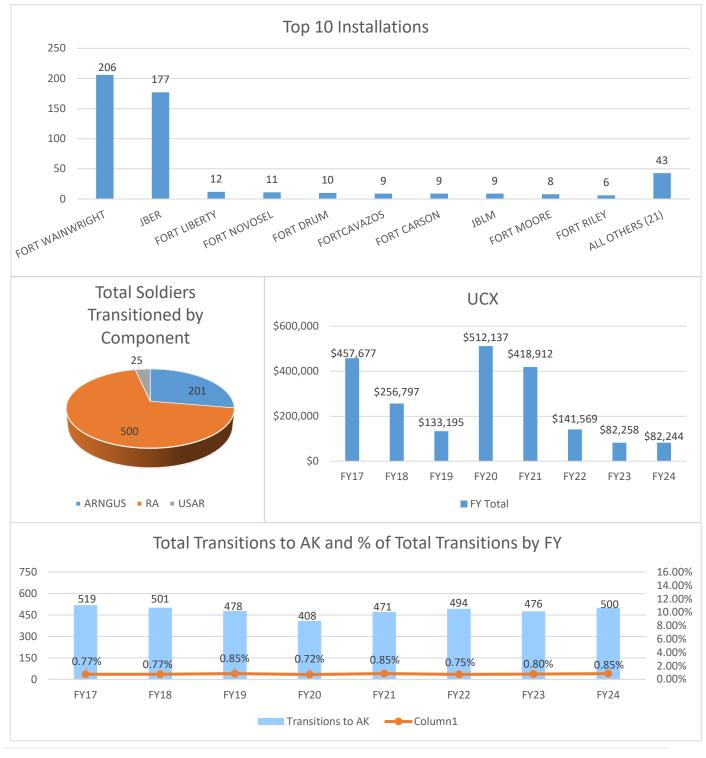
Alaska

FY24 Alaska					
Total Army Records	58,503				
Total Soldiers Entered in AK	127				
Total from AK staying in AK	60		Loss of 67 Alaskans		
Total Soldiers Transitioned to	AK 500		Gain of 440 non-Alaskans		
Entered in AK (127)	Transitioned from a base in AK	23	Staying in AK	20	
	Fort Wainwright 9(8/1)		Going to another state		3
	JB ELMENDORF-RICHARDSON 14(12/2)				
	Transitioned from a base NOT in AK	104	Going to AK	40	
			Going to another state		64
Did not enter in AK (58,376)	Transitioned from a base in AK	1,624	Staying in AK	363	
			Going to another state		1,261
	Transitioned from a base NOT in AK	56,752	Going to AK	77	
			Going to another state		56,675
			Total to Alaska	500	
			Total to another state		58,003





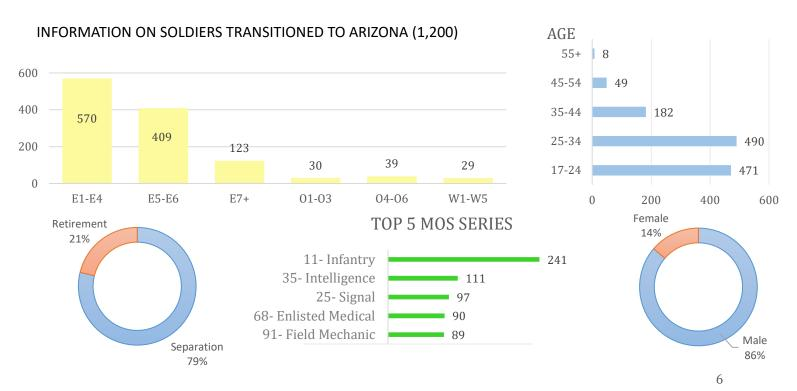
Information on Soldiers Transitioned to Alaska (500)



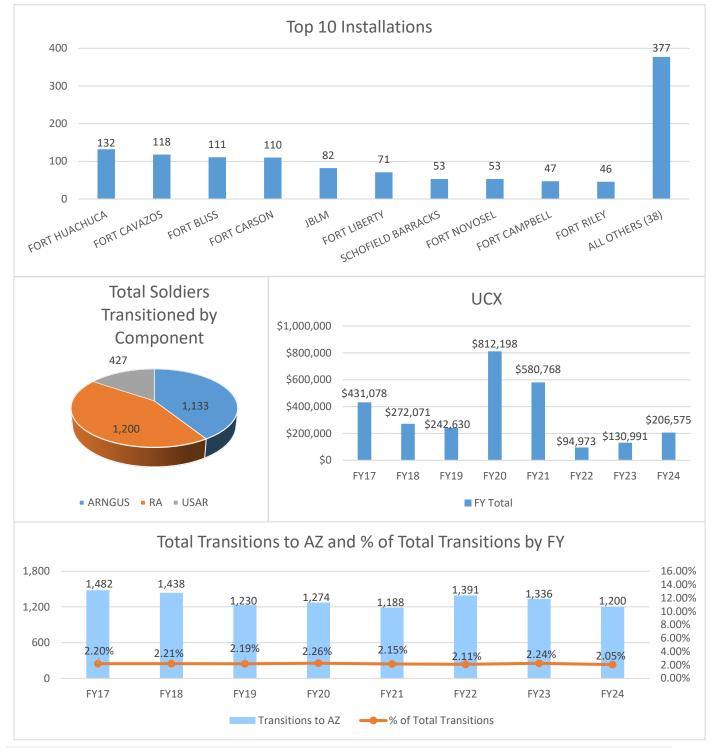
The above table and charts contain data extracted from the annual TRANSPROC report and is filtered to show Active Component Soldiers receiving either an Honorable or an Other than Honorable General Discharge. Some of the data in the above charts contain blank fields and may not reflect the Total number of Soldiers Transitioned to the state.

Arizona

FY24 Arizona					
Total Army Records	58,50	03			
Total Soldiers Entered in AZ	1,35	56			
Total from AZ staying in AZ	72	21	Loss of 635 Arizonans		
Total Soldiers Transitioned to	AZ 1,20	00	Gain of 479 non-Arizona	ans	
Entered in AZ (1,356)	Transitioned from a base in AZ	25	Staying in AZ	22	
	Fort Huachuca 25(22/3)		Going to another state		3
	Transitioned from a base NOT in AZ	1,331	Going to AZ	699	
			Going to another state		632
Did not enter in AZ (57,147)	Transitioned from a base in AZ	223	Staying in AZ	110	
			Going to another state		113
	Transitioned from a base NOT in AZ	56,924	Going to AZ	369	
			Going to another state		56,555
			Total to Arizona	1,200	
			Total to another state		57,303





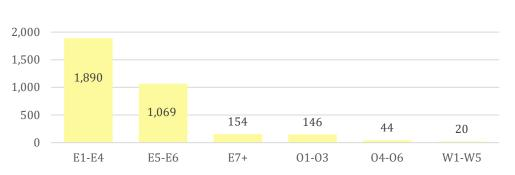


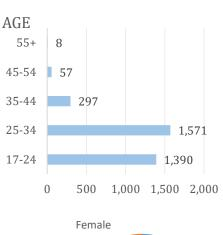
The above table and charts contain data extracted from the annual TRANSPROC report and is filtered to show Active Component Soldiers receiving either an Honorable or an Other than Honorable General Discharge. Some of the data in the above charts contain blank fields and may not reflect the Total number of Soldiers Transitioned to the state.

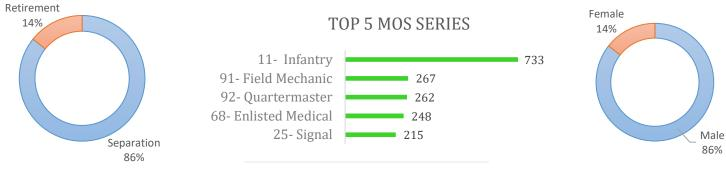
California

FY24 California					
Total Army Records	58,503				
Total Soldiers Entered in CA	5,634				
Total from CA staying in CA	2,803		Loss of 2,831 Californians		
Total Soldiers Transitioned to	CA 3,323		Gain of 520 non-Californians	i	
Entered in CA (5,634)	Transitioned from a base in CA	199	Staying in CA	173	
	Fort Irwin 178(154/24)		Going to another state		26
	Presidio of Monterey 21(19/2)				
	Transitioned from a base NOT in CA	5,435	Going to CA	2,630	
			Going to another state		2,805
Did not enter in CA (52,869)	Transitioned from a base in CA	505	Staying in CA	80	
			Going to another state		425
	Transitioned from a base NOT in CA	52,364	Going to CA	440	
			Going to another state		51,924
			Total to California	3,323	
			Total to another state		55,180

INFORMATION ON SOLDIERS TRANSITIONED TO CALIFORNIA (3,323)

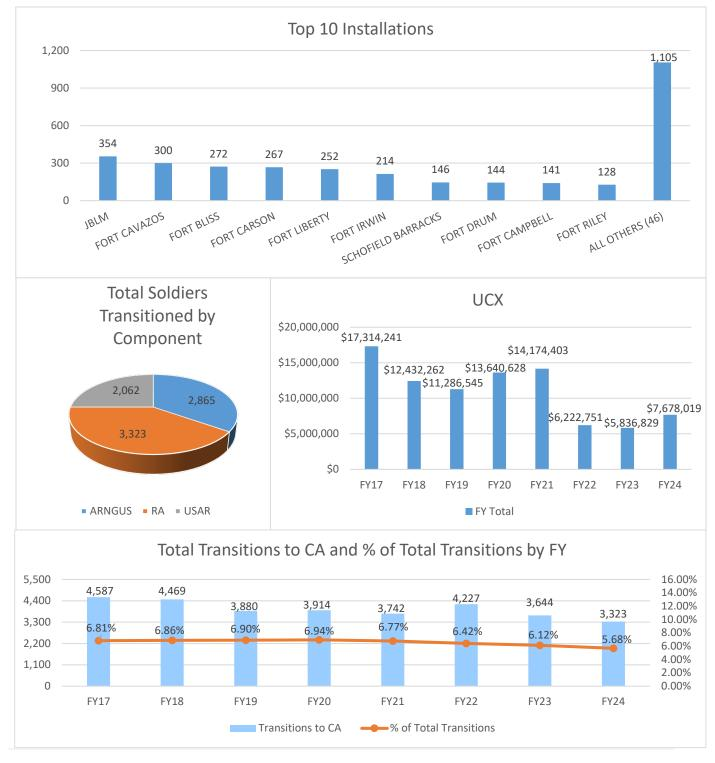






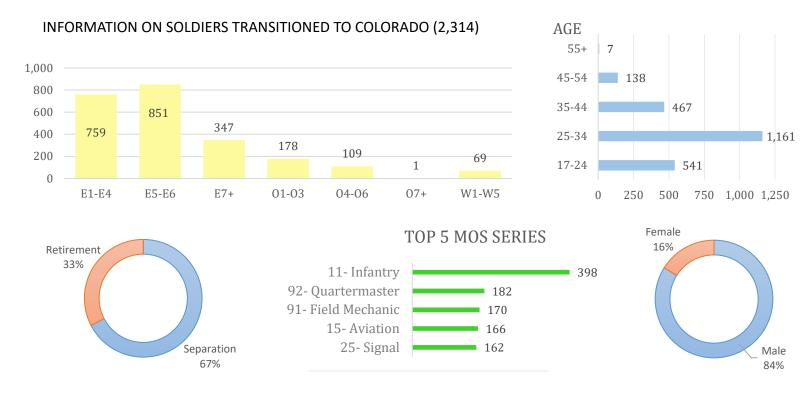
8

Information on Soldiers Transitioned to California (3,323)



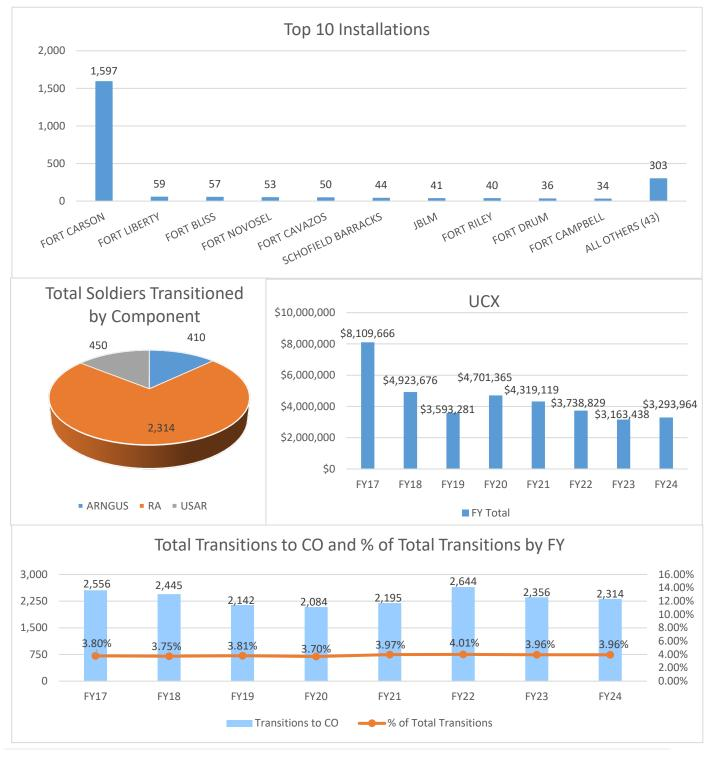
Colorado

FY24 Colorado					
Total Army Records	58,	,503			
Total Soldiers Entered in CO		951			
Total from CO staying in CO		473	Loss of 478 Coloradans		
Total Soldiers Transitioned to	CO 2,	.314	Gain of 1,841 non-Coloradans		
Entered in CO (951)	Transitioned from a base in CO	200	Staying in CO	172	
	Fort Carson 200(172/28)		Going to another state		28
	Transitioned from a base NOT in CO	751	Going to CO	301	
			Going to another state		450
Did not enter in CO (57,552)	Transitioned from a base in CO	4,030	Staying in CO	1,425	
			Going to another state		2,605
	Transitioned from a base NOT in CO	53,522	Going to CO	416	
			Going to another state		53,106
			Total to Colorado	2,314	
			Total to another state		56,189



10

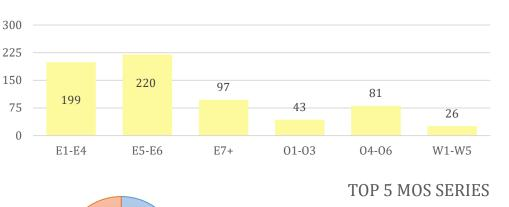
Information on Soldiers Transitioned to Colorado (2,314)

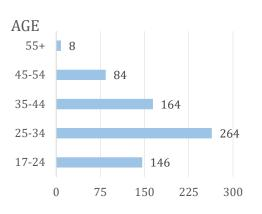


Hawaii

FY24 Hawaii					
Total Army Records	58,503				
Total Soldiers Entered in HI	482				
Total from HI staying in HI	162		Loss of 320 Hawaiians		
Total Soldiers Transitioned to	HI 666		Gain of 504 non-Hawaiians		
Entered in HI (482)	Transitioned from a base in HI	72	Staying in HI	49	
	Schofield Barracks 72(49/23)		Going to another state		23
	Transitioned from a base NOT in HI	410	Going to HI	113	
			Going to another state		297
Did not enter in HI (58,021)	Transitioned from a base in HI	2,136	Staying in HI	389	
			Going to another state		1,747
	Transitioned from a base NOT in HI	55,885	Going to HI	115	
			Going to another state		55,770
			Total to Hawaii	666	
			Total to another state		57,837







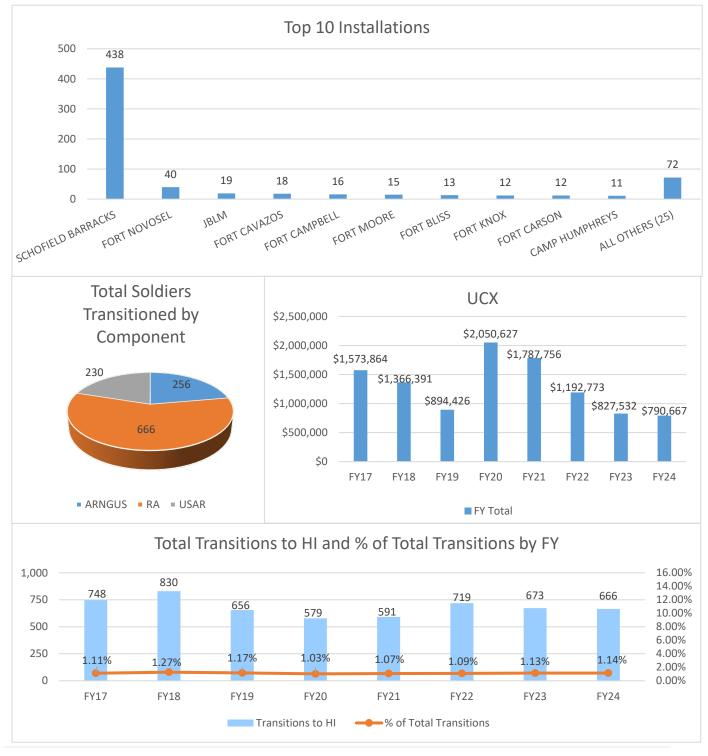


12

Male

75%

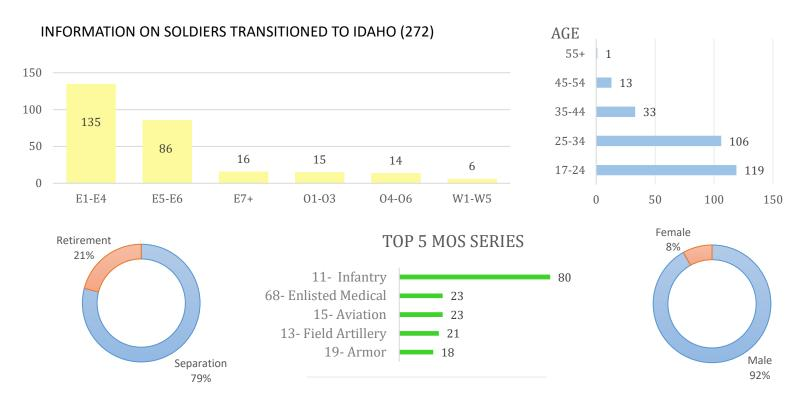




The above table and charts contain data extracted from the annual TRANSPROC report and is filtered to show Active Component Soldiers receiving either an Honorable or an Other than Honorable General Discharge. Some of the data in the above charts contain blank fields and may not reflect the Total number of Soldiers Transitioned to the state.

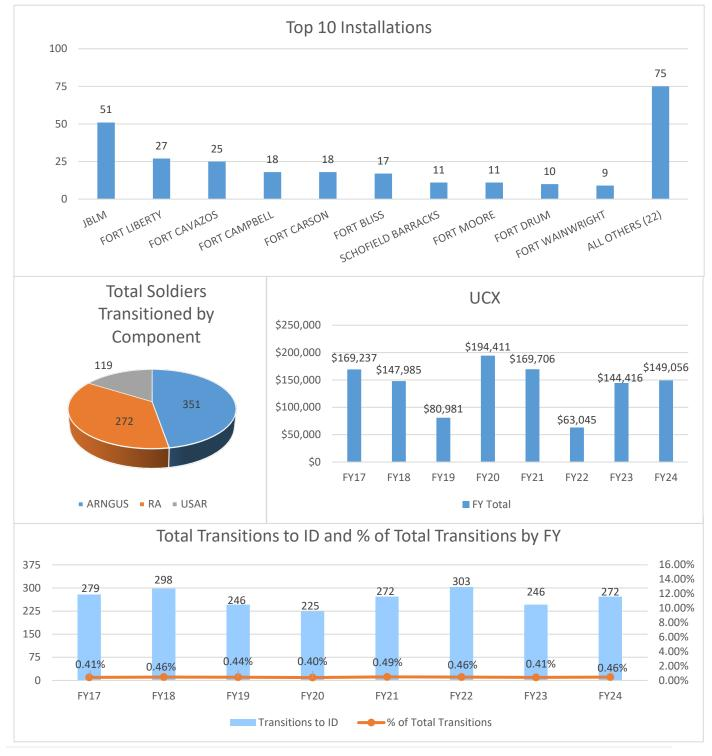
Idaho

FY24 Idaho					
Total Army Records	58	3,503			
Total Soldiers Entered in ID		254			
Total from ID staying in ID		124	Loss of 130 Idahoans		
Total Soldiers Transitioned to	ID	272	Gain of 148 non-Idahoans		
Entered in ID (254)	Transitioned from a base in ID	0	Staying in ID	0	
	N/A		Going to another state		0
	Transitioned from a base NOT in ID	254	Going to ID	124	
			Going to another state		130
Did not enter in ID (58,249)	Transitioned from a base in ID	0	Staying in ID	0	
			Going to another state		0
	Transitioned from a base NOT in ID	58,249	Going to ID	148	
			Going to another state		58,101
			Total to Idaho	272	
			Total to another state		58,231



The above table and charts contain data extracted from the annual TRANSPROC report and is filtered to show Active Component Soldiers receiving either an Honorable or an Other than Honorable General Discharge. Some of the data in the above charts contain blank fields and may not reflect the Total number of Soldiers Transitioned to the state.





The above table and charts contain data extracted from the annual TRANSPROC report and is filtered to show Active Component Soldiers receiving either an Honorable or an Other than Honorable General Discharge. Some of the data in the above charts contain blank fields and may not reflect the Total number of Soldiers Transitioned to the state.

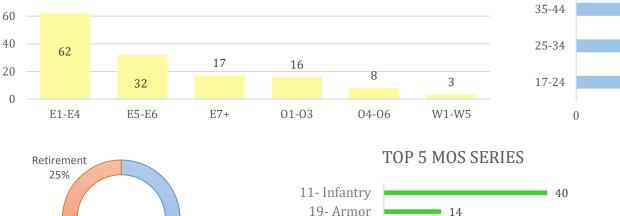
Montana

FY24 Montana					
Total Army Records	5	8,503			
Total Soldiers Entered in MT		217			
Total from MT staying in MT		73	Loss of 144 Montanans		
Total Soldiers Transitioned to I	MT	138	Gain of 65 non-Montanans		
Entered in MT (217)	Transitioned from a base in MT	0	Staying in MT	0	
	N/A		Going to another state		0
	Transitioned from a base NOT in MT	217	Going to MT	73	
			Going to another state		144
Did not enter in MT (58,286)	Transitioned from a base in MT	0	Staying in MT	0	
			Going to another state		0
	Transitioned from a base NOT in MT	58,286	Going to MT	65	
			Going to another state		58,221
			Total to Montana	138	
			Total to another state		58,365



Separation

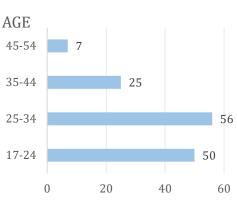
75%

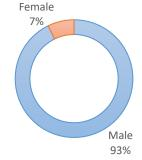


13- Field Artillery

25-Signal

15-Aviation





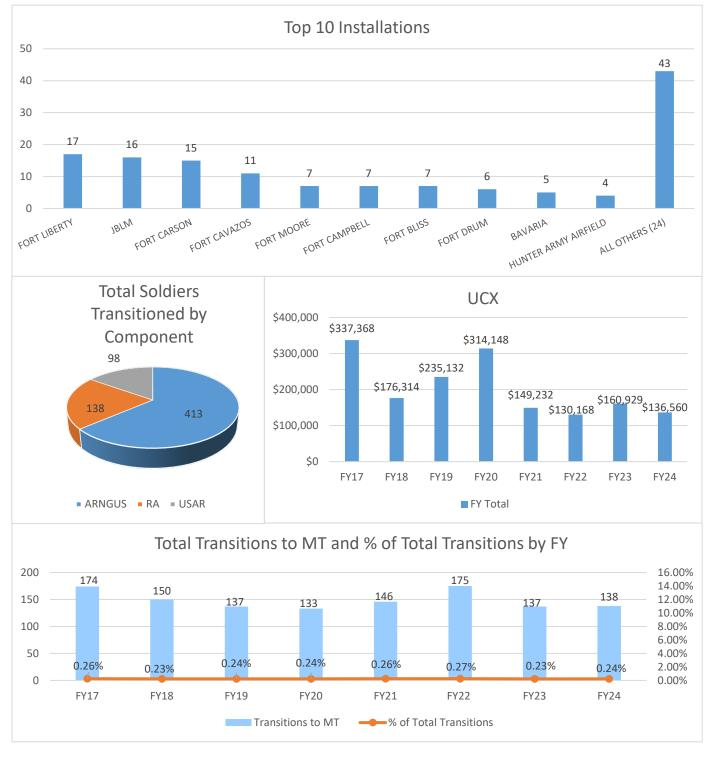
16

The above table and charts contain data extracted from the annual TRANSPROC report and is filtered to show Active Component Soldiers receiving either an Honorable or an Other than Honorable General Discharge. Some of the data in the above charts contain blank fields and may not reflect the Total number of Soldiers Transitioned to the state.

10

9

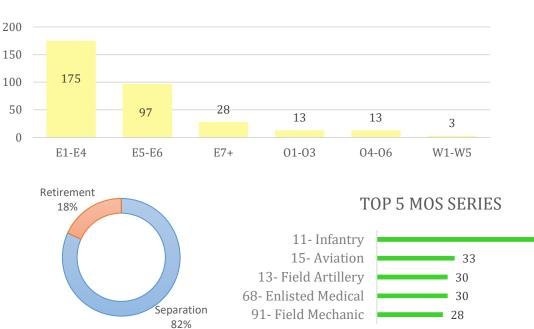


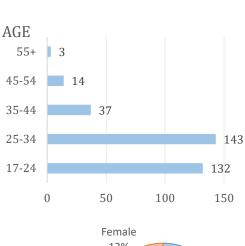


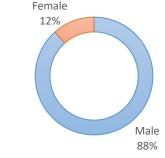
New Mexico

FY24 New Mexico					
Total Army Records	58	8,503			
Total Soldiers Entered in NM		299			
Total from NM staying in NM		147	Loss of 152 New Mexicans		
Total Soldiers Transitioned to I	NM	329	Gain of 182 non-New Mexicans		
Entered in NM (299)	Transitioned from a base in NM	0	Staying in NM	0	
	N/A		Going to another state		0
	Transitioned from a base NOT in NM	299	Going to NM	147	
			Going to another state		152
Did not enter in NM (58,204)	Transitioned from a base in NM	0	Staying in NM	0	
			Going to another state		0
	Transitioned from a base NOT in NM	58,204	Going to NM	182	
			Going to another state		58,022
			Total to New Mexico	329	
			Total to another state		58,174

INFORMATION ON SOLDIERS TRANSITIONED TO NEW MEXICO (329)

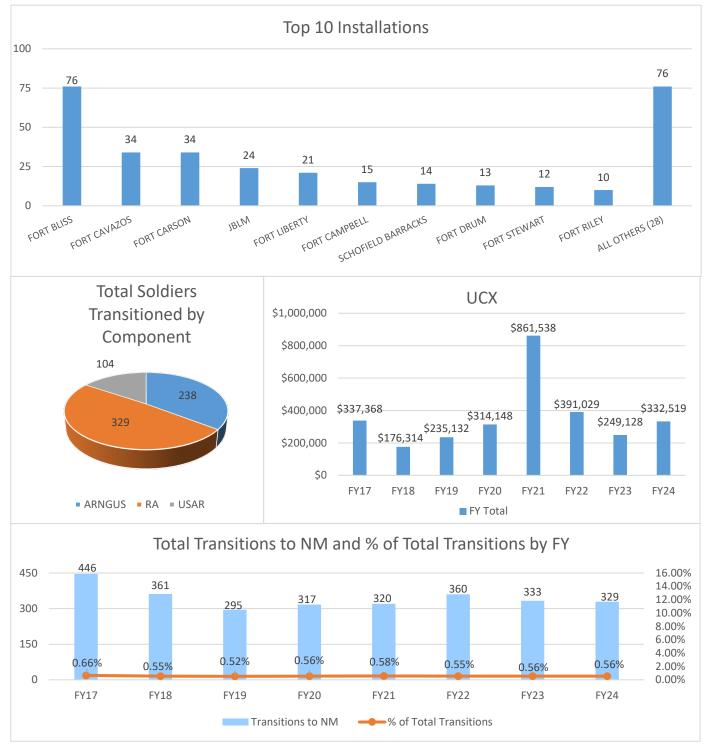






70

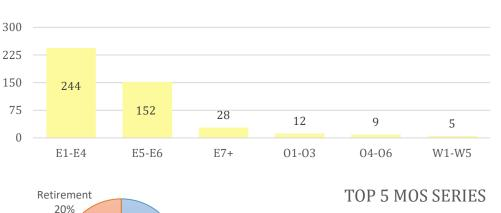


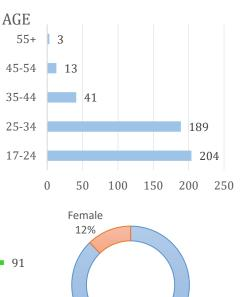


Nevada

FY24 Nevada					
Total Army Records	58,503				
Total Soldiers Entered in NV	318				
Total from NV staying in NV	182		Loss of 136 Nevadans		
Total Soldiers Transitioned to	NV 450		Gain of 268 non-Nevadans		
Entered in NV (318)	Transitioned from a base in NV	0	Staying in NV	0	
	N/A		Going to another state		0
	Transitioned from a base NOT in NV	318	Going to NV	182	
			Going to another state		136
Did not enter in NV (58,185)	Transitioned from a base in NV	0	Staying in NV	0	
			Going to another state		0
	Transitioned from a base NOT in NV	58,185	Going to NV	268	
			Going to another state		57,917
			Total to Nevada	450	
			Total to another state		58,053

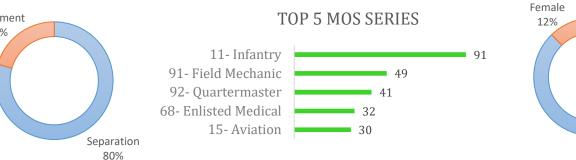




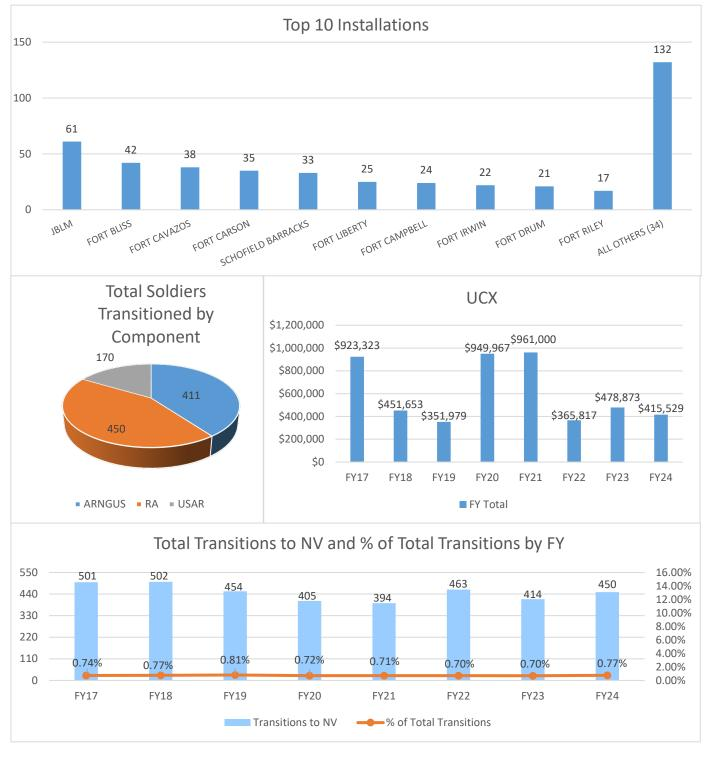


Male

88%







²¹

Oregon

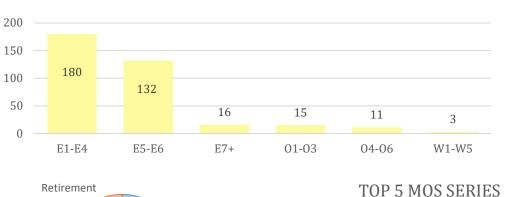
18%

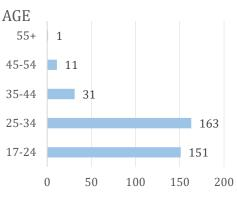
58,503				
621				
231		Loss of 390 Oregonians		
R 357		Gain of 126 non-Oregonians		
Transitioned from a base in OR	0	Staying in OR	0	
N/A		Going to another state		0
Transitioned from a base NOT in OR	621	Going to OR	231	
		Going to another state		390
Transitioned from a base in OR	0	Staying in OR	0	
		Going to another state		0
Transitioned from a base NOT in OR	57,882	Going to OR	126	
		Going to another state		57,756
		Total to Oregon	357	
		Total to another state		58,146
	621 231 357 Transitioned from a base in OR N/A Transitioned from a base NOT in OR Transitioned from a base in OR	621 231 357 Transitioned from a base in OR 0 N/A Transitioned from a base NOT in OR 621 Transitioned from a base in OR 0	621 231 357Loss of 390 Oregonians Gain of 126 non-OregoniansTransitioned from a base in OR N/A0Staying in OR Going to another stateTransitioned from a base NOT in OR621Going to OR Going to another stateTransitioned from a base in OR0Staying in OR Going to another stateTransitioned from a base in OR0Staying in OR Going to another stateTransitioned from a base in OR0Staying in OR Going to another stateTransitioned from a base NOT in OR57,882Going to OR Going to another stateTransitioned from a base NOT in OR57,882Going to OR Going to another state	621 231 231 SolutionLoss of 390 Oregonians

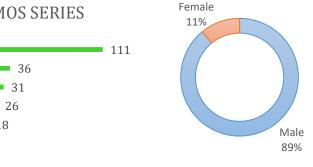
INFORMATION ON SOLDIERS TRANSITIONED TO OREGON (357)

Separation

82%







22

The above table and charts contain data extracted from the annual TRANSPROC report and is filtered to show Active Component Soldiers receiving either an Honorable or an Other than Honorable General Discharge. Some of the data in the above charts contain blank fields and may not reflect the Total number of Soldiers Transitioned to the state.

18

11- Infantry

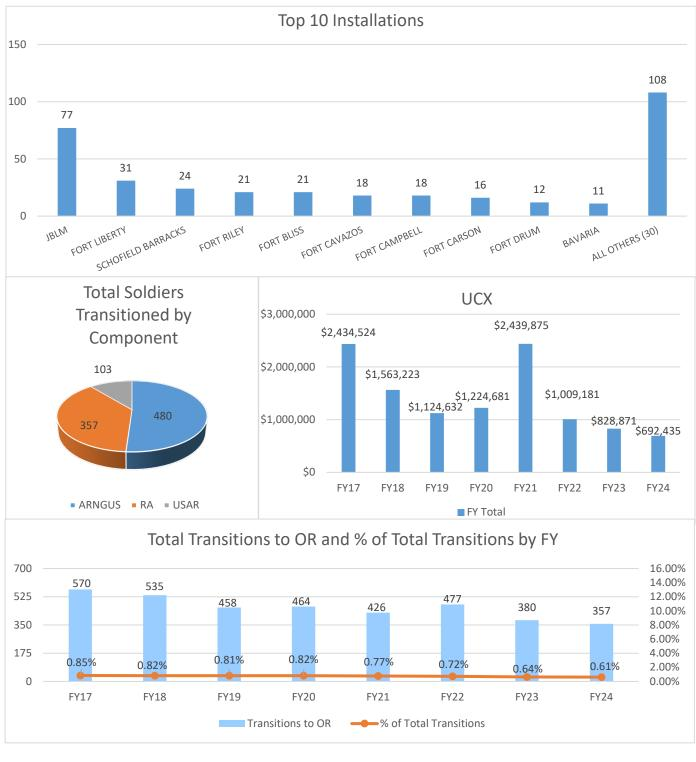
12- Engineers

15- Aviation

68- Enlisted Medical

91- Field Mechanic

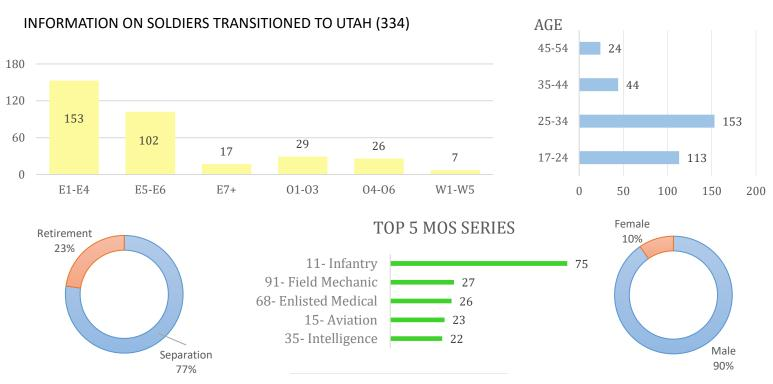
Information on Soldiers Transitioned to Oregon (357)



23

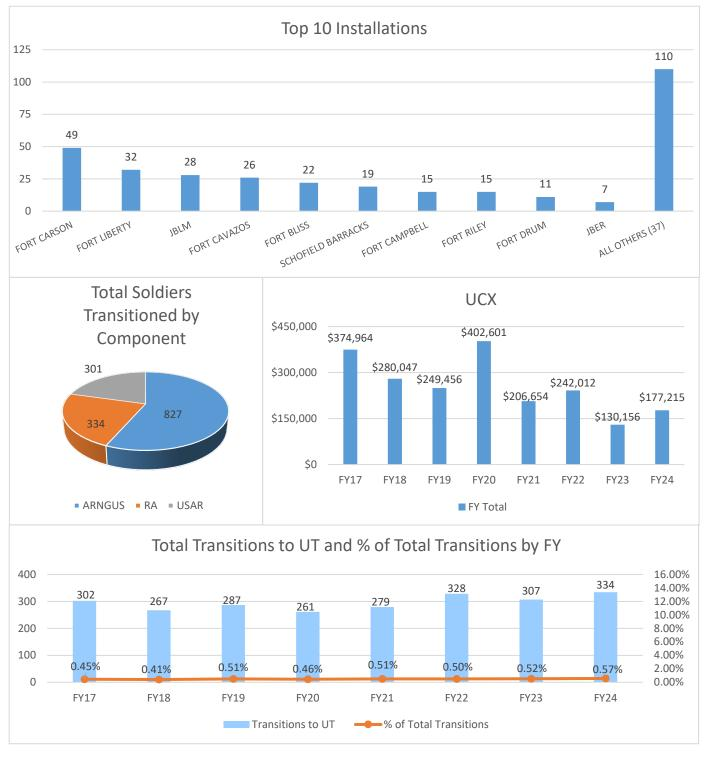
Utah

FY24 Utah					
Total Army Records	58,503				
Total Soldiers Entered in UT	528				
Total from UT staying in UT	209		Loss of 319 Utahans		
Total Soldiers Transitioned to	UT 334		Gain of 125 non-Utahans		
Entered in UT (528)	Transitioned from a base in UT	0	Staying In UT	0	
	N/A		Going to another state		0
	Transitioned from a base NOT in UT	528	Going to UT	209	
			Going to another state		319
Did not enter in UT (57,975)	Transitioned from a base in UT	0	Staying in UT	0	
			Going to another state		0
	Transitioned from a base NOT in UT	57,975	Going to UT	125	
			Going to another state		57 <i>,</i> 850
			Total to Utah	334	
			Total to another state		58,169



The above table and charts contain data extracted from the annual TRANSPROC report and is filtered to show Active Component Soldiers receiving either an Honorable or an Other than Honorable General Discharge. Some of the data in the above charts contain blank fields and may not reflect the Total number of Soldiers Transitioned to the state.

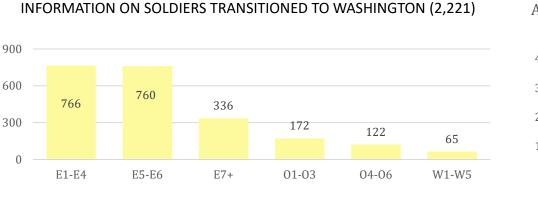
Information on Soldiers Transitioned to Utah (334)

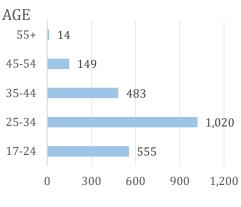


25

Washington

FY24 Washington					
Total Army Records	58,503				
Total Soldiers Entered in WA	1,136				
Total from WA staying in WA	549		Loss of 587 Washingtonians	5	
Total Soldiers Transitioned to V	WA 2,221		Gain of 1,672 non-Washing	tonians	
Entered in WA (1,136)	Transitioned from a base in WA	232	Staying in WA	189	
	JB Lewis-McChord 232(189/43)		Going to another state		43
	Transitioned from a base NOT in WA	904	Going to WA	360	
			Going to another state		544
Did not enter in WA (57,367)	Transitioned from a base in WA	3,635	Staying in WA	1,238	
		3,035	Going to another state	1,250	2,397
	Transitioned from a base NOT in WA	53,732	Going to WA	434	
			Going to another state		53,298
			Total to Washington	2,221	
			Total to another state		56,282

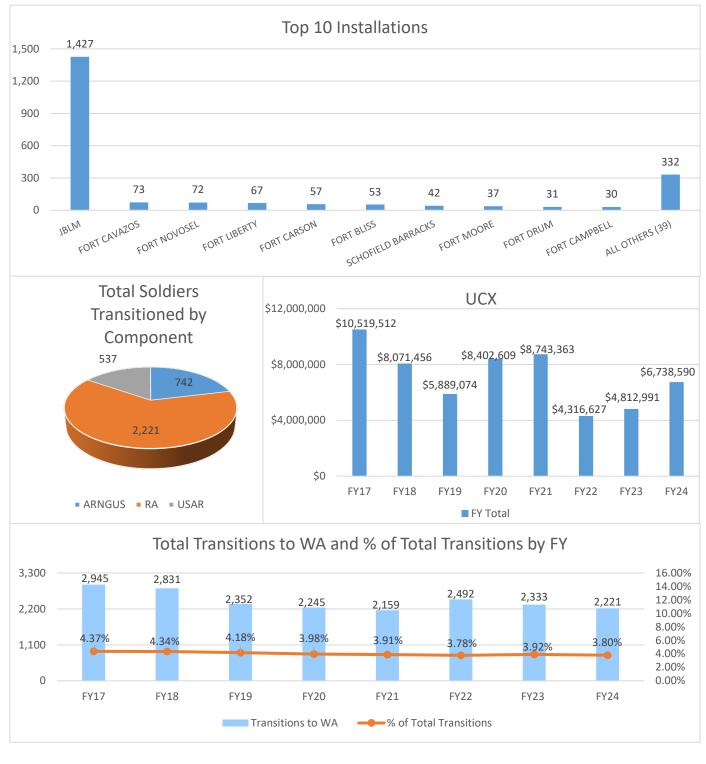






26

Information on Soldiers Transitioned to Washington (2,221)



27

FY23 MIDWEST

Midwestern Region

Midwest Director: LTC Joshua Ginn

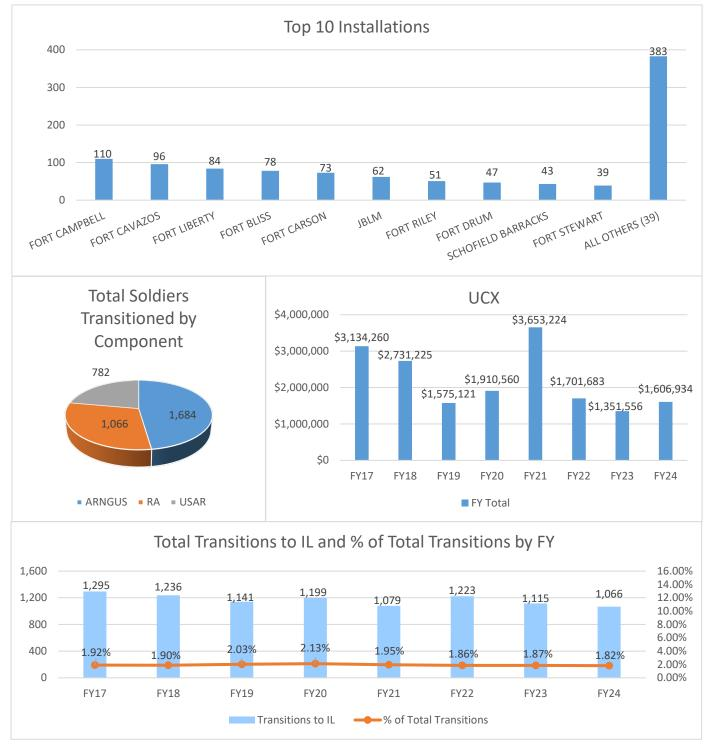
Midwest Deputy Director



Illinois

FY24 Illinoi Total Army Total Soldie Total from Total Soldie Entered in	Records ers Enter IL staying ers Trans	ed in IL g in IL itioned to I		oned from		8,503 1,158 504 1,066	0	Loss of 654 Illinoisans Gain of 562 non-Illinoisans Staying in IL Going to another state	0	0
			Transitic	ned from	a base NOT	in IL	1,158	Going to IL Going to another state	504	654
Did not ent	ter in IL (57,345)			a base in IL a base NOT	in IL	0 57,345	Staying in IL Going to another state Going to IL Going to another state Total to Illinois Total to another state	0 562 1,066	0 56,783 57,437
600		N ON SOLI	DIERS TRA	NSITION	ED TO ILLIN	IOIS (1,0	966)	AGE 55+ 4 45-54 25 35-44 112		
200 —	589	307	60	65	36	1	8	25-34		472 453
0 — E Retiren 17%		E5-E6	E7+ Separation 83%	92- Q	04-06 11- Infantr eld Mechanic uartermaste 12- Enginee Field Artiller	y cs er er	W1-W MOS SE 99 80 72 72 72	ERIES Femal 13% 238	e	600 Male 87%

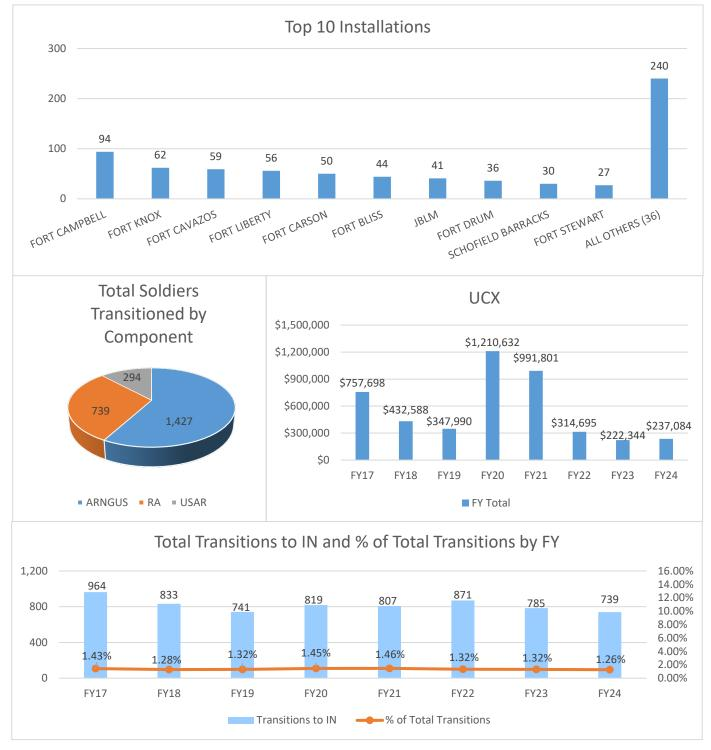




Indiana

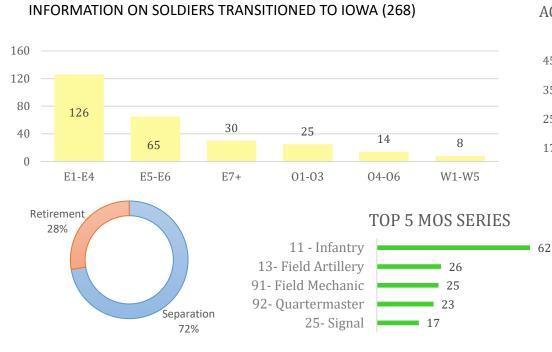
Total Sol Total fro	iana ny Records diers Entered in I m IL staying in IN diers Transitioned				58,503 734 371 739		Loss of 363 Indianans Gain of 368 non-Indiana	ns	
Entered	in IN (734)	Tra N/		ed from a base i	in IN	0	Staying in IN Going to another state	0	0
		Tra	ansition	ed from a base	NOT in IN	734	Going to IN Going to another state	371	363
Did not e	enter in IN (57,76	9) Tra	ansition	ed from a base i	in IN	0	Staying in IN	0	
		Tra	ansition	ed from a base	NOT in IN	57,769	Going to another state Going to IN	368	0
		110				57,705	Going to another state	500	57,401
							Total to Indiana	739	57,764
							Total to another state		57,704
INF	ORMATION ON	SOLDIER	S TRAN	SITIONED TO I	NDIANA (7	39)	55+ 2		
450 —							45-54 26		
300 —							35-44	103	
500	384						25-34		306
150 —	20)8	74	40	25	0	17-24		302
0 —						8		0 200	
	E1-E4 E5	-E6	E7+	01-03	04-06	W1-W5			300 400
	rement				TOP 5	5 MOS SE		nale 9%	
2	11%	Separ 79		11- Infa 13- Field Arti 12- Engin 19- Ar 91- Field Mech	llery eers mor	60 56 52 51	185		Male 91%

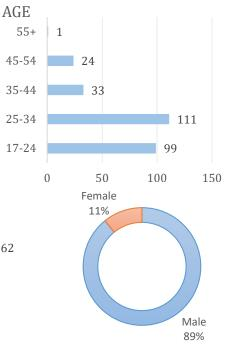




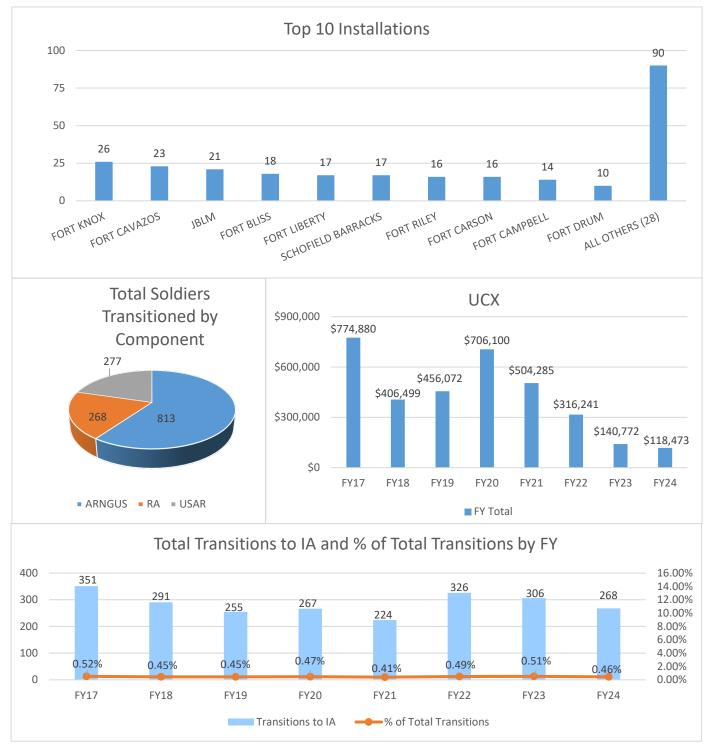
Iowa

FY24 Iowa					
Total Army Records	58,503				
Total Soldiers Entered in IA	318				
Total from IA staying in IA	138		Loss of 180 Iowans		
Total Soldiers Transitioned to	IA 268		Gain of 130 non-lowans		
Entered in IA (318)	Transitioned from a base in IA	0	Staying in IA	0	
	N/A		Going to another state		0
	Transitioned from a base NOT in IA	318	Going to IA	138	
			Going to another state		180
Did not enter in IA (58,185)	Transitioned from a base in IA	0	Staying in IA	0	
	Transitioned from a base in IA	0	Going to another state	0	0
	Transitioned from a base NOT in IA	58,185	Going to IA	130	Ū
	Italisitioned from a base NOT in A	36,163	-	130	58,055
			Going to another state	260	50,055
			Total to Iowa	268	50 225
			Total to another state		58,235





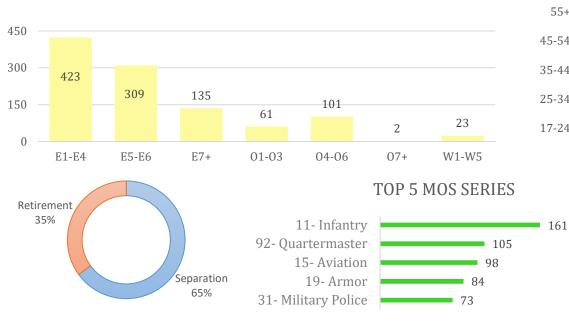
Information on Soldiers Transitioned to Iowa (268)

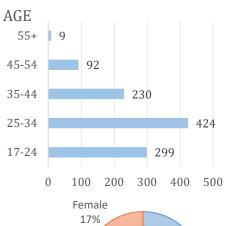


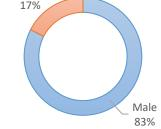
Kansas

FY24 Kansas					
Total Army Records	58,503				
Total Soldiers Entered in KS	104				
Total from KS staying in KS	49		Loss of 55 Kansans		
Total Soldiers Transitioned to	KS 1,054		Gain of 1,005 non-Kansans		
Entered in KS (104)	Transitioned from a base in KS	15	Staying in KS	10	
	Fort Riley 11(8/3)		Going to another state		5
	Fort Leavenworth 4(2/2)				
	Transitioned from a base NOT in KS	89	Going to KS	39	
			Going to another state		50
Did not enter in KS (58,399)	Transitioned from a base in KS	2,642	Staying in KS	722	
			Going to another state		1,920
	Transitioned from a base NOT in KS	55,757	Going to KS	283	
			Going to another state		55,474
			Total to Kansas	1,054	
			Total to another state		57,449

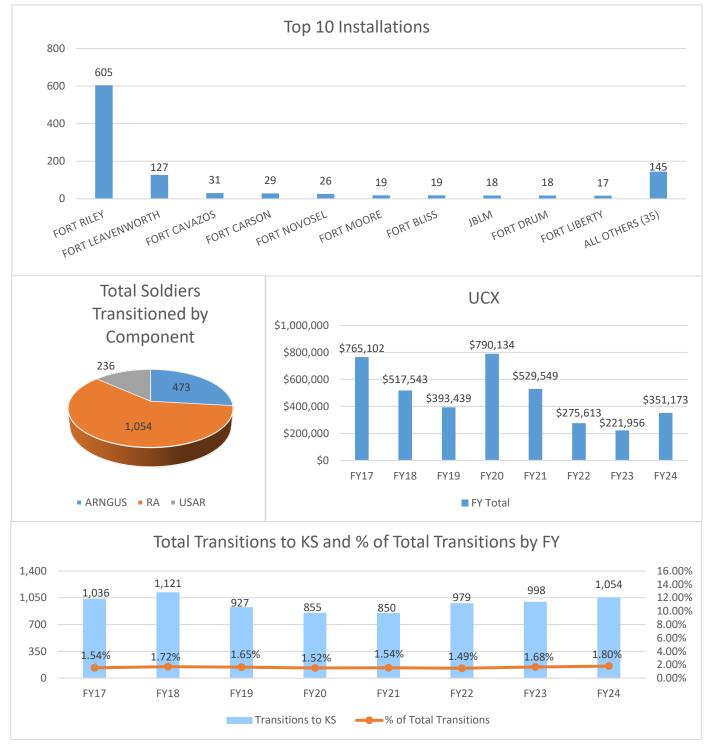
INFORMATION ON SOLDIERS TRANSITIONED TO KANSAS (1,054)





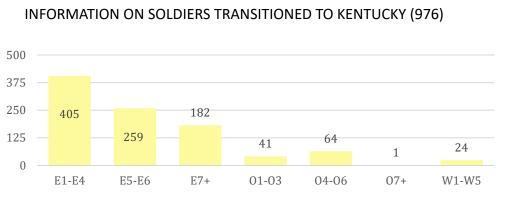


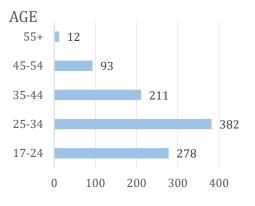


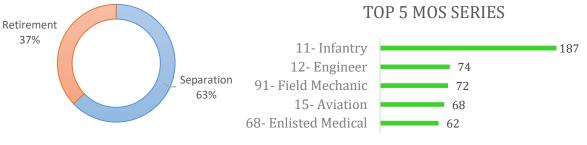


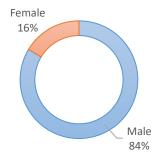
Kentucky

FY24 Kentucky					
Total Army Records	58,503				
Total Soldiers Entered in KY	700				
Total from KY staying in KY	181		Loss of 519 Kentuckians		
Total Soldiers Transitioning to	KY 976		Gain of 795 non-Kentuckians		
Entered in KY (700)	Transitioned from a base in KY	103	Staying in KY	41	
	Fort Campbell 73(27/46)		Going to another state		62
	Fort Knox 30(18/12)				
	Transitioned from a base NOT in KY	597	Going to KY	140	
			Going to another state		457
Did not enter in KY (57,803)	Transitioned from a base in KY	4,829	Staying in KY	499	
			Going to another state		4,330
	Transitioned from a base NOT in KY	52 <i>,</i> 974	Going to KY	296	
			Going to another state		52,678
			Total to Kentucky	976	
			Total to another state		57,527

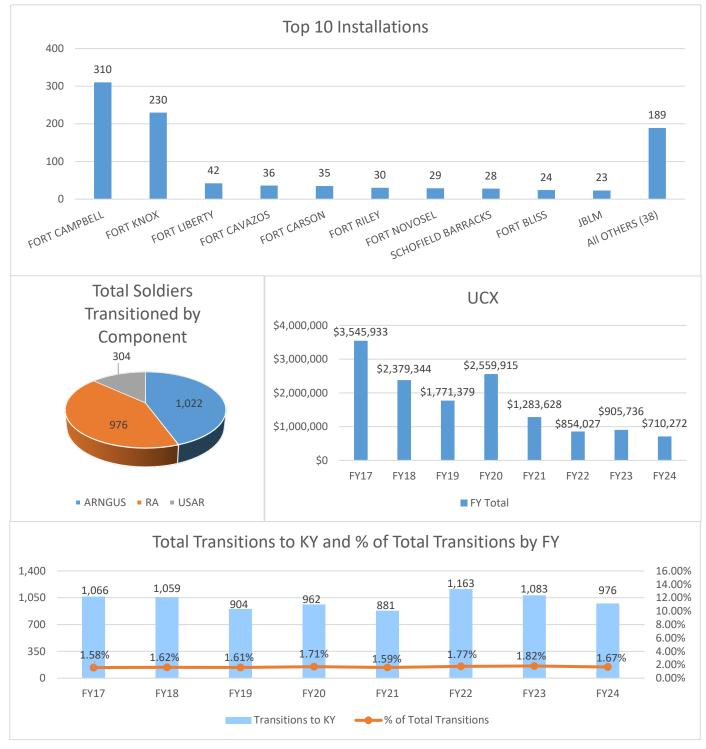






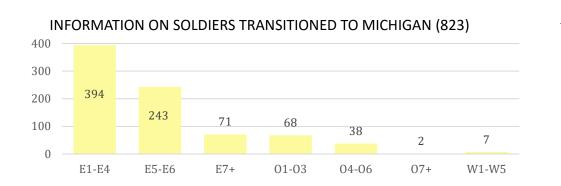


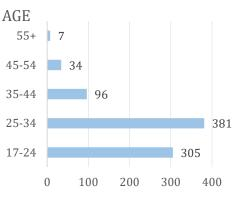




Michigan

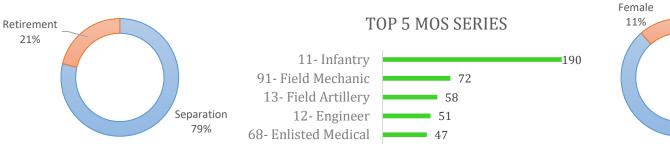
FY24 Michigan					
Total Army Records	58,503				
Total Soldiers Entered in MI	1,090				
Total from MI staying in MI	555		Loss of 535 Michiganians		
Total Soldiers Transitioned to	MI 823		Gain of 268 non-Michigan	ians	
Entered in MI (1,090)	Transitioned from a base in MI	0	Staying in MI	0	
	N/A		Going to another state		0
	Transitioned from a base NOT in MI	1,090	Going to MI	555	
			Going to another state		535
Did not enter in MI (57,413)	Transitioned from a base in MI	0	Staying in MI	0	
			Going to another state		0
	Transitioned from a base NOT in MI	57,413	Going to MI	268	
			Going to another state		57,145
			Total to Michigan	823	
			Total to another state		57,680



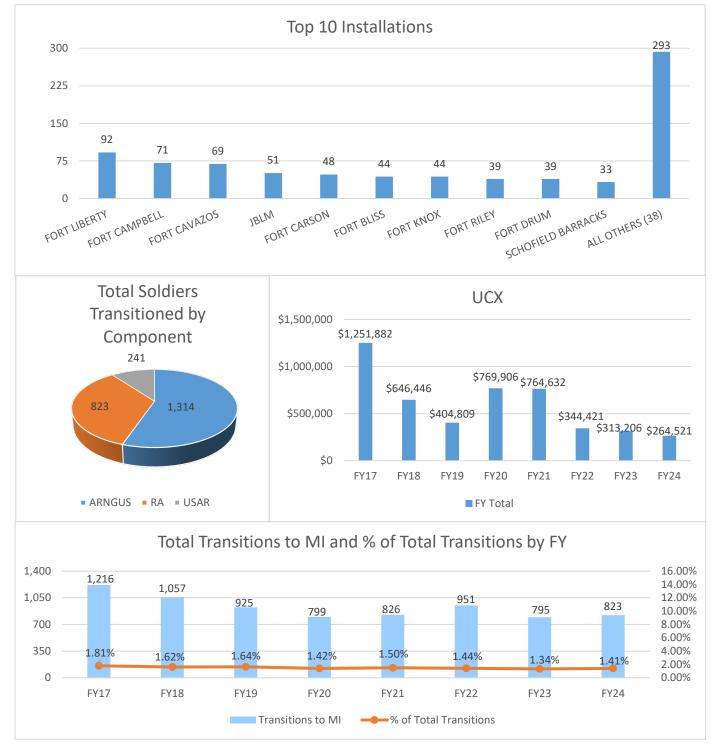


Male

89%



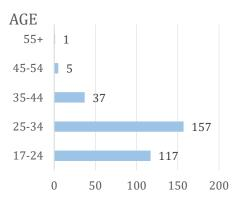





Minnesota

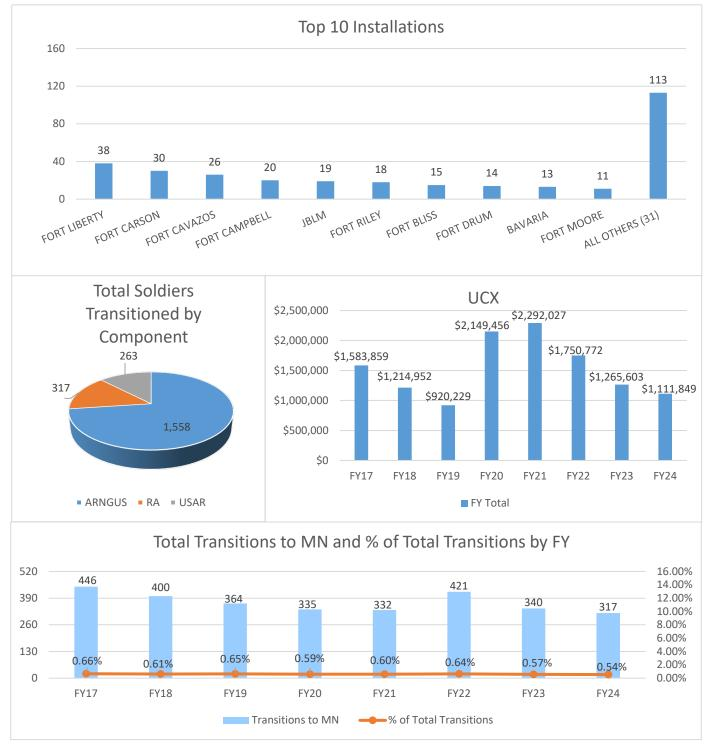
FY24 Minnesota					
Total Army Records	58,503				
Total Soldiers Entered in MN	374				
Total from MN staying in MN	184		Loss of 190 Minnesotans		
Total Soldiers Transitioned to I	MN 317		Gain of 133 non-Minnesota	ans	
Entered in MN (374)	Transitioned from a base in MN	0	Staying in MN	0	
	N/A		Going to another state		0
	Transitioned from a base NOT in MN	374	Going to MN	184	
			Going to another state		190
Did not enter in MN (58,129)	Transitioned from a base in MN	0	Staying in MN	0	
(,,		-	Going to another state	-	0
	Transitioned from a base NOT in MN	58,129	Going to MN	133	
			Going to another state		57,996
			Total to Minnesota	317	
			Total to another state		58,186

INFORMATION ON SOLDIERS TRANSITIONED TO MINNESOTA (317) 150 100 144 107 50 29 17 17 3 0 E1-E4 E5-E6 E7+ 01-03 04-06 W1-W5





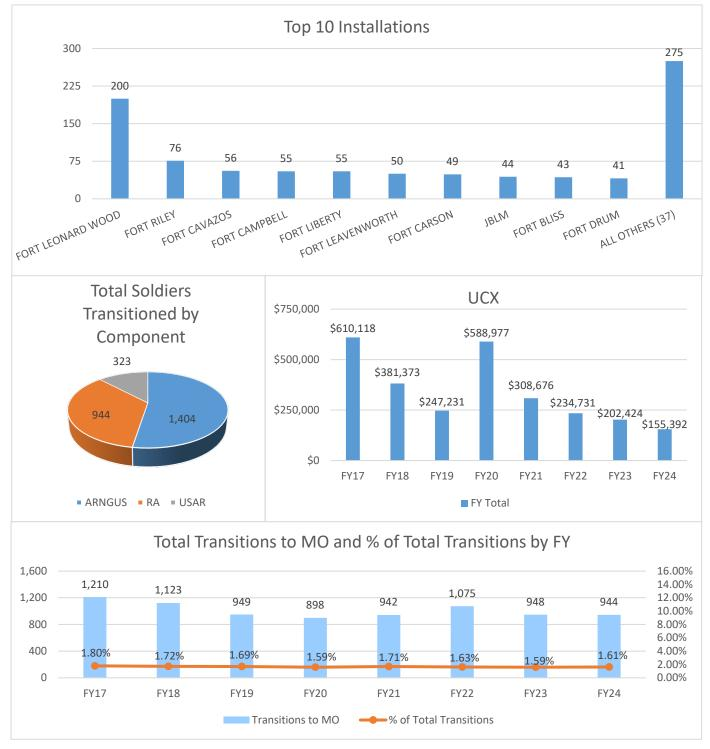




Missouri

FY24 Missouri				
Total Army Records	58,503			
Total Soldiers Entered in MO	1,851			
Total from MO staying in MO	525		oss of 1,326 Missourians	
Total Soldiers Transitioned to N	10 944	G	ain of 419 non-Missourians	
Entered in MO (1,851)	Transitioned from a base in MO Fort Leonard Wood 57(49/8)	57	Staying in MO49Going to another state8	3
	Transitioned from a base NOT in MO	1,794	Going to MO476Going to another state1,318	3
Did not enter in MO (56,652)	Transitioned from a base in MO	453	Staying in MO151Going to another state302	2
	Transitioned from a base NOT in MO	56,199	Going to MO268Going to another state55,931Total to Missouri944	
			Total to another state 57,559	•
400	PIERS TRANSITIONED TO MISSOURI (944)		AGE 55+ 8 45-54 53	
300			35-44 193	
200 — ³⁹⁹ — 296 -	136			
100 — — — — — — — — — — — — — — — — — —	61 44		25-34 365	
0		8	17-24 325	
E1-E4 E5-E6	E7+ 01-03 04-06 W	V1-W5	0 150 300 450	
	TOP 5 MOS	S SERIE	S	
Retirement 30%	11- Infantry12- Engineer31- Military Police70%91- Field Mechanic68- Enlisted Medical5	71 70 6	211	

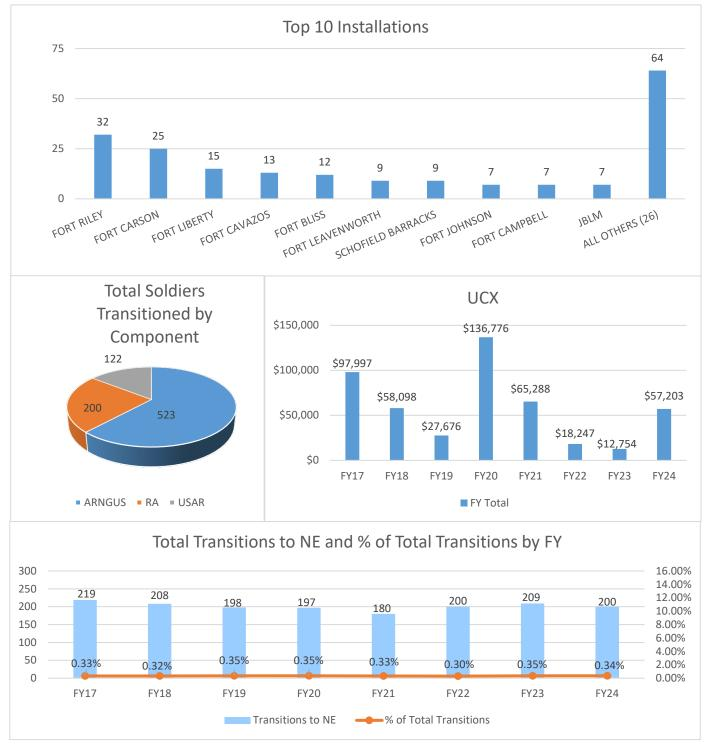




Nebraska

FY24 Nebraska Total Army Records Total Soldiers Entered in NE Total from NE staying in NE Total Soldiers Transitioned to	58,503 249 113 NE 200	Loss of 136 Nebraskans Gain of 87 non-Nebraskans
Entered in NE (249)	Transitioned from a base in NE N/A	0 Staying in NE 0 Going to another state 0
	Transitioned from a base NOT in NE 24	9 Going to NE 113 Going to another state 136
Did not enter in NE (58,254)		0 Staying in NE 0 Going to another state 0
	Transitioned from a base NOT in NE 58,25	Going to another state58,167Total to Nebraska200
		Total to another state 58,303
INFORMATION ON SOLU 125 100 75 50 25 0 45	DIERS TRANSITIONED TO NEBRASKA (200)	AGE 55+ 2 45-54 14 35-44 30 25-34 62 17-24 92
E1-E4 E5-E6	E7+ 01-03 04-06 W1-W5	0 25 50 75 100
Retirement 24%	TOP 5 MOS SERIES 11- Infantry 91- Field Mechanic 12- Engineer 76% 35- Intelligence 19 12 12 12 12 12 12 12 12	- 65

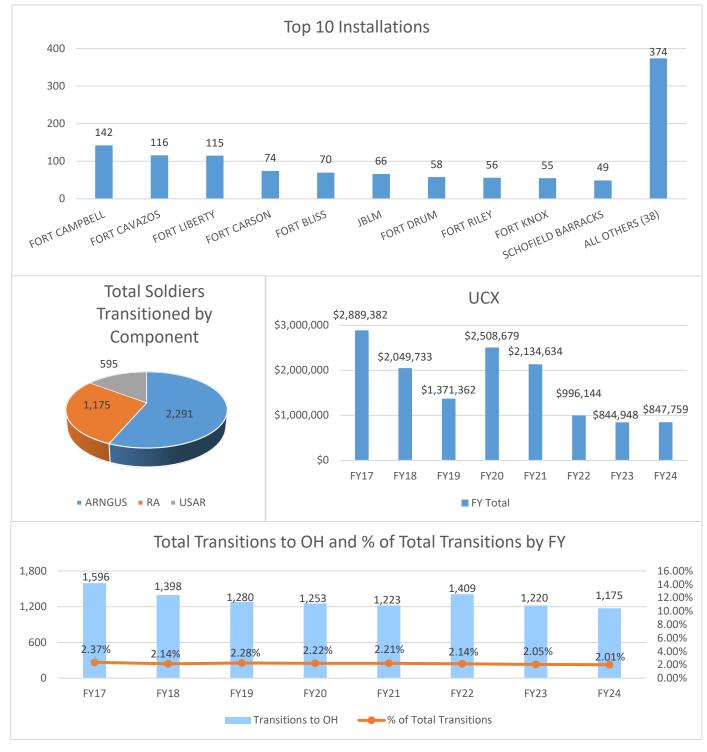




Ohio

Total So Total fro Total So	my Recor Idiers Ent om OH sta Idiers Tra	ered in OH aying in OH nsitioned to				58,503 1,673 865 1,175	G	oss of 808 Ohioans iain of 310 non-Ohioans		
Entered	in OH (1,	673)	Transit N/A	ioned from	a base in Ol	Η	0	Staying in OH Going to another state	0	0
			Transit	ioned from	a base NOT	in OH	1,673	Going to OH Going to another state	865	808
Did not	enter in C	DH (56,830)	Transit	ioned from	a base in Ol	Н	0	Staying in OH Going to another state	0	0
			Transit	ioned from	a base NOT	in OH	56,830	Going to OH	310	
								Going to another state Total to Ohio	1,175	56,520
								Total to another state		57,328
INF	ORMATI	ON ON SOI	DIERS TR	ANSITION	ED TO OHIO	D (1,175)		AGE 55+ 5		
800 -								45-54 31		
600 - 400 -								35-44 128		
200 —	609	353	86	79	27			25-34		501
0 —					35	1	12	17-24		510
	E1-E4	E5-E6	E7+	01-03	04-06	07+	W1-W5	0 200	400	600
Retirement 18%			paration 82%	91- Field 1 13- Field	TOP 5 - Infantry Mechanic 9- Armor d Artillery Engineer	5 MOS SI 8 8 78 78 73	7 5 3	Female 10%		Male 90%

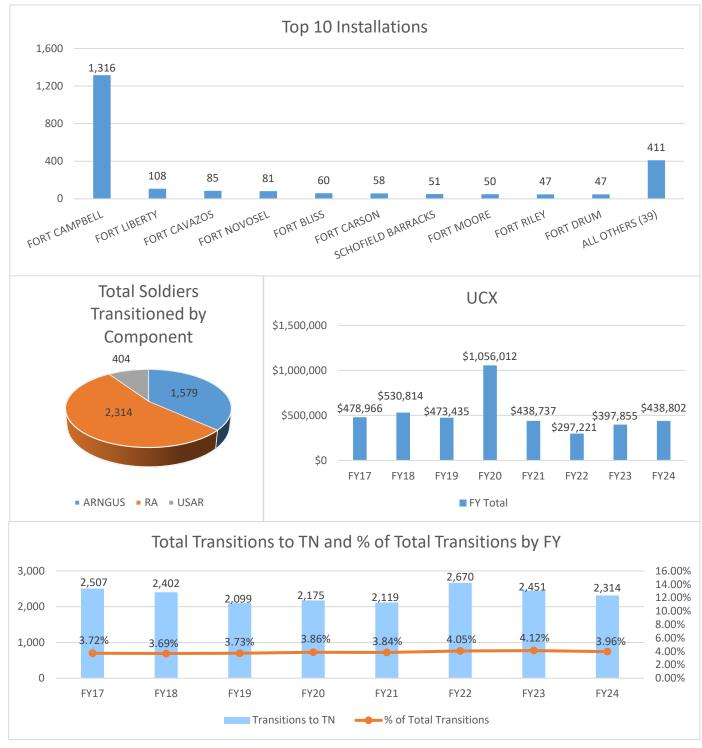




Tennessee

FY24 Tennessee Total Army Records Total Soldiers Entered in TN Total from TN staying in TN Total Soldiers Transitioned to	58,503 1,807 709 TN 2,314		ss of 1,098 Tennesseans in of 1,605 non-Tennesse	ans
Entered in TN (1,807)	Transitioned from a base in TN N/A	0	Staying in TN Going to another state	0
	Transitioned from a base NOT in TN	1,807	Going to TN Going to another state	709 1,098
Did not enter in TN (56,696)	Transitioned from a base in TN Transitioned from a base NOT in TN	0 56,696	Staying in TN Going to another state Going to TN Going to another state Total to Tennessee Total to another state	0 0 1,605 55,091 2,314 56,189
INFORMATION ON SOL	DIERS TRANSITIONED TO TENNESSEE (2,	314)	AGE 55+ 14 45-54 125	
500 954 751 250 0	302 152 79 1	75	35-44 3 25-34 17-24	91 1,101 683
E1-E4 E5-E6	700/	W1-W5 OS SERIES 278 186 157 37	0 300 Female 15% 519	600 900 1,200

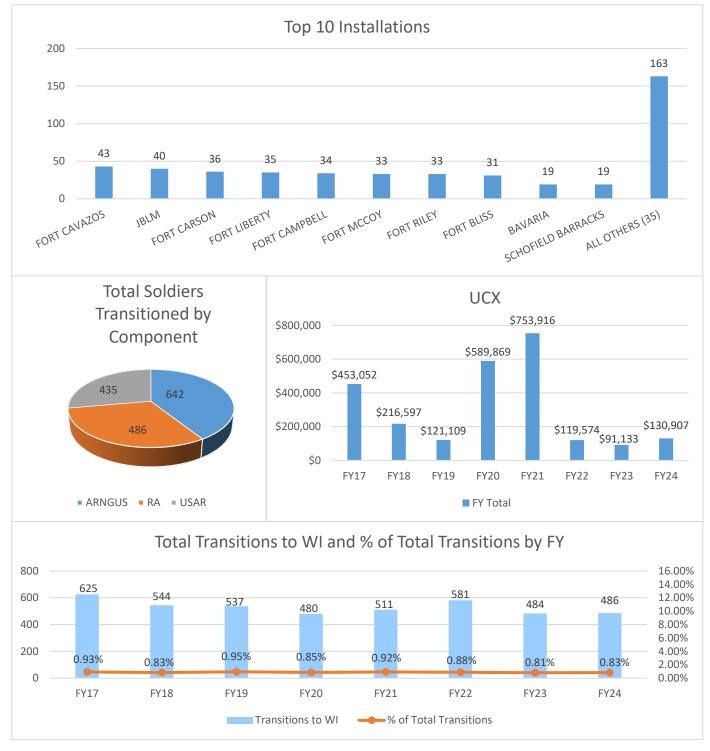




Wisconsin

FY24 Wisconsin Total Army Records Total Soldiers Enter Total from WI stayir Total Soldiers Trans	ed in WI ng in WI	WI		58,503 745 326 486		oss of 419 Wisconsin ain of 160 non-Wisco		
Entered in WI (745)		Transitioned Fort McCoy	l from a base i 10(10/0)	n WI	10	Staying in WI Going to another st	10 tate	0
		Transitioned	from a base N	NOT in WI	735	Going to WI Going to another st	316 tate	419
Did not enter in WI	(57,758)	Transitioned	l from a base i	n WI	105	Staying in WI Going to another st	23	82
		Transitioned	from a base N	NOT in WI	57,653	Going to another st Going to WI Going to another st Total to Wisconsin Total to another st	137 tate 486	57,516 58,017
INFORMATION 300 225 150 242	N ON SOLI	DIERS TRANSI	TIONED TO V	VISCONSIN (486)		66	
75 — —	134	40	41	20	9	25-34 17-24	171	228
E1-E4	E5-E6	E7+	01-03	04-06	W1-W5	0 75	5 150 22	5 300
Retirement 22%	Se		11- Infantı Field Mechan 12- Engined Field Artiller 19- Armo	ry ic er ry 3		Female		Male 88%





Southern Region

South Director: LTC Joshua Ginn

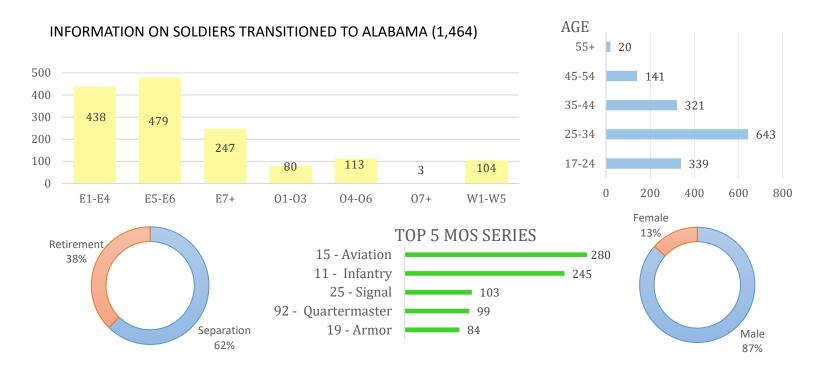
South Deputy Director



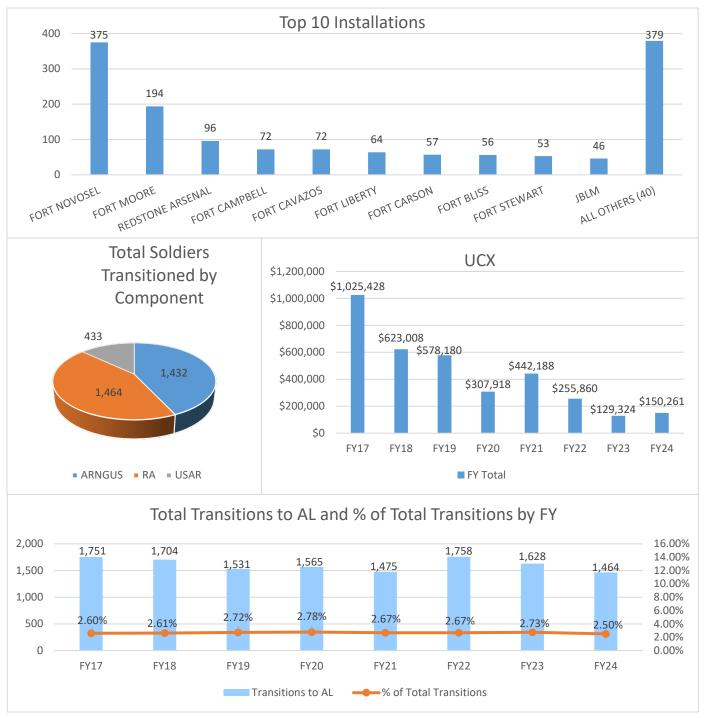
PAGE INTENTIONALLY LEFT BLANK

Alabama

FY24 Alabama					
Total Army Records	58,503				
Total Soldiers Entered in AL	2,427				
Total from AL staying in AL	637		Loss of 1,790 Alabamans		
Total Soldiers Transitioned to AL	1,464		Gain of 827 non-Alabama	ans	
Entered in AL (2,427)	Transitioned from a base in AL	217	Staying in AL	124	
	Fort Novosel 194(103/91)		Going to another state		93
	Redstone Arsenal 23(21/2)				
	Transitioned from a base NOT in AL	2,210	Going to AL	513	
			Going to another state		1,697
Did not enter in AL (56,076)	Transitioned from a base in AL	2,281	Staying in AL	347	
			Going to another state		1,934
	Transitioned from a base NOT in AL	53,795	Going to AL	480	
			Going to another state		53,315
			Total to Alabama	1,464	
			Total to another state		57,039



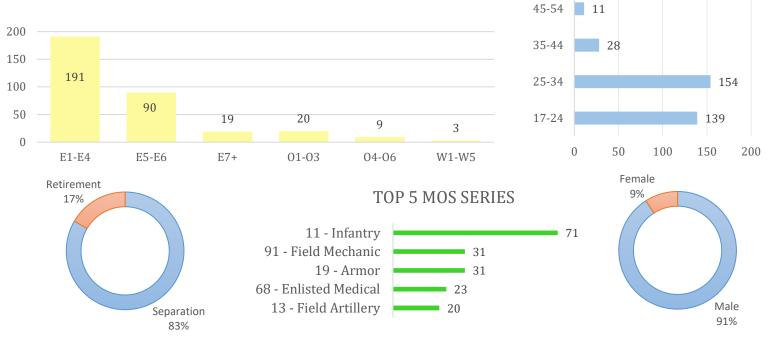




Arkansas

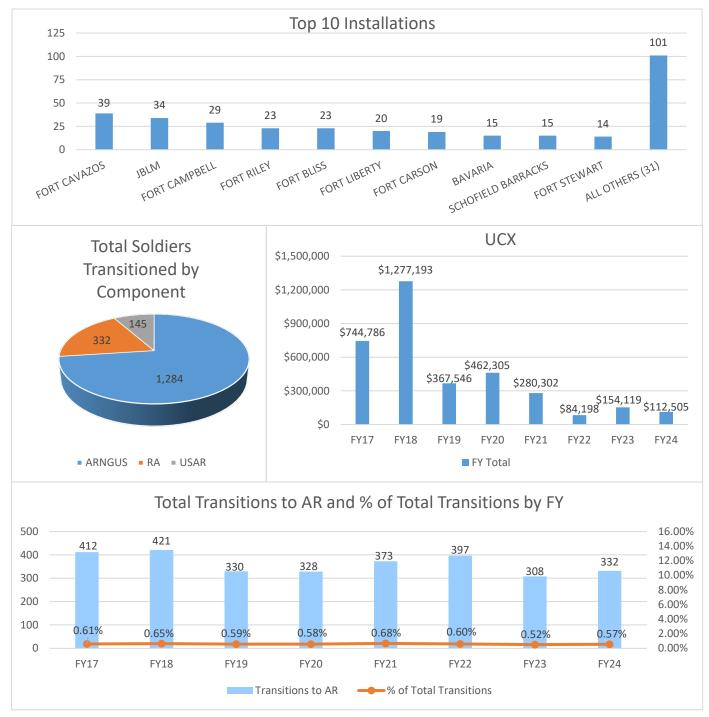
FY24 Arkansas					
Total Army Records	58,503				
Total Soldiers Entered in AR	368				
Total from AR staying in AR	168		Loss of 200 Arkansans		
Total Soldiers Transitioned to AR	332		Gain of 164 non-Arkansa	ns	
Entered in AR (368)	Transitioned from a base in AR N/A	0	Staying in AR Going to another state	0	0
	Transitioned from a base NOT in AR	368	Going to AR Going to another state	168	200
Did not enter in AR (58,135)	Transitioned from a base in AR	0	Staying in AR Going to another state	0	0
	Transitioned from a base NOT in AR	58,135	Going to AR	164	
			Going to another state		57 <i>,</i> 971
			Total to Arkansas	332	
			Total to another state		58,171

INFORMATION ON SOLDIERS TRANSITIONED TO ARKANSAS (332)



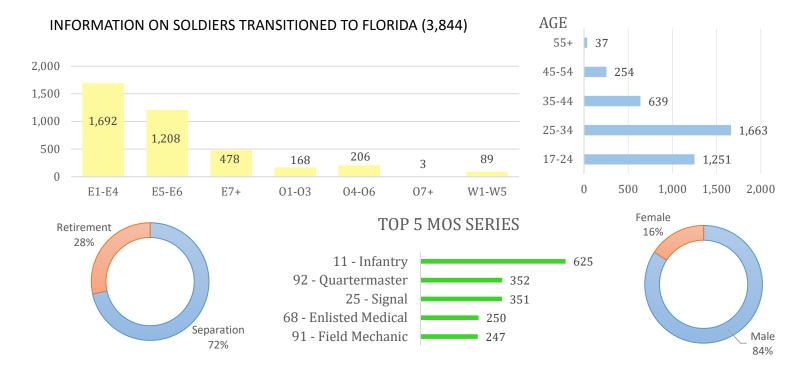
AGE



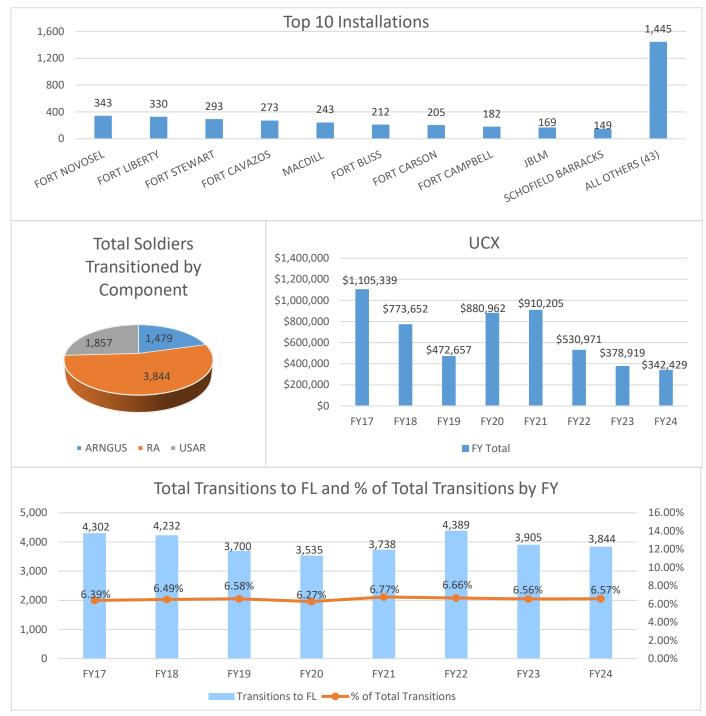


Florida

FY24 Florida					
Total Army Records		58,503			
Total Soldiers Entered in FL		4,569			
Total from FL staying in FL		2,242	Loss of 2,354 Floridians		
Total Soldiers Transitioned to FL		3,844	Gain of 1,602 non-Floridians		
Entered in FL (4,569)	Transitioned from a base in FL	47	Staying in FL	43	
	MacDill, AFB 47(43/4)		Going to another state		4
	Transitioned from a base NOT in FL	4,522	Going to FL	2,199	
			Going to another state		2,323
Did not enter in FL (53,934)	Transitioned from a base in FL	266	Staying in FL	200	
			Going to another state		66
	Transitioned from a base NOT in FL	53,668	Going to FL	1,402	
			Going to another state		52,266
			Total to Florida	3,844	
			Total to another state		54,659







Georgia

64%

Total Solo Total fror	ny Records diers Enter m GA stayi	ed in GA	A			58,503 3,277 1,204 3,954		Loss of 2,073 Georgians Gain of 2,750 non-Geor		
Entered i	in GA (3,27	77)	F F F	ransitioned f ort Moore 18 ort Eisenhow ort Stewart 2 Junter Army 7	81(113/68) ver 84(69/15 21(170/51)	5)	531	Staying in GA Going to another state	386	145
			Т	ransitioned f	rom a base	NOT in GA	2,746	Going to GA Going to another state	818	1,928
Did not e	nter in GA	A (55,226)		ransitioned f ransitioned f			5,277 49,949	Staying in GA Going to another state Going to GA Going to another state Total to Georgia Total to another state	1,799 951 3,954	3,478 48,998 54,549
INFC 1,600 -	Ormatio	N ON SOLD	IERS TI	RANSITIONE	D TO GEOF	RGIA (3,954	1)	AGE 55+ 34		
1,200 - 800 - 400 -	1,415	1,331	677	230	183	3	115	45-54 273 35-44 25-34 17-24	880	1,821
0 -	E1-E4	E5-E6	E7+	01-03	04-06	07+	W1-W5		000 150	0 2000
Retiremen 36%	ht	Separati	on	92 - Quarte	Infantry ermaster - Signal	P 5 MOS S		563 Female 21% 422 415		Male

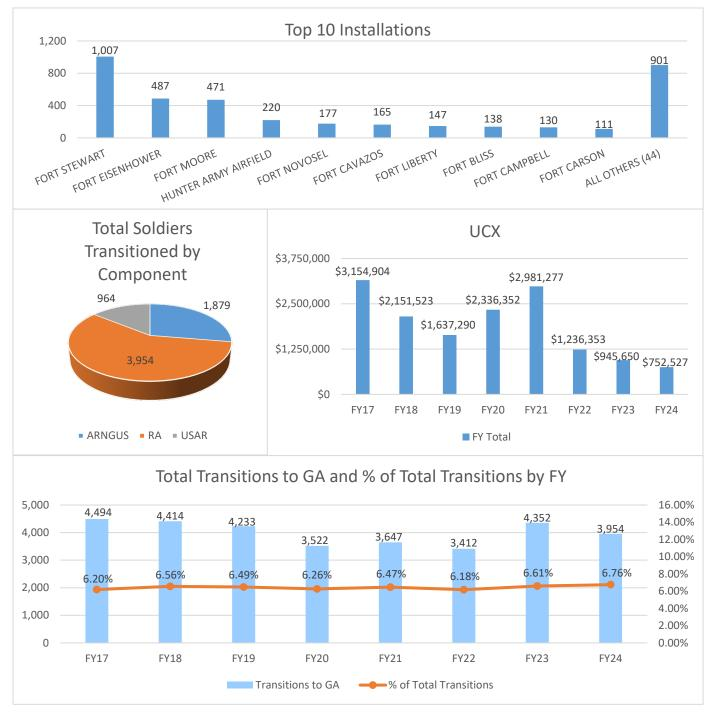
The above table and charts contain data extracted from the annual TRANSPROC report and is filtered to show Active Component Soldiers receiving either an Honorable or an Other than Honorable General Discharge. Some of the data in the above charts contain blank fields and may not reflect the total number of Soldiers transitioned to the state. Last updated: 03/03/2025

262

15 - Aviation

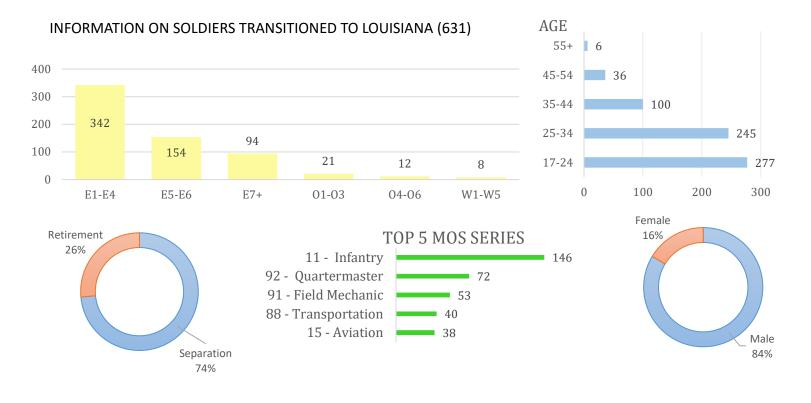
79%



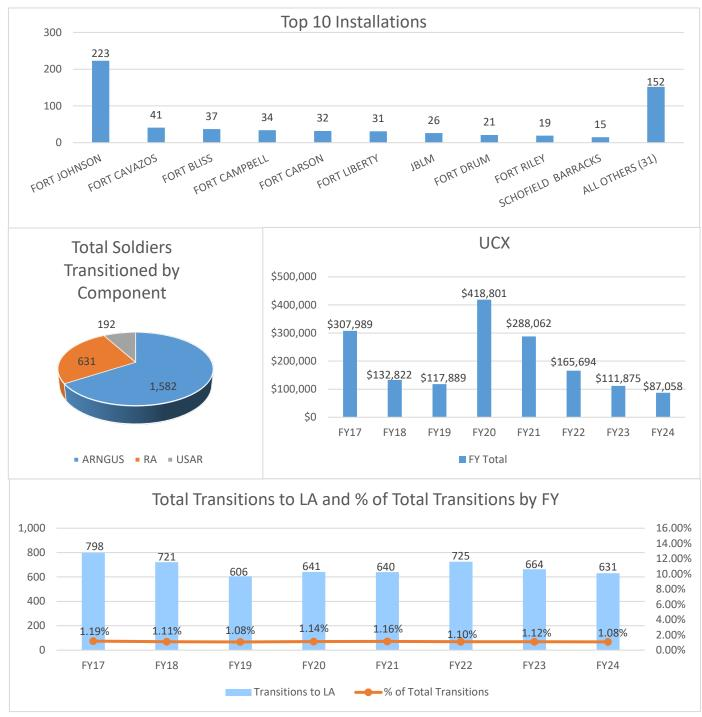


Louisiana

FY24 Louisiana					
Total Army Records	58,503				
Total Soldiers Entered in LA	1,111				
Total from LA staying in LA	358		Loss of 753 Louisianians		
Total Soldiers Transitioned to LA	631		Gain of 273 non-Louisianians		
Entered in LA (1,111)	Transitioned from a base in LA	68	Staying in LA	49	
	Fort Johnson 68(49/19)		Going to another state		19
	Transitioned from a base NOT in LA	1,043	Going to LA	309	
			Going to another state		734
Did not enter in LA (57,392)	Transitioned from a base in LA	1,209	Staying in LA	174	
			Going to another state		1,035
	Transitioned from a base NOT in LA	56,183	Going to LA	99	
			Going to another state		56,084
			Total to Louisiana	631	
			Total to another state		57,872



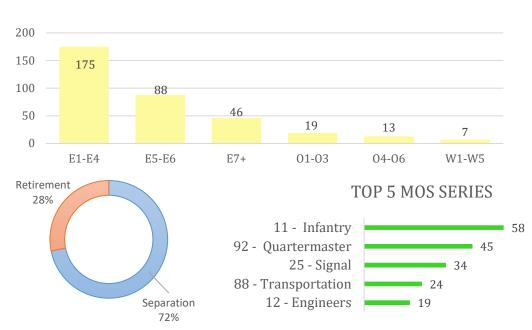


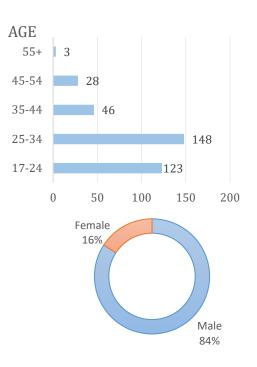


Mississippi

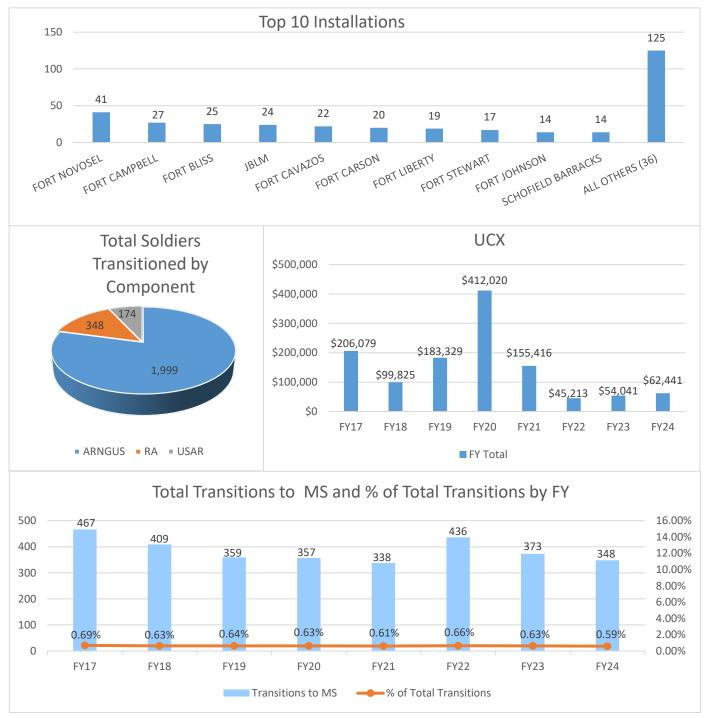
FY24 Mississippi					
Total Army Records	58,503				
Total Soldiers Entered in MS	286				
Total from MS staying in MS	129		Loss of 157 Mississippians		
Total Soldiers Transitioned to MS	348		Gain of 219 non-Mississippians		
Entered in MS (286)	Transitioned from a base in MS	0	Staying in MS	0	
	N/A		Going to another state		0
	Transitioned from a base NOT in MS	286	Going to MS	129	
			Going to another state		157
Did not enter in MS (58,217)	Transitioned from a base in MS	0	Staying in MS	0	
			Going to another state		0
	Transitioned from a base NOT in MS	58,217	Going to MS	219	
			Going to another state		57,998
			Total to Mississippi	348	
			Total to another state		58,155

INFORMATION ON SOLDIERS TRANSITIONED TO MISSISSIPPI (348)





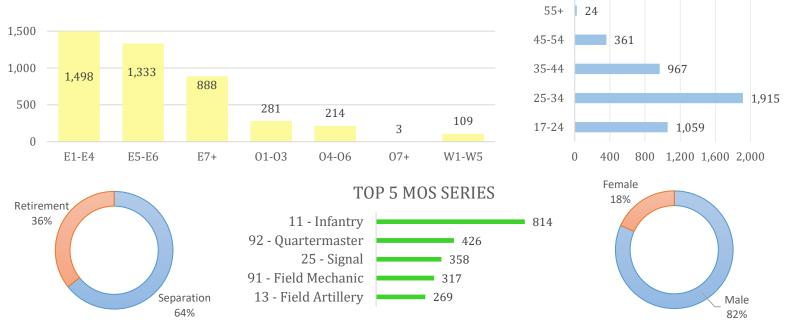




North Carolina

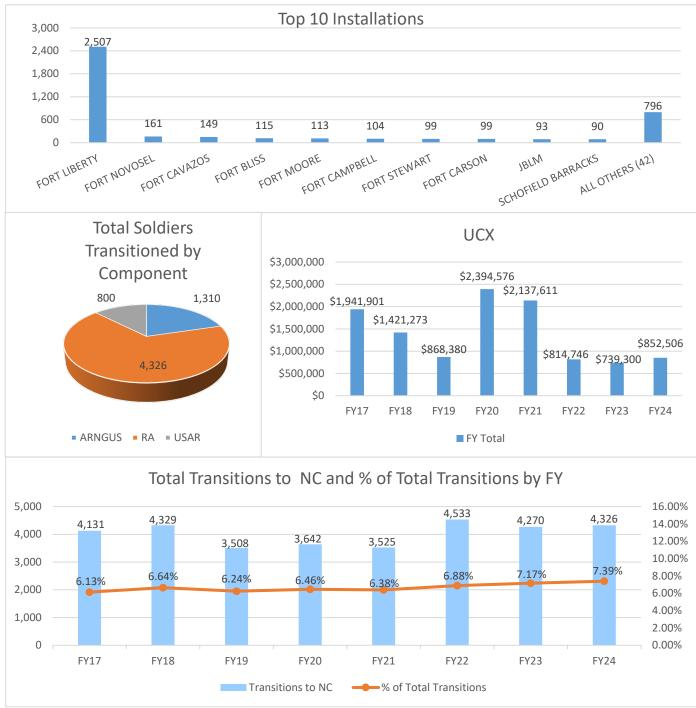
FY24 North Carolina					
Total Army Records	58,503				
Total Soldiers Entered in NC	2,630				
Total from NC staying in NC	1,463		Loss of 1,167 North Carolinians		
Total Soldiers Transitioned to NC	4,326		Gain of 2,863 non-North Carolinians		
Entered in NC (2,630)	Transitioned from a base in NC	501	Staying in NC	423	
	Fort Liberty 501(423/78)		Going to another state		78
	Transitioned from a base NOT in NC	2,129	Going to NC	1,040	
			Going to another state		1,089
Did not enter in NC (55,873)	Transitioned from a base in NC	5,162	Staying in NC	2,084	
	Transitioned from a base in Ne	5,102	Going to another state	2,004	3,078
	Transitioned from a base NOT in NC	50,711	Going to NC	779	5,078
	Transitioned from a base NOT in NC	50,711	Going to another state	115	10 022
			•	4 220	49,932
			Total to North Carolina	4,326	
			Total to another state		54,177





AGE

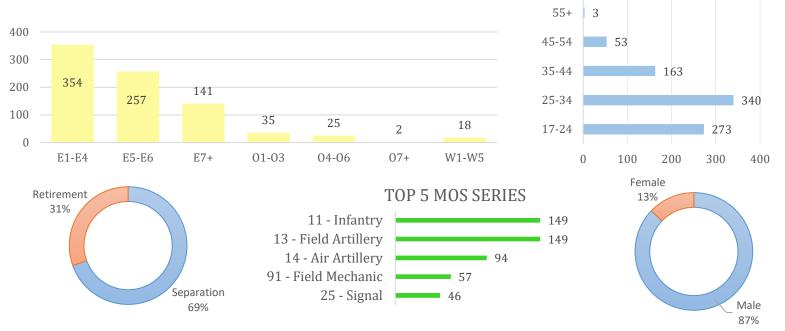
Information on Soldiers Transitioned to North Carolina (4,326)



Oklahoma

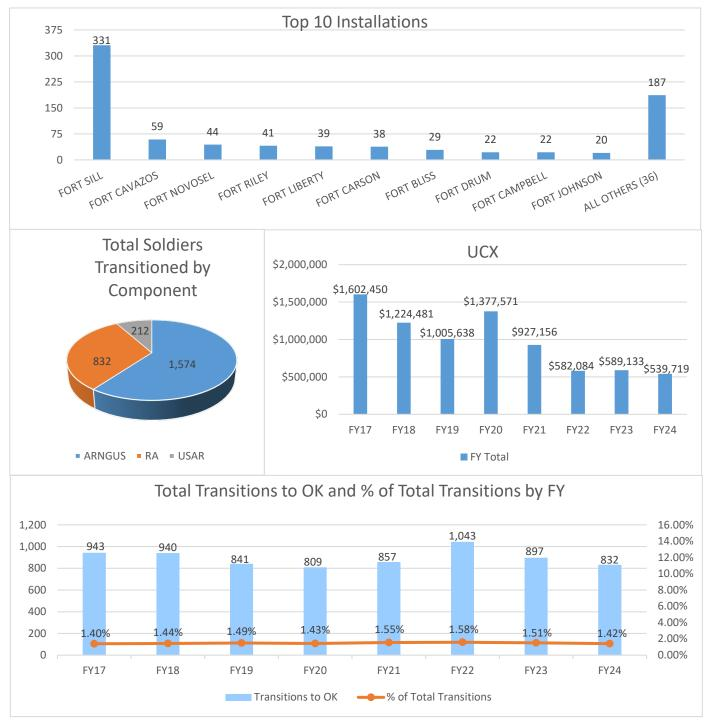
FY24 Oklahoma							
Total Army Records	58,503						
Total Soldiers Entered in OK	1,014						
Total from OK staying in OK	354		Loss of 660 Oklahomans				
Total Soldiers Transitioned to OK	832		Gain of 478 non-Oklahoma	ans			
Entered in OK (1,014)	Transitioned from a base in OK	72	Staying in OK	53			
	Fort Sill 72(53/19)		Going to another state		19		
	Transitioned from a base NOT in OK	942	Going to OK	301			
			Going to another state		641		
Did not enter in OK (57,489)	Transitioned from a base in OK	970	Staving in OK	278			
Did not enter in OK (57,489)	Transitioned from a base in OK	970	Staying in OK	270	692		
	Transitioned from a base NOT in OK	FC F10	Going to another state	200	092		
	Transitioned from a base NOT IN OK	56,519	Going to OK	200	FC 210		
			Going to another state	022	56,319		
			Total to Oklahoma	832			
			Total to another state		57,671		

INFORMATION ON SOLDIERS TRANSITIONED TO OKLAHOMA (832)



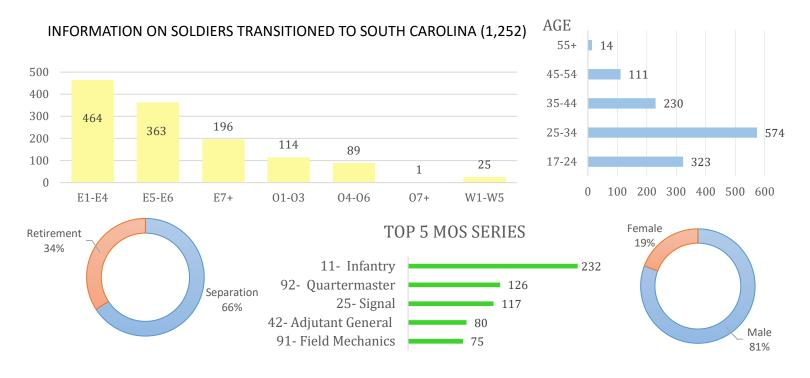
AGE



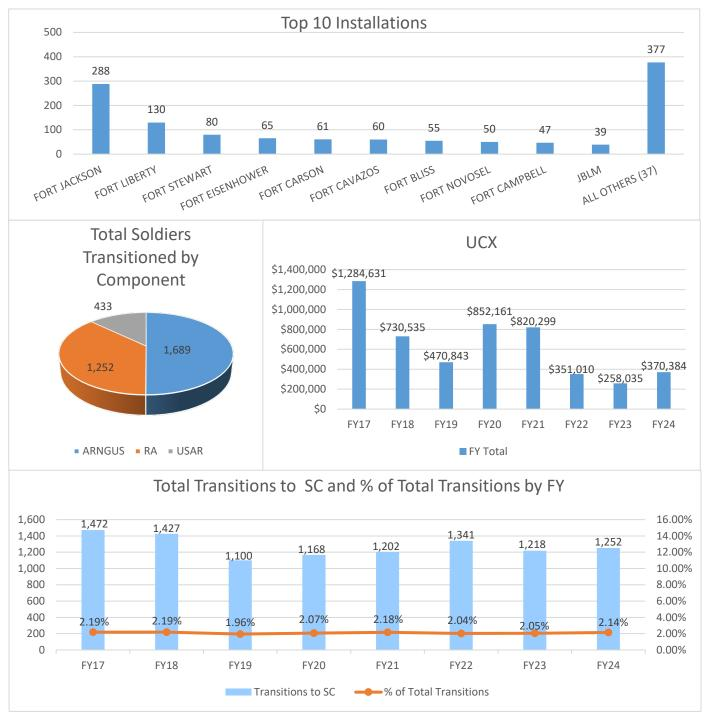


South Carolina

FY24 South Carolina					
Total Army Records	58,503				
Total Soldiers Entered in SC	1,389				
Total from SC staying in SC	564		Loss of 825 Sou	uth Carolin	ians
Total Soldiers Transitioned to SC	1,252		Gain of 688 no	n-South Ca	rolinians
Entered in SC (1,389)	Transitioned from a base in SC	54	Staying in SC	46	
	Fort Jackson 54(46/8)		Going to another state		8
	Transitioned from a base NOT in SC	1,335	Going to SC	518	
			Going to another state		817
Did not enter in SC (57,114)	Transitioned from a base in SC	472	Staying in SC	242	
			Going to another state		230
	Transitioned from a base NOT in SC	56,642	Going to SC	446	
			Going to another state		56,196
			Total to South Carolina	1,252	
			Total to another state		57,251



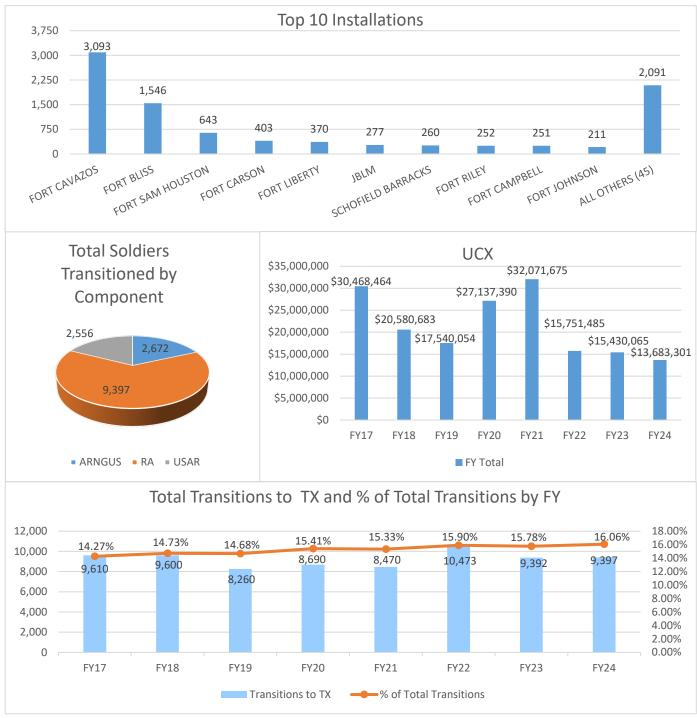
Information on Soldiers Transitioned to South Carolina (1,252)



Texas

Total So Total fro	my Record Idiers Ente om TX stay	ered in TX	TX			58,503 6,439 4,396 9,397		Loss of 2,043 Gain of 5,001		ans	
Entered	Entered in TX (6,439)			Transitioned Fort Cavazos Fort Bliss 60 Fort Sam Ho	5 1,155(1,06 7(531/76)	50/95)	1,954	Staying in TX Going to anot	her state	1,764	190
				Transitioned	from a bas	se NOT in TX	4,485	Going to TX Going to anot	her state	2,632	1,853
Did not	enter in T	X (52,064)		Transitioned Transitioned		se in TX se NOT in TX	8,597 43,467	Staying in TX Going to anot Going to TX Going to anot Total to Texa Total to anot	her state s	1,483	5,079 41,984 49,106
5,000 - 4,000 -	INFORMA	TION ON S	OLDIEF	RS TRANSITI	ONED TO ⁻	TEXAS (9,39	7)	45-54	73 658		
3,000 - 2,000 - 1,000 -	4,026	2,954	1,333	468	418	3	195	35-44 25-34 17-24		1,801	4,054
0 -	E1-E4	E5-E6	E7+	01-03	04-06	07+	W1-W5	0	1,200	2,400 3,	600 4,800
Retirem 31%		Separ 69		92 - Quarte 91 - Field M	Infantry rmaster echanic - Signal	P 5 MOS SI	ERIES 857 843 713 709	1,389	Fema 19%		Male 81%

Information on Soldiers Transitioned to Texas (9,397)



Connecticut


E5-E6

E1-E4

E7+

01-03

FY24 Connecticut Total Army Records Total Soldiers Entered in CT Total from CT Staying in CT	58,503 33 12		Loss of 21 Connecticuters Gain of 234 non-		
Total Soldiers Transitioned to CT	246		Connecticuters		
Entered in CT (33)	Transitioned from a base in CT N/A	0	Staying in CT Going to another state	0	0
	Transitioned from a base NOT in CT	33	Going to CT Going to another state	12	21
Did not enter in CT (58,470)	Transitioned from a base in CT	0	Staying in CT	0	0
	Transitioned from a base NOT in CT	58,470	Going to another state Going to CT	234	0
			Going to another state Total to Connecticut	246	58,236
			Total to another state	240	58,257
INFORMATION ON SOL	DIERS TRANSITIONED TO CONNECTIC	UT (246)	AGE 45-54 9		
100 —			35-44 25		
118			25-34		115
50 <u>69</u>	16 30 8	5	17-24	9	7



04-06

W1-W5

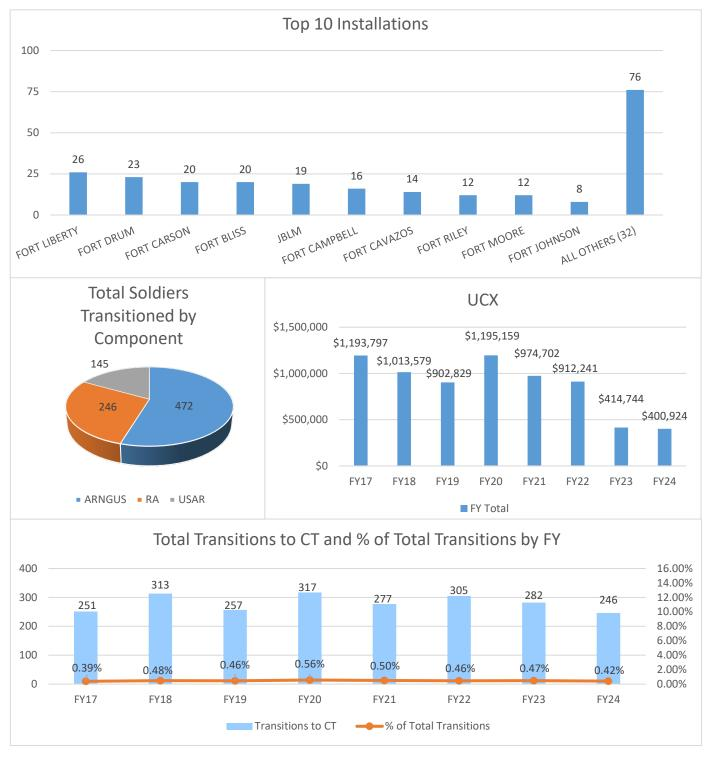
0

50

100

150

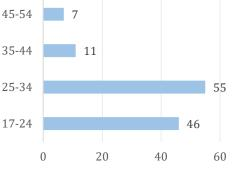
Information on Soldiers Transitioned to Connecticut (246)



Delaware

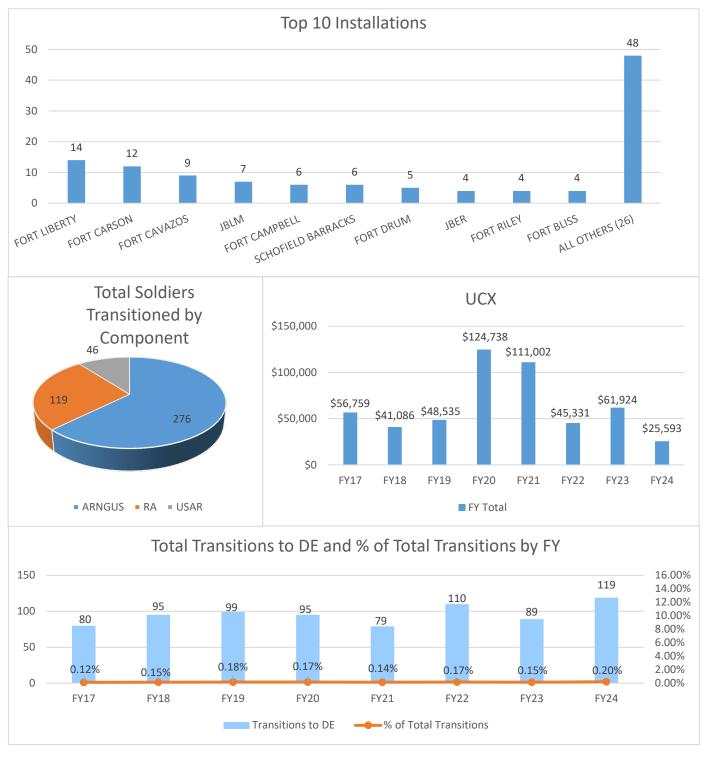
FY24 Delaware Total Army Records Total Soldiers Entered in DE Total from CT Staying in DE Total Soldiers Transitioned to DB	58,503 22 14 119		Loss of 8 Delawareans Gain of 105 non-Delawa	reans	
Entered in DE (22)	Transitioned from a base in DE N/A	0	Staying in DE Going to another state	0	0
	Transitioned from a base NOT in DE	22	Going to DE Going to another state	14	8
Did not enter in DE (58,481)	Transitioned from a base in DE	0	Staying in DE Going to another state	0	0
	Transitioned from a base NOT in DE	58,481	Going to DE Going to another state Total to Delaware	105 119	58,376
	UDIERS TRANSITIONED TO DELAWARE	(119)	AGE 45-54 7		58,384
75 50			35-44 11		
67			25-34		55
2.7	6 6	2	17-24		46

27 6 2 11 0 E1-E4 E5-E6 E7+ 01-03 04-06 W1-W5



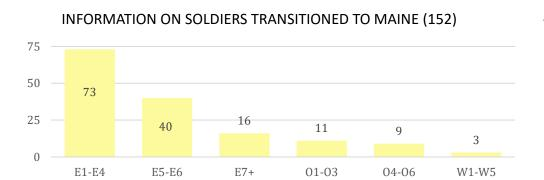


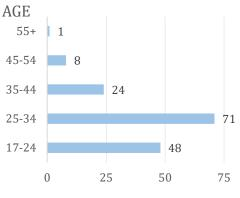




Maine

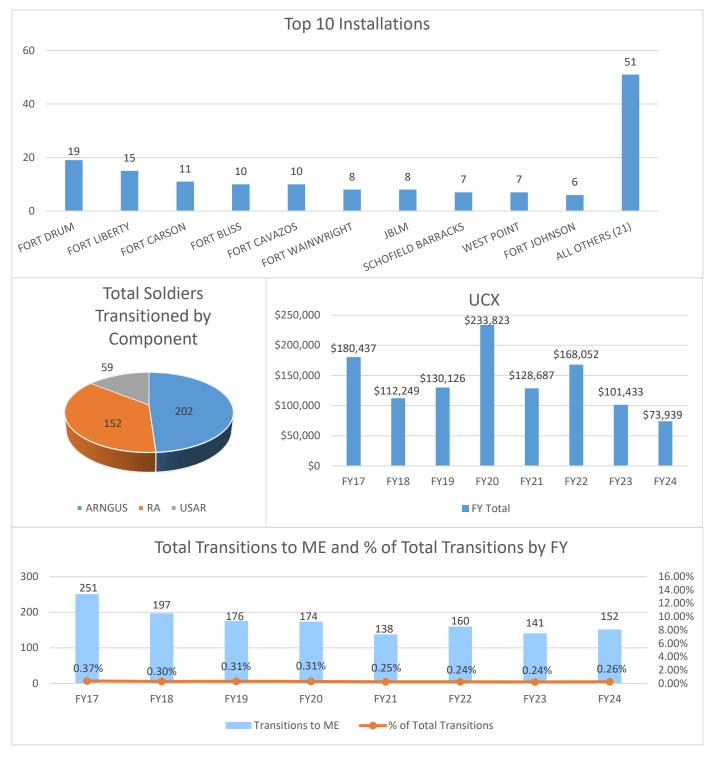
FY24 Maine					
Total Army Records	58,503				
Total Soldiers Entered in ME	403				
Total from ME Staying in ME	95		Loss of 308 Mainers		
Total Soldiers Transitioned to ME	152		Gain of 57 non-Mainers		
Entered in ME (403)	Transitioned from a base in ME	0	Staying in ME	0	
	N/A		Going to another state		0
	Transitioned from a base NOT in ME	403	Going to ME	95	
			Going to another state		308
Did not enter in ME (58,100)	Transitioned from a base in ME	0	Staying in ME	0	
			Going to another state		0
	Transitioned from a base NOT in ME	58,100	Going to ME	57	
			Going to another state		58,043
			Total to Maine	152	
			Total to another state		58,351







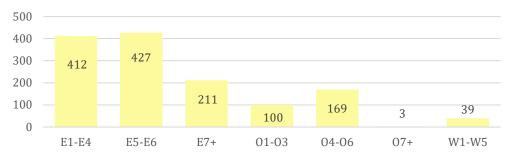
Information on Soldiers Transitioned to Maine (152)

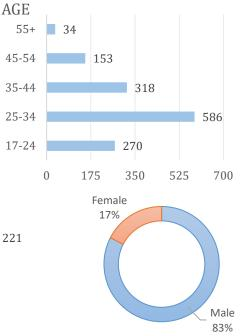


Maryland

FY24 Maryland					
Total Army Records	58,503				
Total Soldiers Entered in MD	1,520				
Total from MD Staying in MD	507		Loss of 1,013 Marylander	s	
Total Soldiers Transitioned to MD	1,361		Gain of 854 non-Marylan	ders	
Entered in MD (1,520)	Transitioned from a base in MD	68	Staying in MD	55	
	Fort Meade 33(27/6)		Going to another state		13
	Walter Reed 19(16/3)				
	Fort Detrick 10(6/4)				
	Aberdeen Proving Grounds 6(6/0)				
	Transitioned from a base NOT in MD	1,452	Going to MD	452	
			Going to another state		1,000
Did not enter in MD (56,983)	Transitioned from a base in MD	894	Staying in MD	438	
			Going to another state		456
	Transitioned from a base NOT in MD	56,089	Going to MD	416	
			Going to another state		55,673
			Total to Maryland	1,361	
			Total to another state		57,142

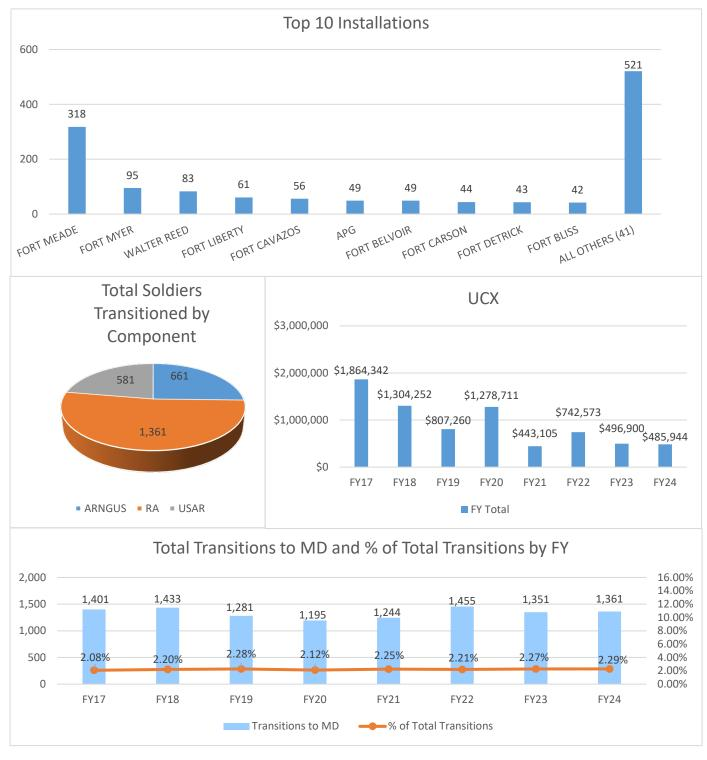






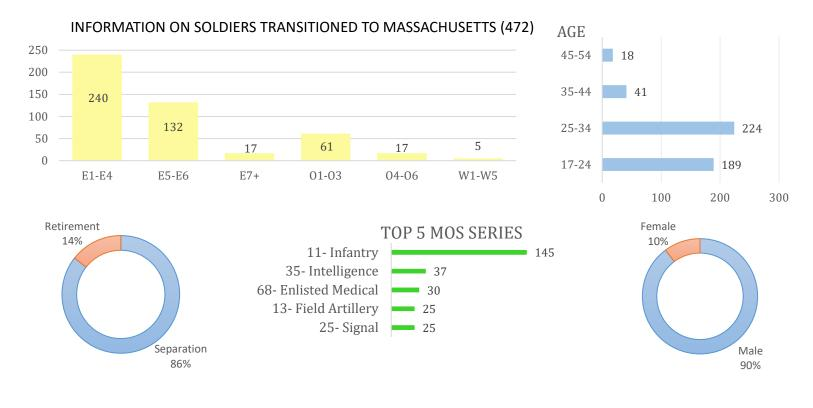
Retirement 37% TOP 5 MOS SERIES 35- Intelligence 11- Infantry 25- Signal 68- Enlisted Medical 92- Quartermaster 83

Information on Soldiers Transitioned to Maryland (1,361)

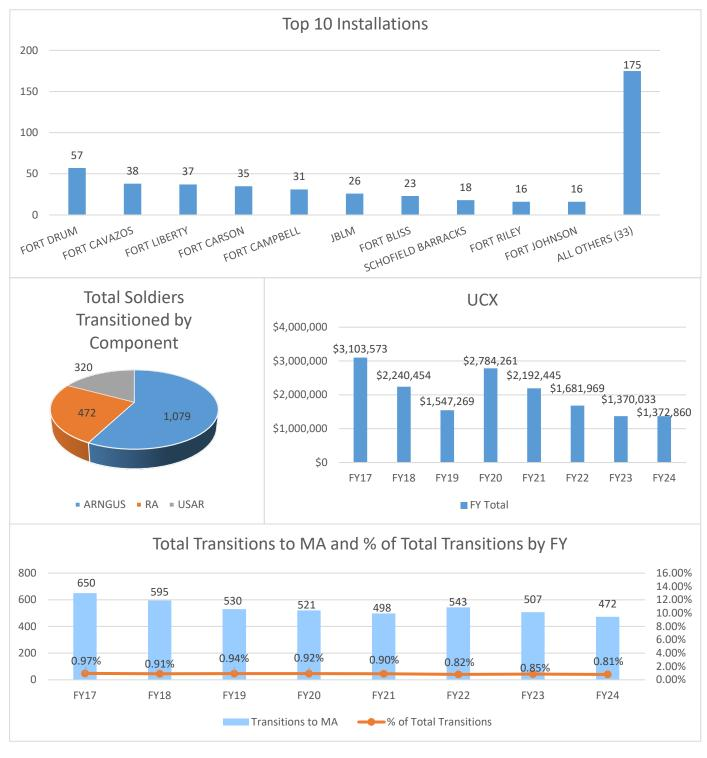


Massachusetts

FY24 Massachusetts							
Total Army Records	58,503						
Total Soldiers Entered in MA	1,027						
Total from MA Staying in MA	288		Loss of 739 Massachusettsa	ans			
Total Soldiers Transitioned to MA	472		Gain of 184 non-Massachusettsans				
Entered in MA (1,027)	Transitioned from a base in MA	0	Staying in MA	0			
	N/A		Going to another state		0		
	Transitioned from a base NOT in MA	1,027	Going to MA	288			
			Going to another state		739		
Did not enter in MA (57,476)	Transitioned from a base in MA	0	Staying in MA	0			
			Going to another state		0		
	Transitioned from a base NOT in MA	57,476	Going to MA	184			
			Going to another state		57,292		
			Total to Massachusetts	472			
			Total to another state		58,031		

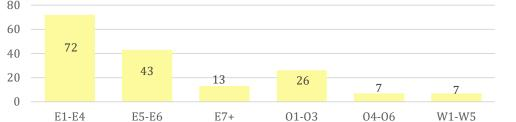


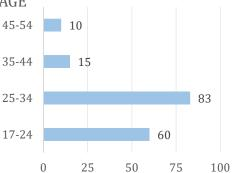
Information on Soldiers Transitioned to Massachusetts (472)




New Hampshire

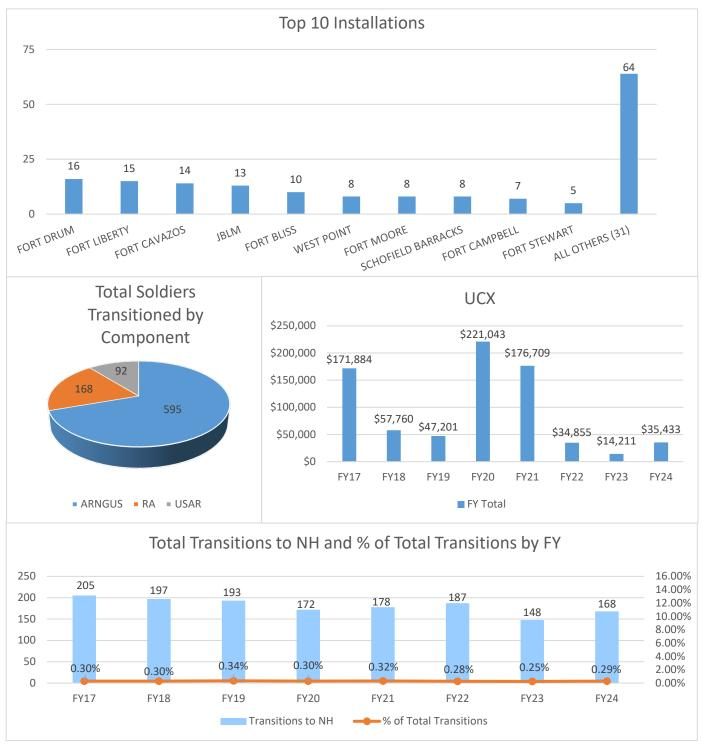
FY24 New Hampshire							
Total Army Records	58,503						
Total Soldiers Entered in NH	33						
Total from NH Staying in NH	11		Loss of 22 New Hampshirite	es			
Total Soldiers Transitioned to NH	168		Gain of 157 non-New Hampshirites				
Entered in NH (33)	Transitioned from a base in NH	0	Staying in NH	0			
	NA		Going to another state		0		
	Transitioned from a base NOT in NH	33	Going to NH	11			
			Going to another state		22		
Did not enter in NH (58,470)	Transitioned from a base in NH	0	Staying in NH	0			
			Going to another state		0		
	Transitioned from a base NOT in NH	58,470	Going to NH	157			
			Going to another state		58,313		
			Total to New Hampshire	168			
			Total to another state		58,335		
INFORMATION ON SOLE	DIERS TRANSITIONED TO NEW HAMP	SHIRE (16	58) ^{AGE}				
			45-54 10				
80							







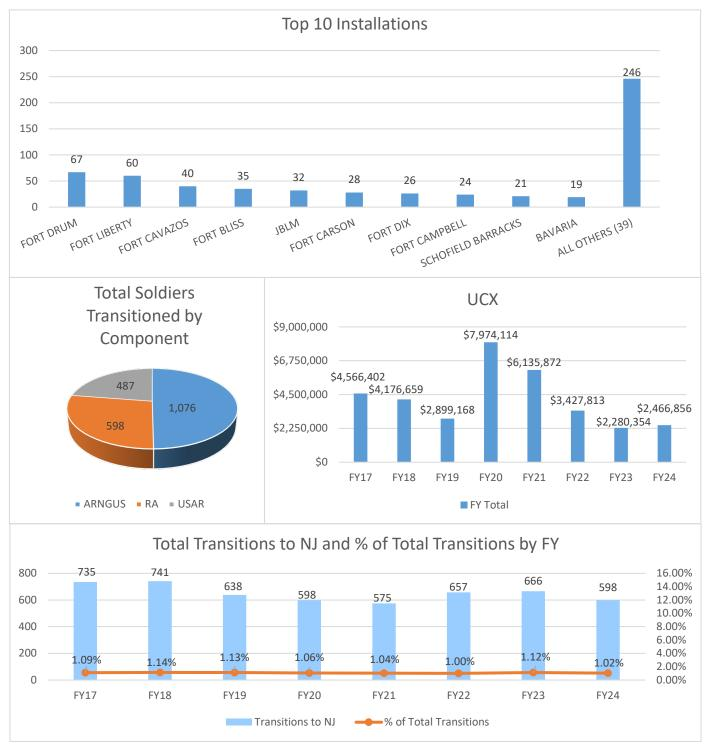
Information on Soldiers Transitioned to New Hampshire (168)



New Jersey

Total Arr Total Sol Total fro	w Jersey my Records Idiers Enter om NJ Stayir Idiers Trans	ed in NJ				503 887 274 598		New Jersey I non-New J		
Entered	in NJ (887)		Transiti Fort Dix	oned from a 5(2/3)	base in NJ	5	Staying in N Going to ar	NJ Nother state	2	3
				Transitioned from a base NOT in NJ		IJ 882	Going to N. Going to ar	l nother state	272	610
Did not o	enter in NJ	(57,616)		oned from a oned from a	base in NJ base NOT in N	69 IJ 57,547	Staying in NJ Going to another state Going to NJ Going to another state Total to New Jersey Total to another state		300	45 57,247 57,905
300 — 200 — 100 —	INFORMA		DIERS TRA	NSITIONED	TO NEW JER	SEY (598)	AGE 55+ 1 45-54 35-44 25-34	23 64		310
0 —			47	70	25	3	17-24		200	
Retireme 19%	E1-E4	E5-E6 Separation 81%	91- Fi	01-03 11- Infantry uartermaster eld Mechanic 25- Signal 'ield Artillery	4	- 53 49 0	0 119	100 20 Female 15%	00 300	400 Male 85%

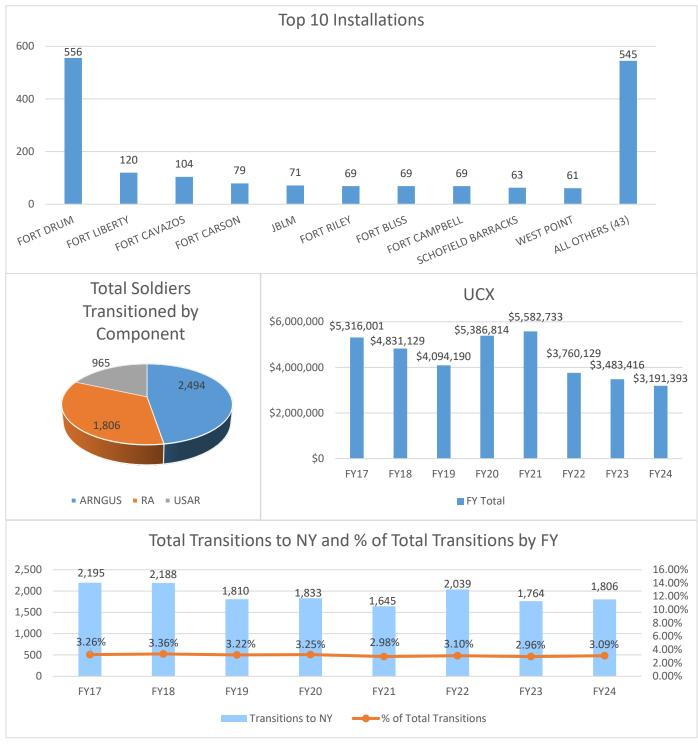
Information on Soldiers Transitioned to New Jersey (598)



New York

FY24 Nev Total Arm Total Solo Total fror Total Solo	ny Rec diers E m NY S	cords Entere Stayin					58,503 3,799 1,136 1,806					Yorkers ew York		
Entered i	in NY ((3,799	9)	Fort D	tioned from rum 287(19 Point 57(21,	1/96)	NY	344	Staying in NY Going to another state			212	132	
				Transi	tioned from	a base NC	DT in NY	3,455	Going Going		other s	tate	924	2,531
Did not e	enter i	n NY ((54,704)	Transit	tioned from	a base in	NY	2,246	Stayin	-			405	1 0 4 4
				Transit	tioned from	a base NC	DT in NY	52,458	Going to another state Going to NY Going to another state				265	1,841
									-		other s w York		1,806	52,193
									Total	to and	other st	ate		56,697
 1,000 750	_		ON ON SOLI	DIERS TF	RANSITION	ED TO NE	W YORK (1,806)	4	GE 55+ 45-54 35-44	8	310		
500	9	26								25-34		010		812
250	-		504	148	130	65	1	32		17-24			599	
0	E1	-E4	E5-E6	E7+	01-03	04-06	07+	W1-W	/5		0 2	250 5	00 75	0 1,000
Retiren 24%			Separation 76%		92- Quart 91- Field 12- F	- Infantry ermaster	TOP 5 M		IES 201	:		emale 17%		Male 83%

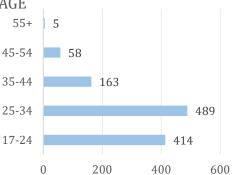
Information on Soldiers Transitioned to New York (1,806)

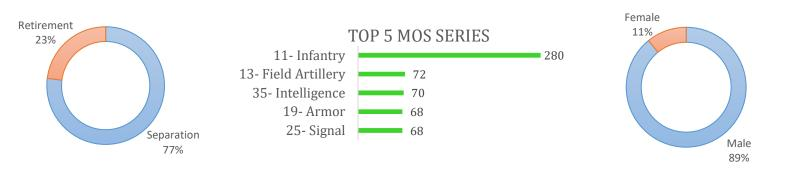


Pennsylvania

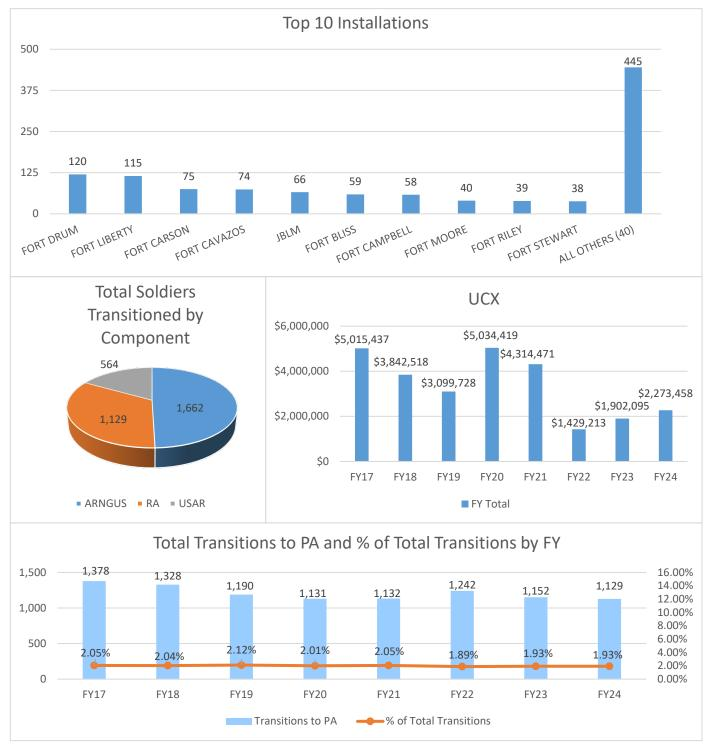
FY24 Pennsylvania				
Total Army Records	54	8,503		
Total Soldiers Entered in PA		1,191		
Total from PA Staying in PA		535	Loss of 656 Pennsylva	anians
Total Soldiers Transitioned to PA		1,129	Gain of 594 non-Pen	nsylvanians
Entered in PA (1,191)	Transitioned from a base in PA	11	Staying in PA	10
	Carlisle Barracks 11(10/1)		Going to another state	1
	Transitioned from a base NOT in PA	1,180	Going to PA	525
			Going to another state	655
Did not enter in PA (57,312)	Transitioned from a base in PA	51	Staying in PA	26
			Going to another state	25
	Transitioned from a base NOT in PA	57,261	Going to PA	568
			Going to another state	56,693
			Total to Pennsylvania	1,129
			Total to another state	57,374
	DIERS TRANSITIONED TO PENNSYLV	ANIIA (1.10	AGE	
	DIERS TRANSITIONED TO PENNISTER		55+ 5	
000			45-54 58	





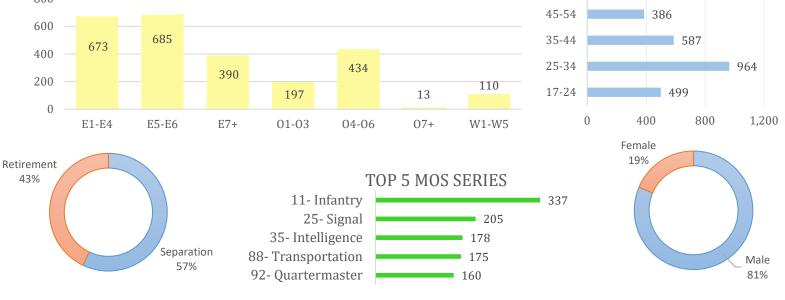


Information on Soldiers Transitioned to Pennsylvania (1,129)

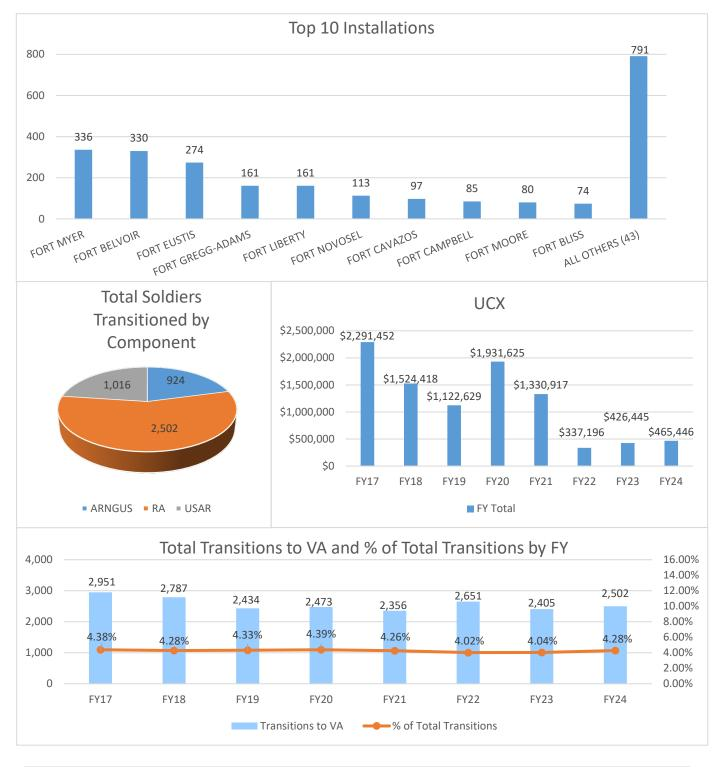


Virginia

FY24 Virginia					
Total Army Records	58,503				
Total Soldiers Entered in VA		1,540			
Total from VA Staying in VA		627	Loss of 913 Virginia		
Total Soldiers Transitioned to VA		2,502	Gain of 1,875 non-Virginians		
Entered in VA (1,540)	Transitioned from a base in VA	163	Staying in VA	126	
	Fort Belvoir 49(36/13)		Going to another state		37
	Fort Eustis 44(39/5)		-		
	Fort Myer 38(23/15)				
	Fort Gregg-Adams 32(28/4)				
	Transitioned from a base NOT in VA	1,377	Going to VA	501	
		1,577	Going to another state	501	876
			Comp to another state		0/0
Did not enter in VA (56,963)	Transitioned from a base in VA	2,090	Staying in VA	975	
			Going to another state		1,115
	Transitioned from a base NOT in VA	54,873	Going to VA	900	
		,	Going to another state		53,973
			Total to Virginia	2,502	/
			Total to another state	_,	56,001
					30,001
			AGE		
INFORMATION ON SOLDIERS TRANSITIONED TO VIRGIN		(2,502)	55+ 66		
800				207	
600 —			45-54	386	
673 685			35-44	587	



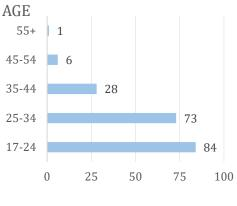
Information on Soldiers Transitioned to Virginia (2,502)

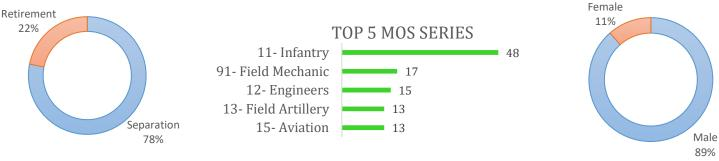


West Virginia

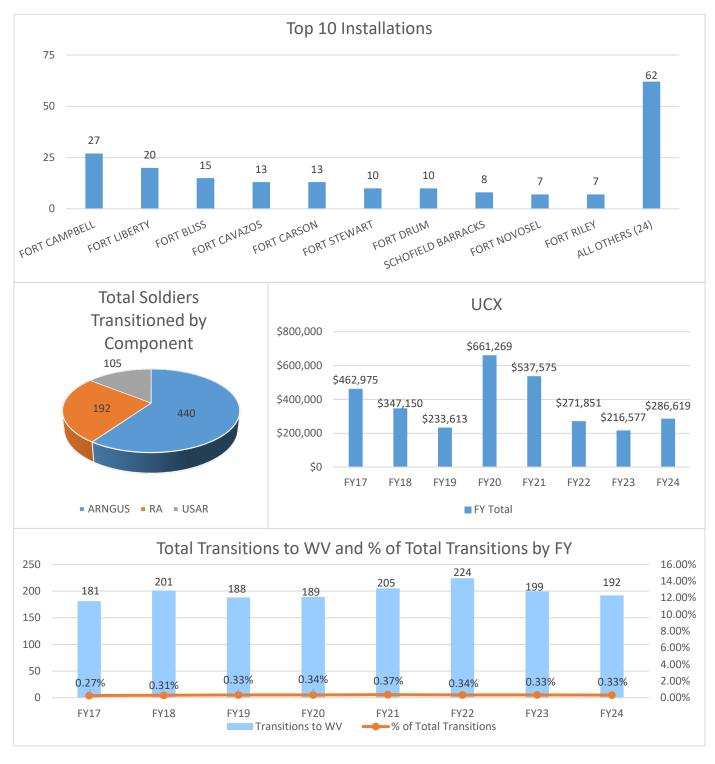
FY24 West Virginia					
Total Army Records	58,503				
Total Soldiers Entered in WV	346				
Total from WV Staying in WV	80		Loss of 266 West Virginians		
Total Soldiers Transitioned to WV	192		Gain of 112 non-West Virginians		
Entered in WV (346)	Transitioned from a base in WV	0	Staying in WV	0	
	N/A		Going to another state		0
	Transitioned from a base NOT in WV	346	Going to WV	80	
			Going to another state		266
Did not enter in WV (58,157)	Transitioned from a base in WV	0	Staying in WV	0	
			Going to another state		0
	Transitioned from a base NOT in WV	58,157	Going to WV	112	
			Going to another state		58 <i>,</i> 045
			Total to West Virginia	192	
			Total to another state		58,311







Information on Soldiers Transitioned to West Virginia (192)



Contact/ Company Information

Joseph Prestigiacomo Senior Analyst Tanya Wright Junior Analyst

U.S. Army Soldier for Life 251 18th Street South, Arlington, VA 22202 Tel (703) 545-2637 Email: usarmysoldierforlife@army.mil https://soldierforlife.army.mil/Transitioned-Soldier-Analytics



