SFL TRANSITION NATIONAL OVERVIEW PACKET

2022

Final Draft 27 Jan 2023





Contents

Introduction	5
Western Region	6
Alaska	7
Information on Soldiers Transitioned to Alaska (494)	8
Arizona	9
Information on Soldiers Transitioned to Arizona (1,391)	10
California	11
Information on Soldiers Transitioned to California (4,227)	12
Colorado	13
Information on Soldiers Transitioned to Colorado (2,644)	14
Hawaii	15
Information on Soldiers Transitioned to Hawaii (719)	16
Idaho	17
Information on Soldiers Transitioned to Idaho (303)	18
Montana	19
Information on Soldiers Transitioned to Montana (175)	20
New Mexico	21
Information on Soldiers Transitioned to New Mexico (360)	22
Nevada	23
Information on Soldiers Transitioned to Nevada (463)	24
Oregon	25
Information on Soldiers Transitioned to Oregon (477)	26
Utah	27
Information on Soldiers Transitioned to Utah (328)	28
Washington	29
Information on Soldiers Transitioned to Washington (2,492)	30

Midwestern Region	31
Illinois	33
Information on Soldiers Transitioned to Illinois (1,223)	34
Indiana	35
Information on Soldiers Transitioned to Indiana (871)	36
Iowa	37
Information on Soldiers Transitioned to Iowa (326)	38
Kansas	39
Information on Soldiers Transitioned to Kansas (979)	40
Kentucky	41
Information on Soldiers Transitioned to Kentucky (1,163)	42
Michigan	43
Information on Soldiers Transitioned to Michigan (951)	44
Minnesota	45
Information on Soldiers Transitioned to Minnesota (421)	46
Missouri	47
Information on Soldiers Transitioned to Missouri (1,075)	48
Nebraska	49
Information on Soldiers Transitioned to Nebraska (200)	50
Ohio	51
Information on Soldiers Transitioned to Ohio (1,409)	52
South Dakota	53
Information on Soldiers Transitioned to South Dakota (104)	54
Tennessee	55
Information on Soldiers Transitioned to Tennessee (2,670)	56
Wisconsin	57
Information on Soldiers Transitioned to Wisconsin (581)	
Northeast Region	59

Connecticut	61
Information on Soldiers Transitioned to Connecticut (305)	62
Delaware	63
Information on Soldiers Transitioned to Delaware (110)	64
Maine	65
Information on Soldiers Transitioned to Maine (160)	66
Maryland	67
Information on Soldiers Transitioned to Maryland (1,455)	68
Massachusetts	69
Information on Soldiers Transitioned to Massachusetts (543)	70
New Hampshire	71
Information on Soldiers Transitioned to New Hampshire (187)	72
New Jersey	73
Information on Soldiers Transitioned to New Jersey (657)	74
New York	75
Information on Soldiers Transitioned to New York (2,039)	76
Pennsylvania	77
Information on Soldiers Transitioned to Pennsylvania (1,242)	78
Virginia	79
Information on Soldiers Transitioned to Virginia (2,651)	80
West Virginia	81
Information on Soldiers Transitioned to West Virginia (224)	82
Southern Region	83
Alabama	
Information on Soldiers Transitioned to Alabama (1,475)	86
Arkansas	87
Information on Soldiers Transitioned to Arkansas (373)	88
Florida	89

Information on Soldiers Transitioned to Florida (3,738)	90
Georgia	91
Information on Soldiers Transitioned to Georgia (3,412)	92
Louisiana	93
Information on Soldiers Transitioned to Louisiana (640)	94
Mississippi	95
Information on Soldiers Transitioned to Mississippi (338)	96
North Carolina	97
Information on Soldiers Transitioned to North Carolina (3,525)	98
Oklahoma	99
Information on Soldiers Transitioned to Oklahoma (857)	100
South Carolina	101
Information on Soldiers Transitioned to South Carolina (1,202)	102
Texas	103
Information on Soldiers Transitioned to Texas (10,473)	104
Contact/ Company Information	105

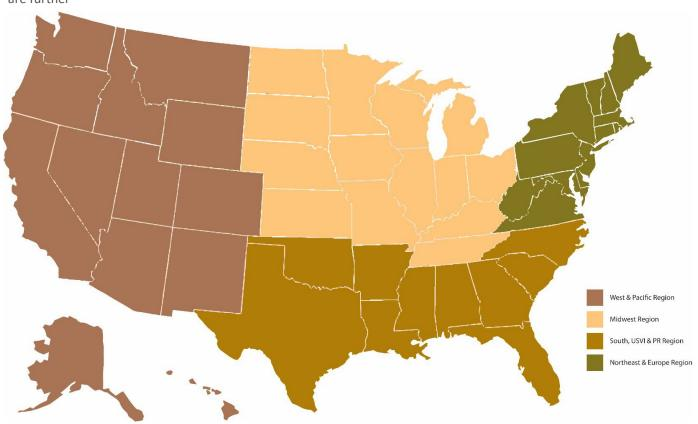
Introduction

SOLDIER FOR LIFE

Every year, roughly 62,000 Soldiers transition out of the Army*. In order to better serve this population, the Soldier for Life Analytics and Research team conducts a thorough investigation on the demographics of those that transitioned back into the civilian population, state by state. While we cannot know with exact certainty the number of Soldiers in our sampling that relocated to, or remained in, these areas, this is currently the best tool we have to speculate about the population and location for post service residency. In addition to assessing where Soldiers planned on residing after service, we simultaneously evaluated where they entered from. Each state overview is broken down by how many Soldiers entered service from that state, how many stated an intent to return/stay in that state, and how many non-state natives planned on making that state their home. The data are further

broken down by those individuals who transitioned from an installation within the state and those who transitioned from another state. Demographics are also provided on the bottom of each page for all Soldiers who planned on going to or staying in the state. All data presented in the following analysis is derived strictly from transitioned Soldiers' DD-214s, which is populated from the Army's TRANSPROC system. Data pulled spans the 2022 fiscal year (FY22).

It is important to note that this review may not include all states if there is a low sample size and less than 100 soldiers that transitioned to that state.



^{*}Transition data only includes Soldiers within the Army's Active component and does account for National Guard or Reservists.

FY21 WEST

Western Region

West Director
MAJ Raymond Willson
West Deputy Director
MSG Melody Pavur

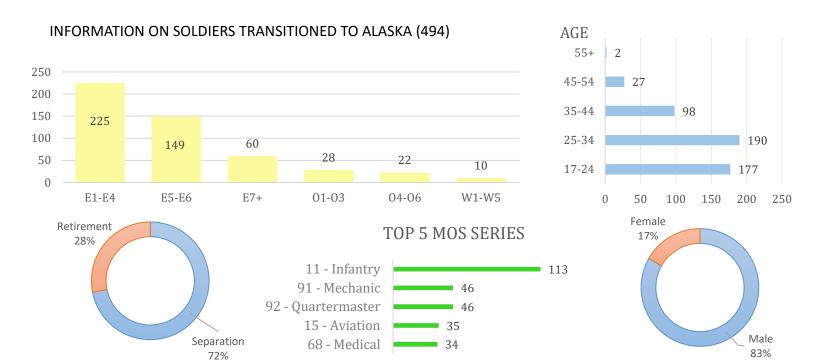


Alaska

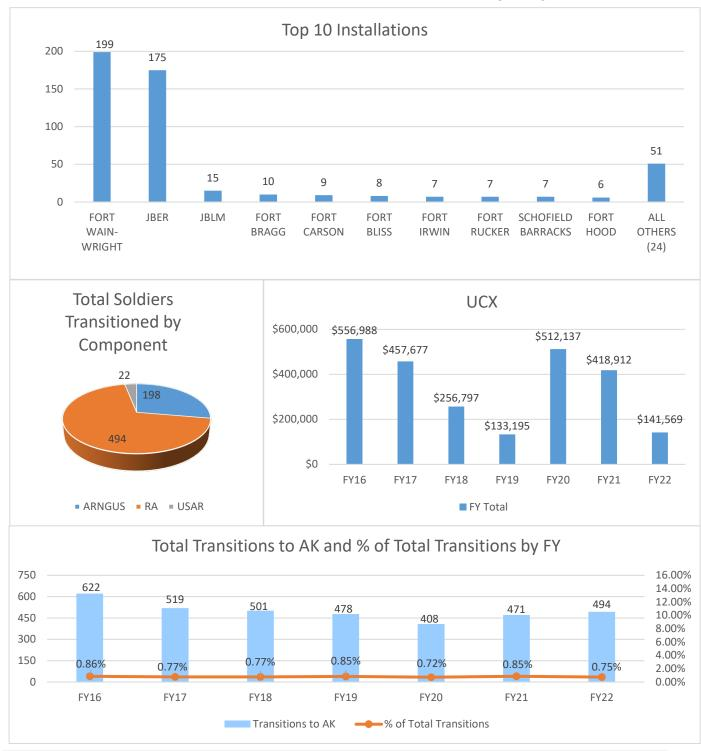
FY22	ΑΙ	laska	

Total Army Records	65,864	
Total Soldiers Entered in AK	166	
Total from AK staying in AK	62	Loss of 104 Alaskans
Total Soldiers Transitioned to AK	494	Gain of 432 non-Alaskans

Entered in AK (166)	Transitioned from a base in AK	25	Staying in AK	15	
	Fort Wainwright 13(8/5)		Going to another state		10
	JB ELMENDORF-RICHARDSON 12(7/5)				
	Transitioned from a base NOT in AK	141	Going to AK	47	
			Going to another state		94
Did not enter in AK (65,698)	Transitioned from a base in AK	1,629	Staying in AK	359	
			Going to another state		1,270
	Transitioned from a base NOT in AK	64,069	Going to AK	73	
			Going to another state		63,996
			Total to Alaska	494	
			Total to another state		65,370



Information on Soldiers Transitioned to Alaska (494)

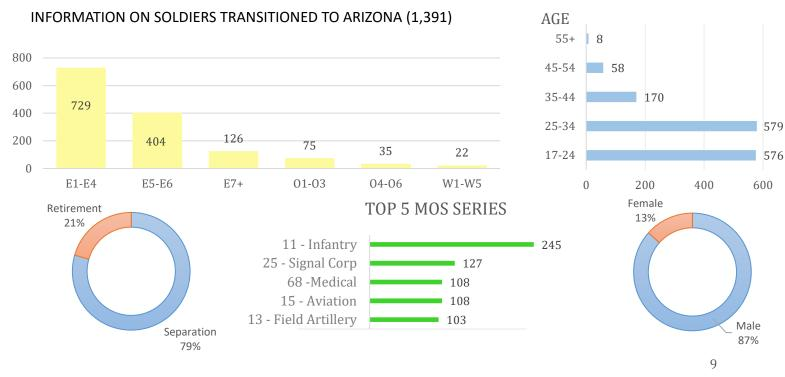


Arizona

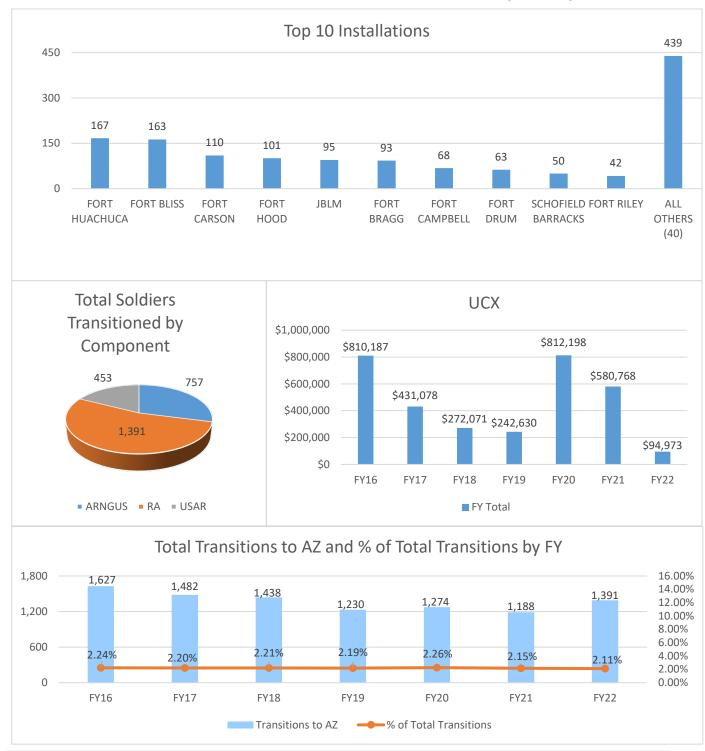
FY22 Arizona

Total Army Records	65,864	
Total Soldiers Entered in AZ	1,574	
Total from AZ staying in AZ	839	Loss of 735 Arizonans
Total Soldiers Transitioned to AZ	1,391	Gain of 552 non-Arizonans

Total Solaicis Transitionica to I	1,	551	Guill Of 332 Hoff Affizonial	13	
Entered in AZ (1,574)	Transitioned from a base in AZ	36	Staying in AZ	26	
	Fort Huachuca 36(26/10)		Going to another state		10
	Transitioned from a base NOT in AZ	1,538	Going to AZ	813	
			Going to another state		725
Did not enter in AZ (64,290)	Transitioned from a base in AZ	360	Staying in AZ	141	
			Going to another state		219
	Transitioned from a base NOT in AZ	63,930	Going to AZ	411	
			Going to another state		63,519
			Total to Arizona	1,391	
			Total to another state		64,473



Information on Soldiers Transitioned to Arizona (1,391)



California

FY22	Cal	lifo	rnia
------	-----	------	------

Total Army Records

Total Soldiers Entered in CA

Total from CA staying in CA		3,601	Loss of 3,137 Californians		
Total Soldiers Transitioned to	CA	4,227	Gain of 626 non-Californians		
Entered in CA (6,738)	Transitioned from a base in CA	252	Staying in CA	213	
	Fort Irwin 225(191/34)		Going to another state		39
	Presidio of Monterey 27(22/5)				
	Transitioned from a base NOT in	n CA 6,486	Going to CA Going to another state	3,388	3,098
Did not enter in CA (59,126)	Transitioned from a base in CA	680	Staying in CA	124	

65,864

6,738

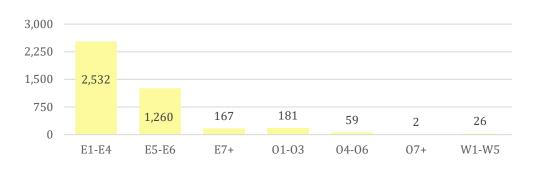
Going to another state

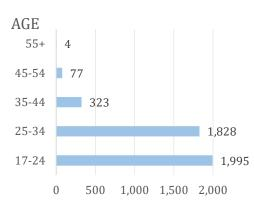
Transitioned from a base NOT in CA 58,446 Going to CA

Going to CA 502
Going to another state 57,944

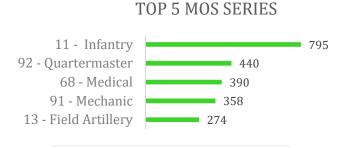
Total to California 4,227
Total to another state 61,637

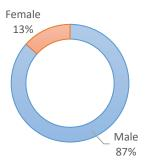
INFORMATION ON SOLDIERS TRANSITIONED TO CALIFORNIA (4,227)







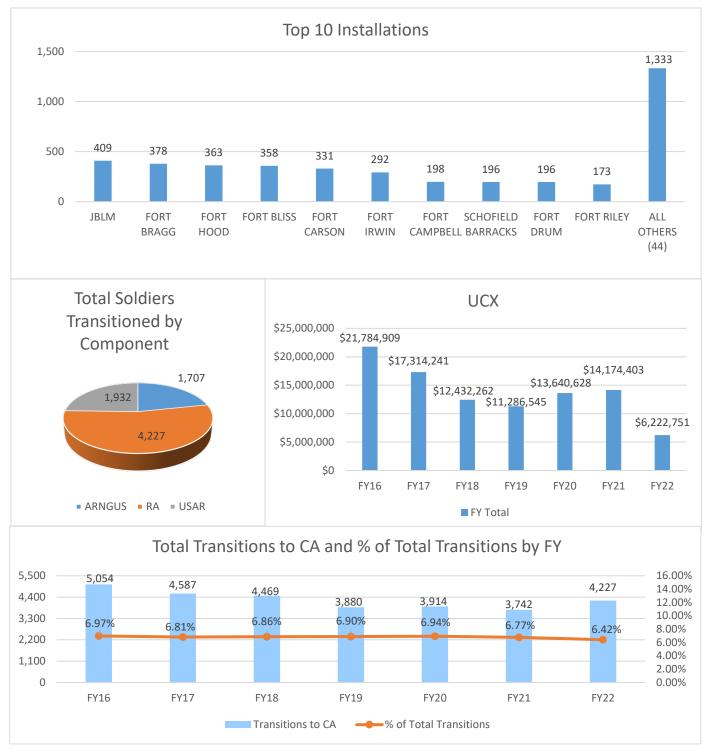




556

11

Information on Soldiers Transitioned to California (4,227)



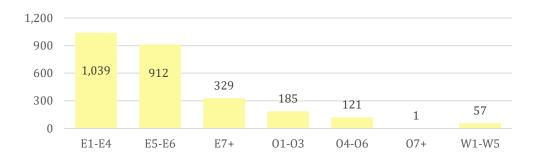
Colorado

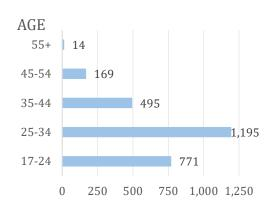
EV22	$C \cap$	lora	do.

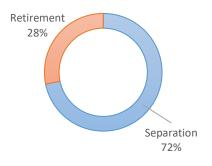
Total Army Records	65,864	
Total Soldiers Entered in CO	1,113	
Total from CO staying in CO	583	Loss of 530 Coloradans
Total Soldiers Transitioned to CO	2,644	Gain of 2,061 non-Coloradans

Entered in CO (1,113)	Transitioned from a base in CO Fort Carson 229(188/41)	229	Staying in CO Going to another state	188	41
	Transitioned from a base NOT in CO	884	Going to CO Going to another state	395	489
Did not enter in CO (64,751)	Transitioned from a base in CO	4,537	Staying in CO Going to another state	1,574	2,963
	Transitioned from a base NOT in CO	60,214	Going to CO Going to another state Total to Colorado	487 2,644	59,727
			Total to another state		63,220

INFORMATION ON SOLDIERS TRANSITIONED TO COLORADO (2,644)





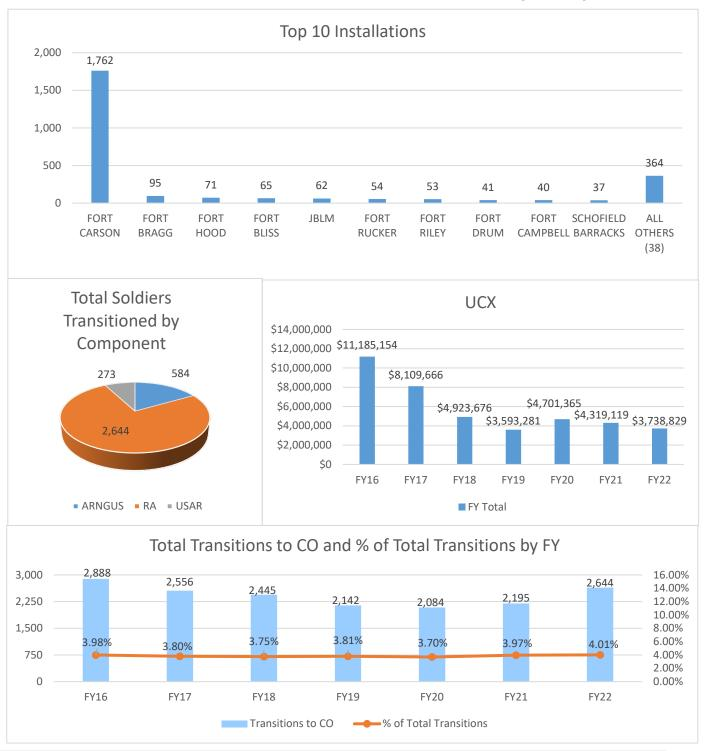




Female 16% Male 84%

13

Information on Soldiers Transitioned to Colorado (2,644)

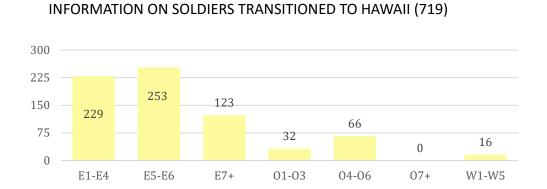


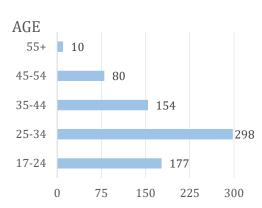
Hawaii

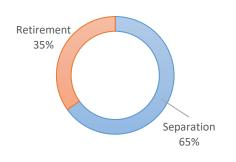
FY22 Hawaii

Total Army Records	65,864	
Total Soldiers Entered in HI	465	
Total from HI staying in HI	161	Loss of 304 Hawaiians
Total Soldiers Transitioned to HI	719	Gain of 558 non-Hawaiians

Entered in HI (465)	Transitioned from a base in HI	60	Staying in HI	50	
	Schofield Barracks 60(50/10)		Going to another state		10
	Transitioned from a base NOT in HI	405	Going to HI	111	
			Going to another state		294
Did not enter in HI (65,399)	Transitioned from a base in HI	2,212	Staying in HI	436	
			Going to another state		1,776
	Transitioned from a base NOT in HI	63,187	Going to HI	122	
			Going to another state		63,065
			Total to Hawaii	719	
			Total to another state		65,145

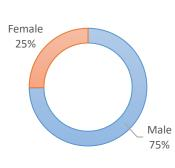






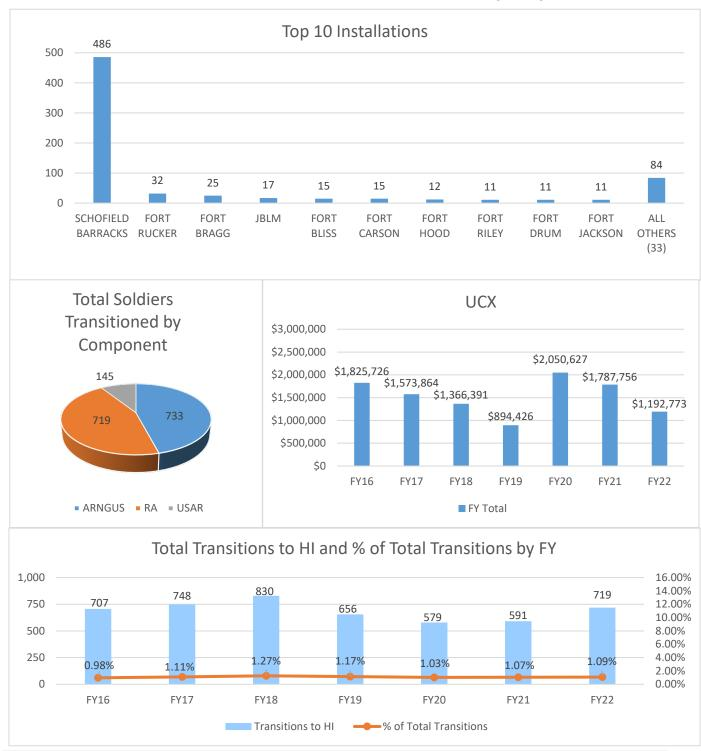


TOP 5 MOS SERIES



15

Information on Soldiers Transitioned to Hawaii (719)

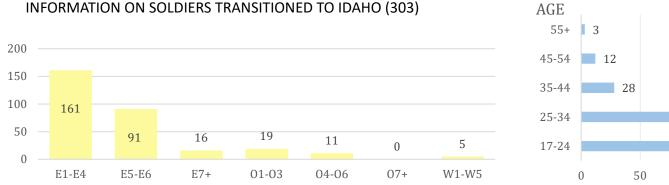


Idaho

FY22	Idaho

Total Army Records	65,864	
Total Soldiers Entered in ID	312	
Total from ID staying in ID	155	Loss of 157 Idahoans
Total Soldiers Transitioned to ID	303	Gain of 148 non-Idahoans

Entered in ID (312)	Transitioned from a base in ID	0	Staying in ID	0	
	N/A		Going to another state		0
	Transitioned from a base NOT in ID	312	Going to ID	155	
			Going to another state		157
Did not enter in ID (65,552)	Transitioned from a base in ID	0	Staying in ID	0	
			Going to another state		0
	Transitioned from a base NOT in ID	65,552	Going to ID	148	
			Going to another state		65,404
			Total to Idaho	303	
			Total to another state		65,561



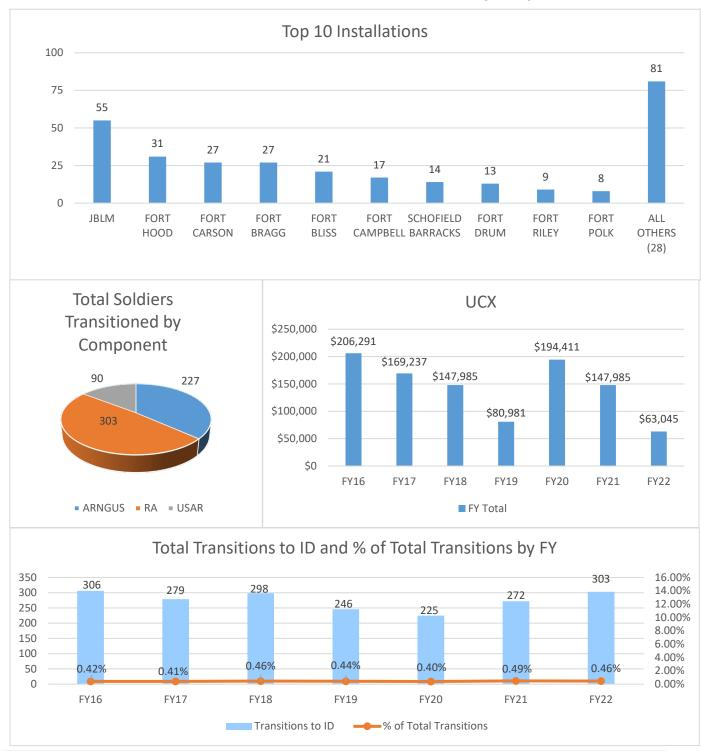


17

125

135

Information on Soldiers Transitioned to Idaho (303)

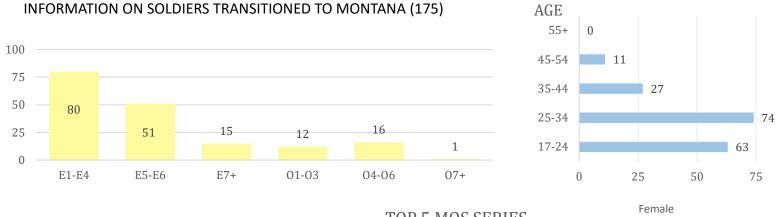


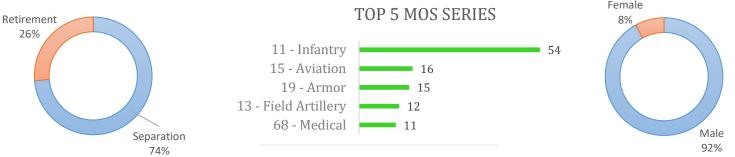
Montana

FY22	Montana	

Total Army Records	65,864	
Total Soldiers Entered in MT	288	
Total from MT staying in MT	112	Loss of 176 Montanans
Total Soldiers Transitioned to MT	175	Gain of 63 non-Montanans

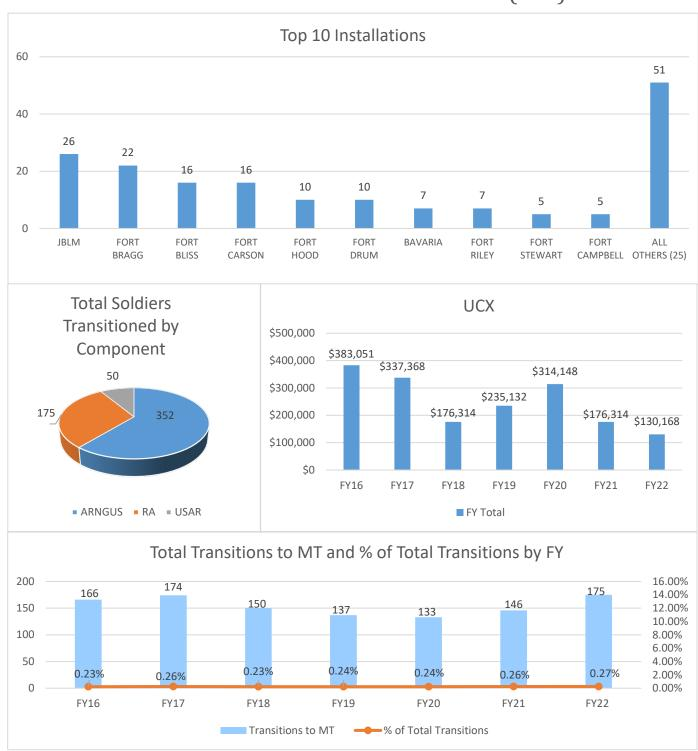
Entered in MT (288)	Transitioned from a base in MT	0	Staying in MT	0	
	N/A		Going to another state		0
	Transitioned from a base NOT in MT	288	Going to MT	112	
			Going to another state		176
Did not enter in MT (65,576)	Transitioned from a base in MT	0	Staying in MT	0	
			Going to another state		0
	Transitioned from a base NOT in MT	65,576	Going to MT	63	
			Going to another state		65,513
			Total to Montana	175	
			Total to another state		65,689





19

Information on Soldiers Transitioned to Montana (175)

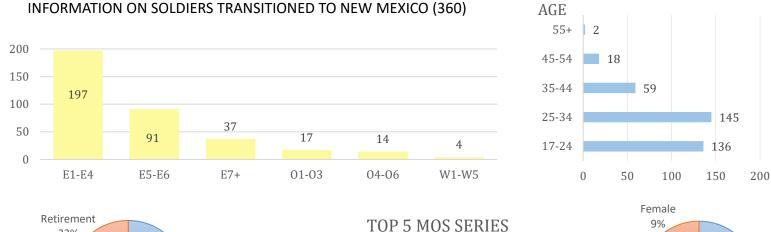


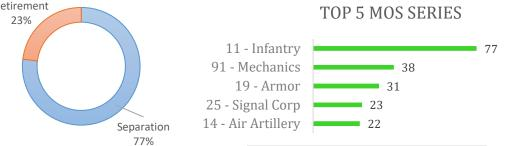
New Mexico

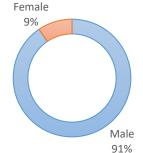
=>/00			
FY //	New	Mexico	١

Total Army Records	65,864	
Total Soldiers Entered in NM	353	
Total from NM staying in NM	170	Loss of 183 New Mexicans
Total Soldiers Transitioned to NM	360	Gain of 190 non-New Mexicans

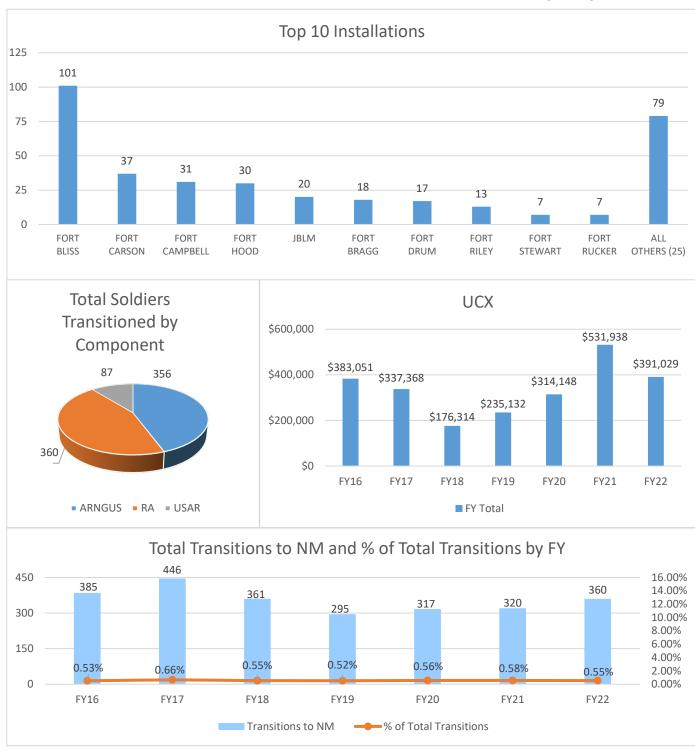
Entered in NM (353)	Transitioned from a base in NM N/A	0	Staying in NM Going to another state	0	0
	Transitioned from a base NOT in NM	353	Going to MM Going to another state	170	183
Did not enter in NM (65,511)	Transitioned from a base in NM	0	Staying in NM Going to another state	0	0
	Transitioned from a base NOT in NM	65,511	Going to NM Going to another state	190	65,321
			Total to New Mexico Total to another state	360	65,504







Information on Soldiers Transitioned to New Mexico (360)

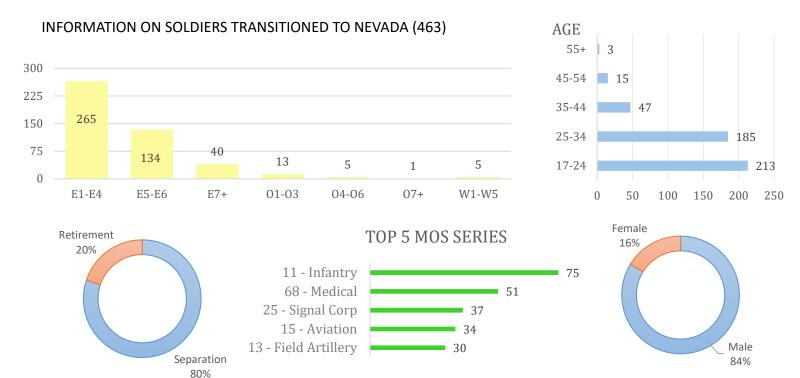


Nevada

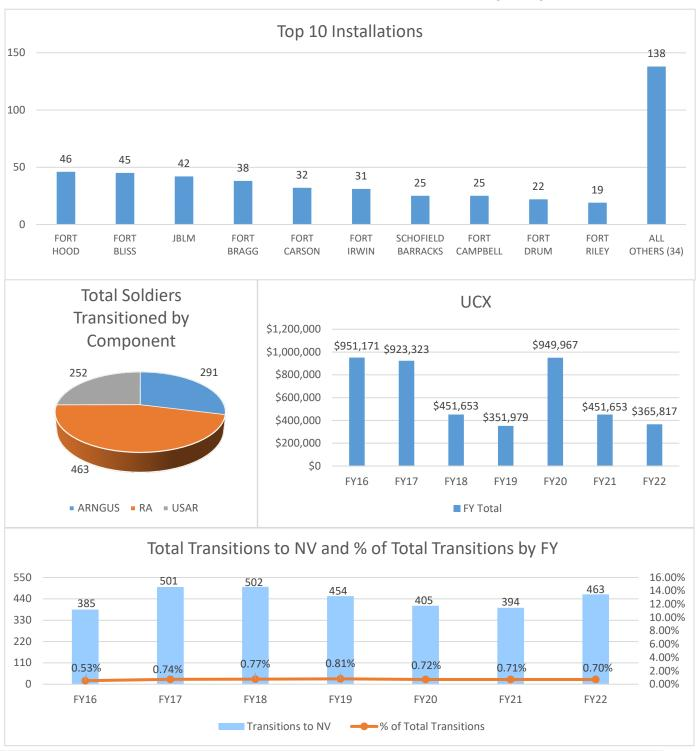
EV22	Nov	rada.

Total Army Records	65,864	
Total Soldiers Entered in NV	289	
Total from NV staying in NV	163	Loss of 126 Nevadans
Total Soldiers Transitioned to NV	463	Gain of 300 non-Nevadans

Entered in NV (289)	Transitioned from a base in NV N/A	0	Staying in NV Going to another state	0	0
			· ·		J
	Transitioned from a base NOT in NV	289	Going to NV	163	
			Going to another state		126
Did not enter in NV (65,575)	Transitioned from a base in NV	0	Staying in NV	0	
			Going to another state		0
	Transitioned from a base NOT in NV	65,575	Going to NV	300	
			Going to another state		65,275
			Going to another state Total to Nevada	463	65,275



Information on Soldiers Transitioned to Nevada (463)



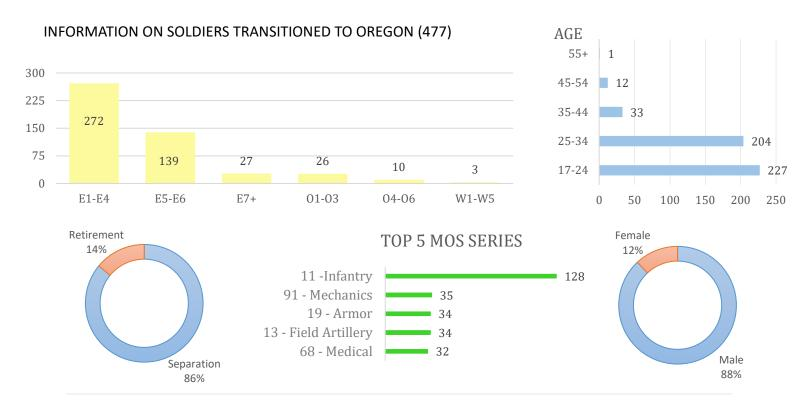
24

Oregon

FV22	Oregon

Total Army Records	65,864	
Total Soldiers Entered in OR	724	
Total from OR staying in OR	287	Loss of 437 Oregonians
Total Soldiers Transitioned to OR	477	Gain of 190 non-Oregonians

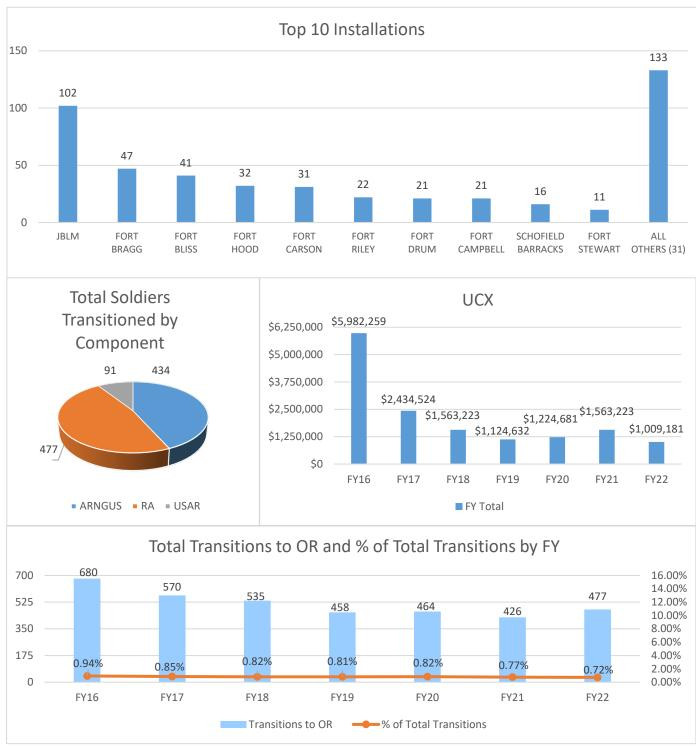
Entered in OR (724)	Transitioned from a base in OR	0	Staying in OR	0	
	N/A		Going to another state		0
	Transitioned from a base NOT in OR	724	Going to OR	287	
			Going to another state		437
Did not enter in OR (65,140)	Transitioned from a base in OR	0	Staying in OR	0	
			Going to another state		0
	Transitioned from a base NOT in OR	65,140	Going to OR	190	
			Going to another state		64,950
			Total to Oregon	477	
			Total to another state		65,387



The above table and charts contain data extracted from the annual TRANSPROC report and is filtered to show Active Component Soldiers receiving either an Honorable or an Other than Honorable General Discharge. Some of the data in the above charts contain blank fields and may not reflect the total number of Soldiers transitioned to the state.

25

Information on Soldiers Transitioned to Oregon (477)



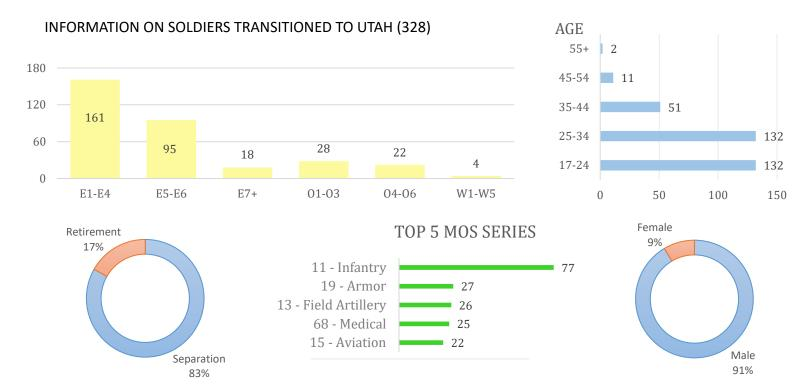
26

Utah

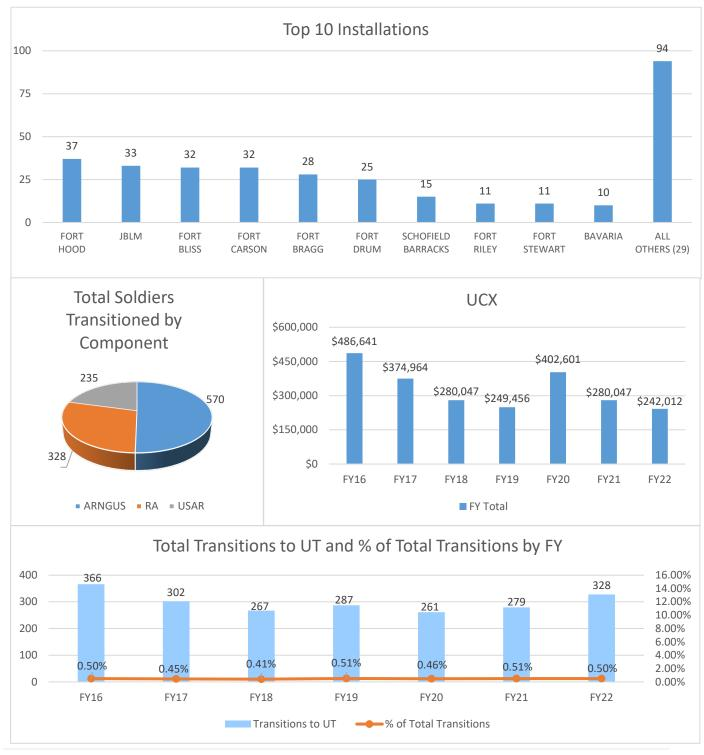
EV22	ı	Itah

Total Army Records	65,864	
Total Soldiers Entered in UT	598	
Total from UT staying in UT	204	Loss of 394 Utahans
Total Soldiers Transitioned to UT	328	Gain of 124 non-Utahans

Entered in UT (598)	Transitioned from a base in UT N/A	0	Staying In UT Going to another state	0	0
	Transitioned from a base NOT in UT	598	Going to UT Going to another state	204	394
Did not enter in UT (65,266)	Transitioned from a base in UT	0	Staying in UT Going to another state	0	0
	Transitioned from a base NOT in UT	65,266	Going to UT	124	65,142
			Going to another state Total to Utah	328	03,142
			Total to another state		65,536



Information on Soldiers Transitioned to Utah (328)



28

Washington

FY22 Washington
Total Army Records

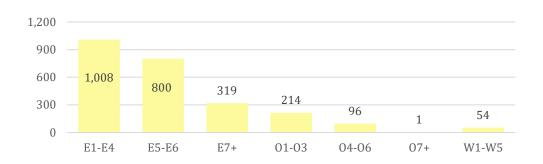
Total Soldiers Entered in WA

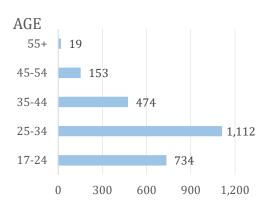
Total from WA staying in WA	608		Loss of 583 Washingtonians			
Total Soldiers Transitioned to WA 2,492			Gain of 1,884 non-Washingto			
Entered in WA (1,191)	Transitioned from a base in WA	254	Staying in WA	223		
	JB Lewis-McChord 254(223/31)		Going to another state		31	
	Transitioned from a base NOT in WA	937	Going to WA Going to another state	385	552	
Did not enter in WA (64,673)	Transitioned from a base in WA	4,235	Staying in WA Going to another state	1,418	2,817	
	Transitioned from a base NOT in WA	60,438	Going to WA	466		

65,864

1,191

INFORMATION ON SOLDIERS TRANSITIONED TO WASHINGTON (2,492)





59,972

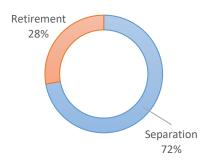
63,372

2,492

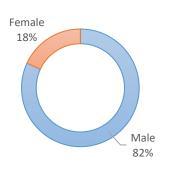
Going to another state

Total to another state

Total to Washington

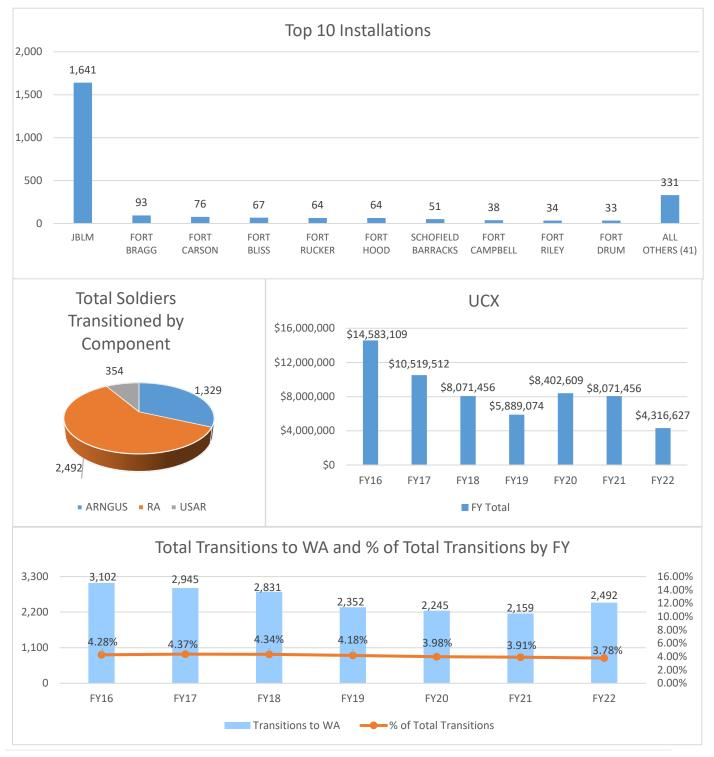






29

Information on Soldiers Transitioned to Washington (2,492)



30

Midwestern Region

Midwest Director LTC Joshua Ginn Midwest Deputy Director SFC Olajide Gamu



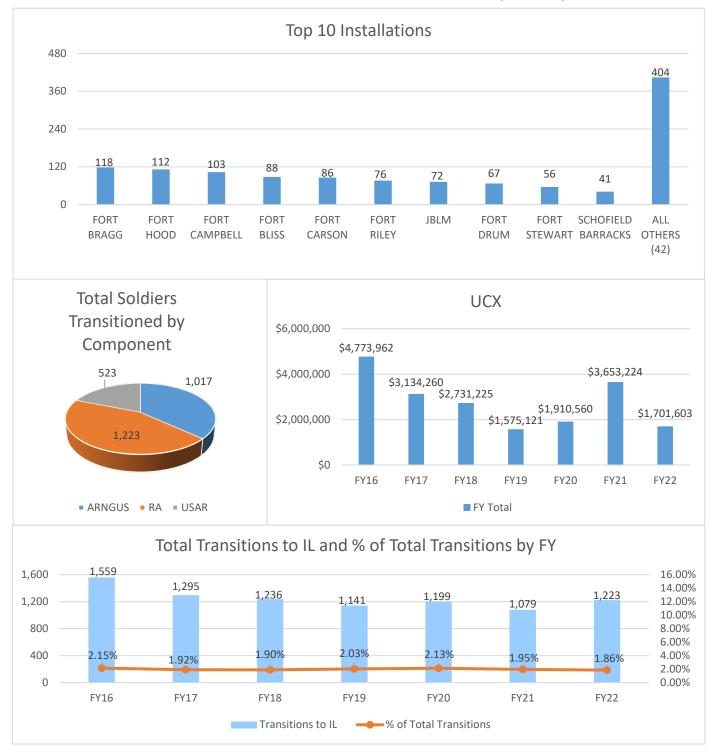
FY21 MIDWEST	
PAGE INTENTIONALLY LE	FT BLANK

Illinois

FY22 Illinois

Total Army Records 65,864 Total Soldiers Entered in IL 1,247 Total from IL staying in IL 535 Loss of 712 Illinoisans Total Soldiers Transitioned to IL 1,223 Gain of 688 non-Illinoisans Entered in IL (1,247) Transitioned from a base in IL 0 Staying in IL 0 0 N/A Going to another state Transitioned from a base NOT in IL 1,247 Going to IL 535 712 Going to another state Did not enter in IL (64,617) Transitioned from a base in IL 0 Staying in IL 0 Going to another state Transitioned from a base NOT in IL 64,617 Going to IL 688 Going to another state 63,929 **Total to Illinois** 1,223 Total to another state 64,641 **AGE** INFORMATION ON SOLDIERS TRANSITIONED TO ILLINOIS (1,223) 55+ 3 800 45-54 29 600 35-44 711 400 25-34 527 200 95 66 17-24 555 35 307 9 0 0 0 200 400 600 E1-E4 E5-E6 E7+ 01-03 04-06 07+ W1-W5 Female 11% **TOP 5 MOS SERIES** Retirement 16% 11 - Infantry 251 91 - Mechanic 126 92 - Quartermaster **112** 19 - Armor 78 Separation Male 13 - Field Artillery 84% 89%

Information on Soldiers Transitioned to Illinois (1,223)

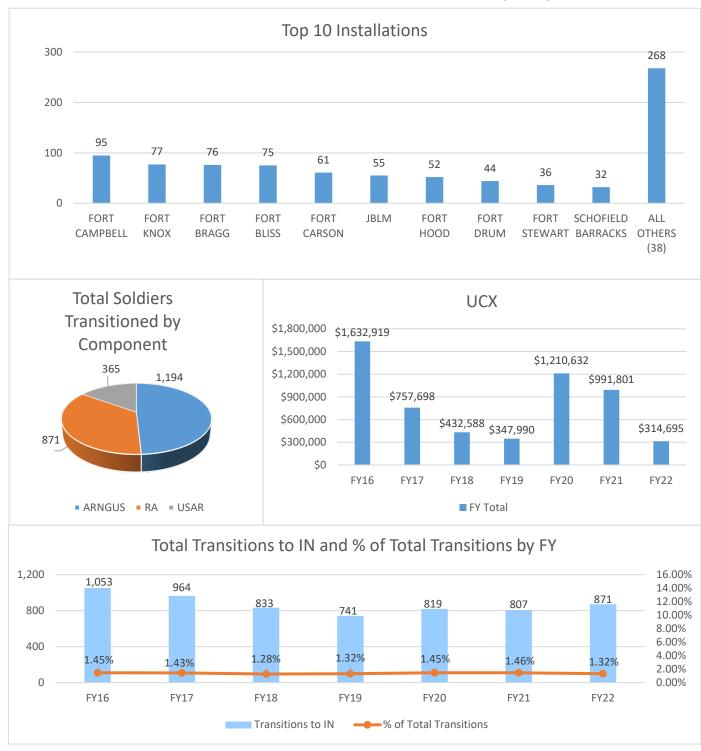


Indiana

FY22 Indiana								
Total Army Re	cords			65,864				
Total Soldiers	Entered in IN			852				
Total from IL staying in IN 478					Loss of 374 Indianans			
Total Soldiers Transitioned to IN 871				871		Gain of 393 non-Indiana	ns	
Entered in IN	(852)		ed from a base	in IN	0	Staying in IN	0	
		N/A				Going to another state		0
Did not enter in IN (65,012)		Transitioned from a base NOT in IN			852	Going to IN Going to another state	478	374
		Transitioned from a base in IN		0	Staying in IN Going to another state	0	0 0	
		Transitioned from a base NOT in IN			65,012	Going to IN	393	O
		114113161011	ed from a base		03,012	Going to another state	333	64,619
						Total to Indiana	871	,
						Total to another state		64,993
						AGE		
INFORM	ATION ON SOLI	DIERS TRAN	ISITIONED TO I	NDIANA (8	71)	55+ 4		
600 —				•		45-54 24		
						45-54 24		
400 —						35-44	110	
50!						25-34	3	317
200 —	227	76	31	22	10	18-24		416
0 — E1-F	E4 E5-E6	E7+	01-03	04-06	W1-W5		200 300 emale	400 500
Retirement				TOP S	5 MOS SE		9%	
		Separation 81%	11 - Infar 91 - Mech 19 - Ar 12 - Engir 13 - Field Artil	anic mor neer	77 71 68 66	203		Male 91%

35

Information on Soldiers Transitioned to Indiana (871)

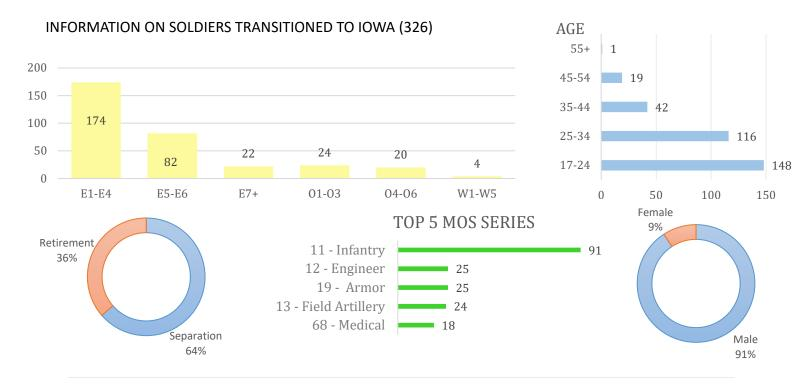


Iowa

FY22 Iowa

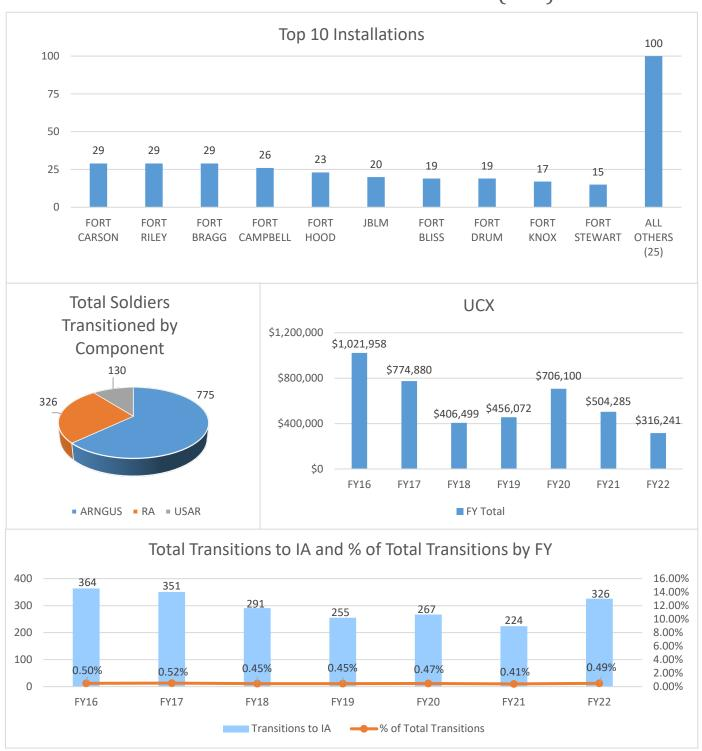
Total Army Records	65,864	
Total Soldiers Entered in IA	398	
Total from IA staying in IA	201	Loss of 197 Iowans
Total Soldiers Transitioned to IA	326	Gain of 125 non-lowans

Entered in IA (398)	Transitioned from a base in IA N/A	0	Staying in IA Going to another state	0	0
	Transitioned from a base NOT in IA	398	Going to IA Going to another state	201	197
Did not enter in IA (65,466)	Transitioned from a base in IA	0	Staying in IA Going to another state	0	0
	Transitioned from a base NOT in IA	65,466	Going to IA Going to another state	125	65,341
			Total to lowa Total to another state	326	65,538



37

Information on Soldiers Transitioned to Iowa (326)

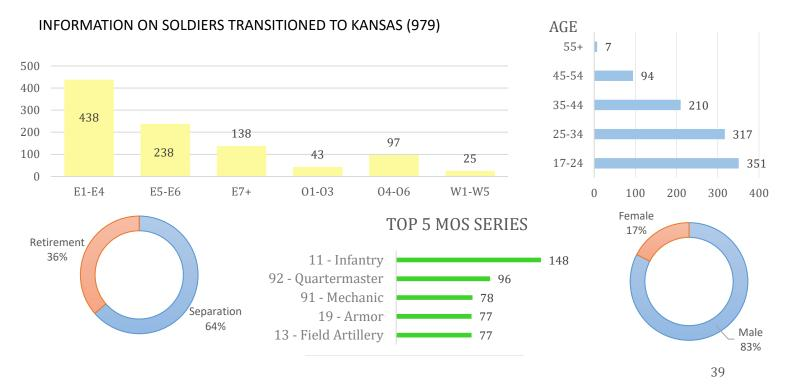


Kansas

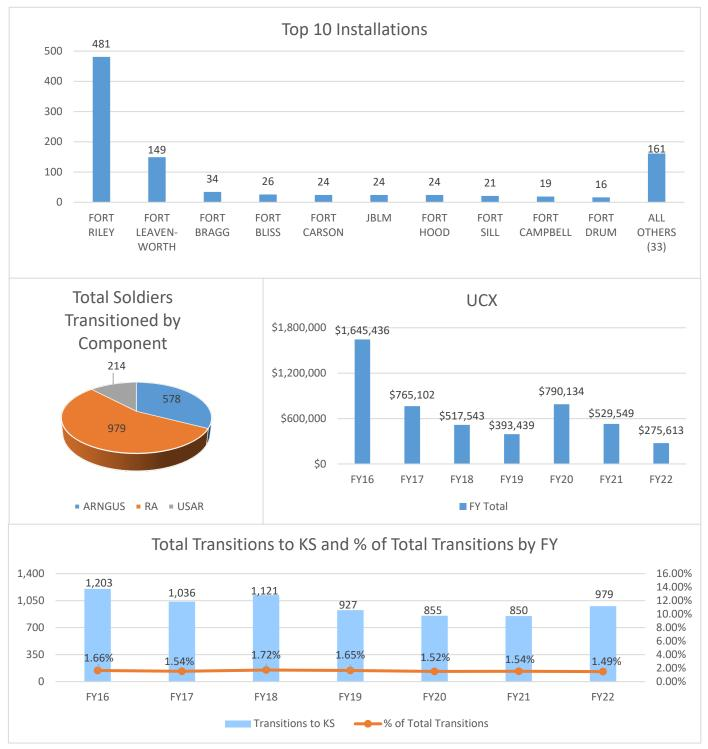
FY22	Kansas

Total Army Records	65,864	
Total Soldiers Entered in KS	87	
Total from KS staying in KS	24	Loss of 63 Kansans
Total Soldiers Transitioned to KS	979	Gain of 955 non-Kansans

Entered in KS (87)	Transitioned from a base in KS Fort Riley 9(6/3) Fort Leavenworth 4(1/3)	13	Staying in KS Going to another state	7	6
	Transitioned from a base NOT in KS	74	Going to KS Going to another state	17	57
Did not enter in KS (65,777)	Transitioned from a base in KS	2,925	Staying in KS Going to another state	623	2,302
	Transitioned from a base NOT in KS	62,852	Going to KS Going to another state	332	62,520
			Total to Kansas	979	
			Total to another state		64,885



Information on Soldiers Transitioned to Kansas (979)



Kentucky

Total Army Records

FY22 Kentucky		

Total Soldiers Entered in KY

Total from KY staying in KY

189

Loss of 523 Kentuckians

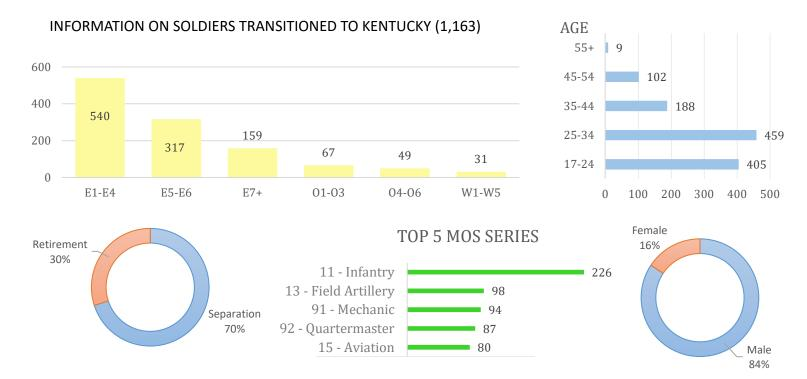
Total Soldiers Transitioning to KY

1,163

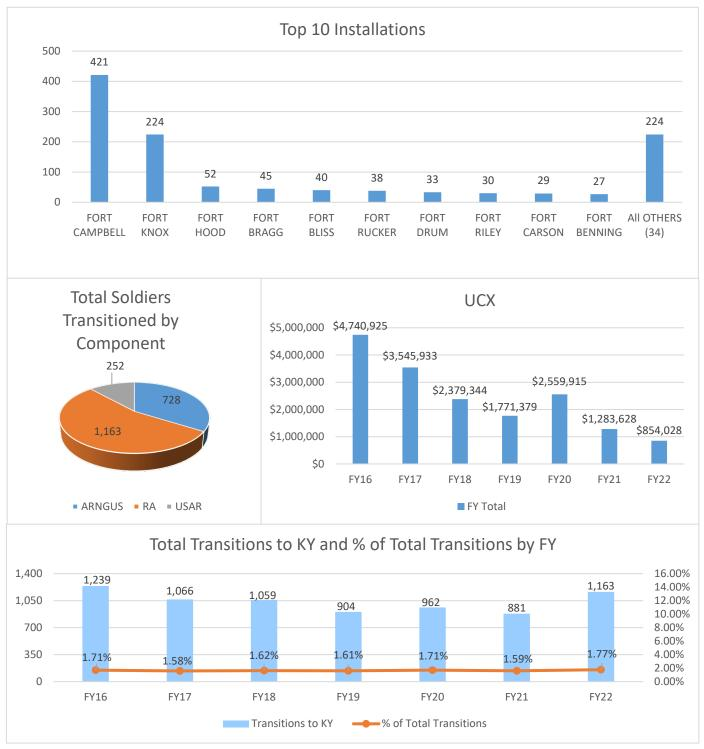
Gain of 974 non-Kentuckians

8	-,				
Entered in KY (712)	Transitioned from a base in KY	131	Staying in KY	55	
	Fort Campbell 100(36/64)		Going to another state		76
	Fort Knox 31(19/12)				
	Transitioned from a base NOT in KY	581	Going to KY	134	
			Going to another state		447
Did not enter in KY (65,152)	Transitioned from a base in KY	5,298	Staying in KY	590	
			Going to another state		4,708
	Transitioned from a base NOT in KY	59,854	Going to KY	384	
			Going to another state		59,470
			Total to Kentucky	1,163	
			Total to another state		64,701

65,864



Information on Soldiers Transitioned to Kentucky (1,163)



Michigan

FY22 Michigan **Total Army Records** 65,864 Total Soldiers Entered in MI 1,246 Total from MI staying in MI 698 Loss of 548 Michiganians Total Soldiers Transitioned to MI 951 Gain of 253 non-Michiganians Entered in MI (1,246) Transitioned from a base in MI 0 Staying in MI 0 0 N/A Going to another state Transitioned from a base NOT in MI 1,246 Going to MI 698 548 Going to another state Did not enter in MI (64,618) Transitioned from a base in MI 0 Staying in MI 0 0 Going to another state Transitioned from a base NOT in MI 64,618 Going to MI 253 64,365 Going to another state **Total to Michigan** 951 Total to another state 64,913 AGE INFORMATION ON SOLDIERS TRANSITIONED TO MICHIGAN (951) 55+ 3 500 400 45-54 300 478 35-44 135 200 284 86 25-34 392 100 51 40 12 0 17-24 385 E1-E4 E5-E6 01-03 E7+ 04-06 W1-W5 0 100 200 300 400 **TOP 5 MOS SERIES** Female 10% Retirement 11 - Infantry 233 21% 12 - Engineer 13 - Field Artillery 72 91 - Mechanic 72

43

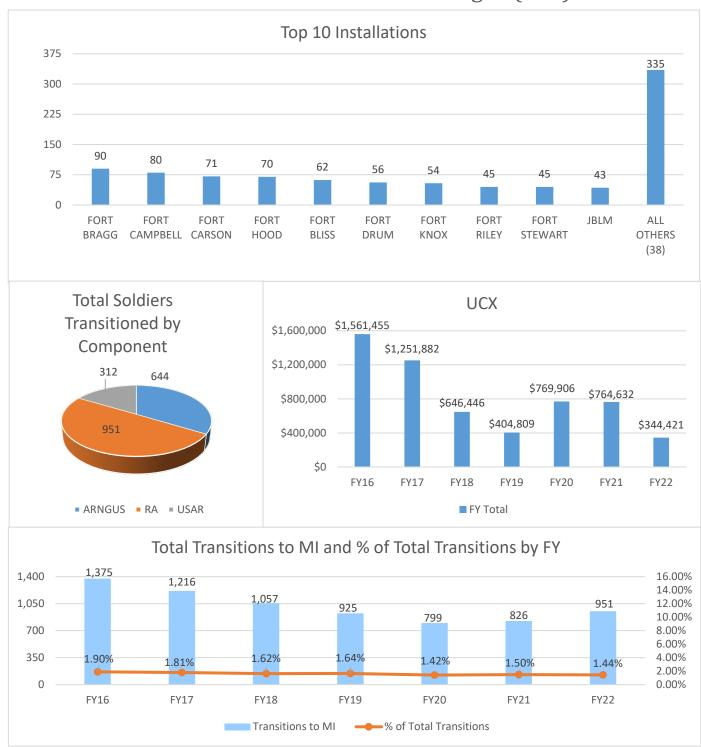
Male 90%

The above table and charts contain data extracted from the annual TRANSPROC report and is filtered to show Active Component Soldiers receiving either an Honorable or an Other than Honorable General Discharge. Some of the data in the above charts contain blank fields and may not reflect the total number of Soldiers transitioned to the state

19 - Armor

Separation 79%

Information on Soldiers Transitioned to Michigan (951)

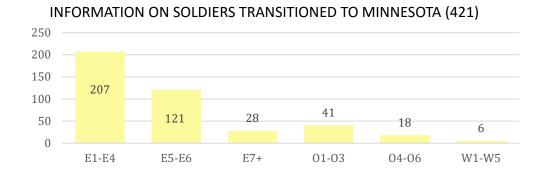


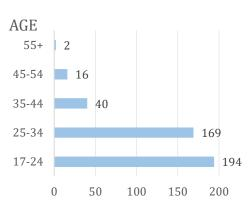
Minnesota

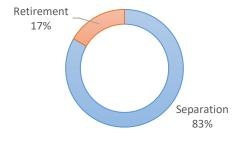
EV22	Minnesota	
FY//	IVIINNESOTA	

Total Army Records	65,864	
Total Soldiers Entered in MN	499	
Total from MN staying in MN	251	Loss of 248 Minnesotans
Total Soldiers Transitioned to MN	421	Gain of 170 non-Minnesotans

Entered in MN (499)	Transitioned from a base in MN N/A	0	Staying in MN Going to another state	0	0
	Transitioned from a base NOT in MN	499	Going to MN Going to another state	251	248
Did not enter in MN (65,365)	Transitioned from a base in MN	0	Staying in MN Going to another state	0	0
	Transitioned from a base NOT in MN	65,365	Going to MN Going to another state	170	65,195
			Total to Minnesota Total to another state	421	65,443

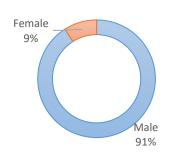






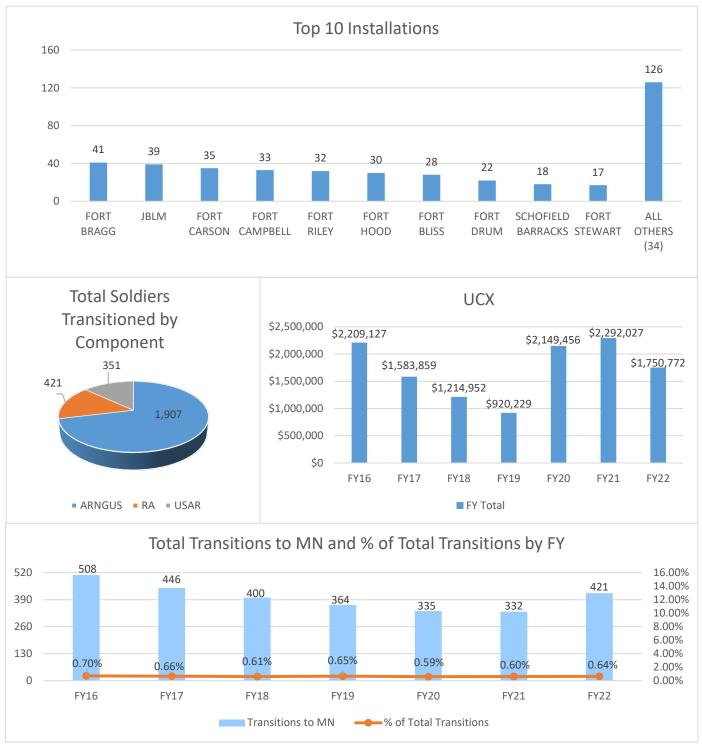


TOP 5 MOS SERIES



45

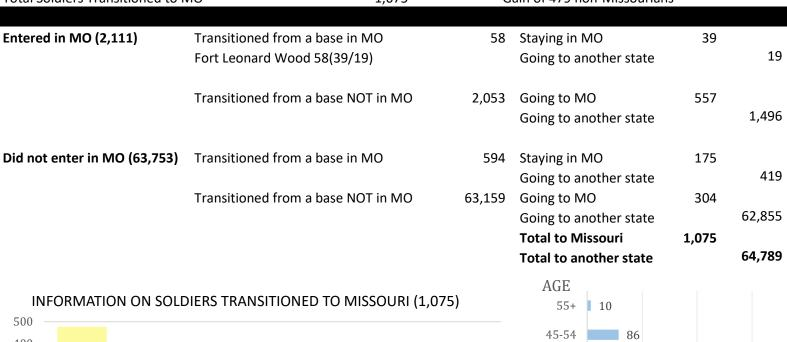
Information on Soldiers Transitioned to Minnesota (421)

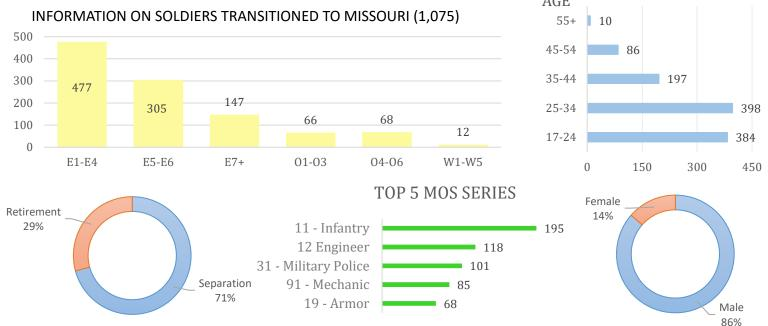


Missouri

EV22	Misson	:
FY//	IVIISSOI	ırı

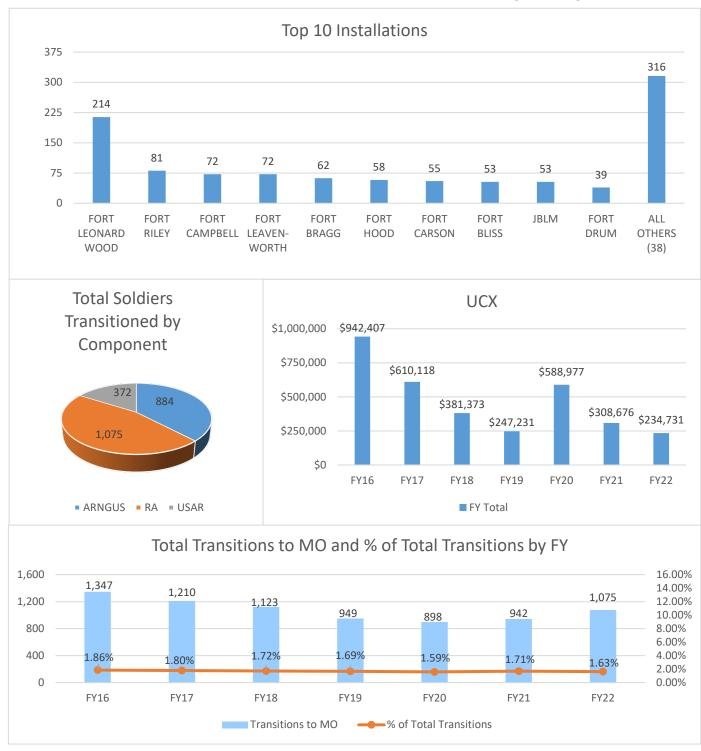
Total Army Records	65,864	
Total Soldiers Entered in MO	2,111	
Total from MO staying in MO	596	Loss of 1,515 Missourians
Total Soldiers Transitioned to MO	1,075	Gain of 479 non-Missourians





47

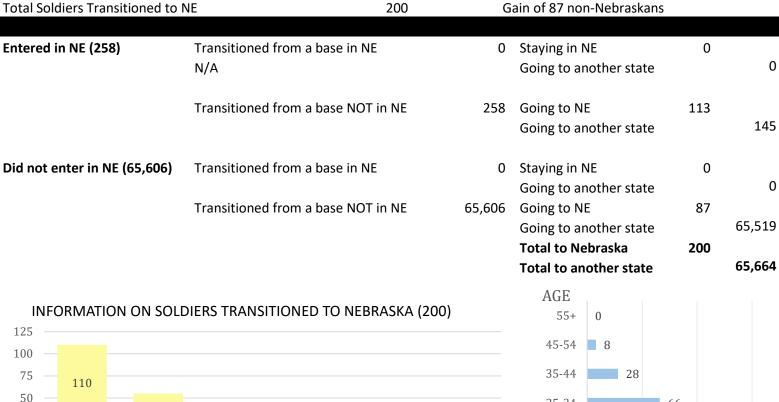
Information on Soldiers Transitioned to Missouri (1,075)

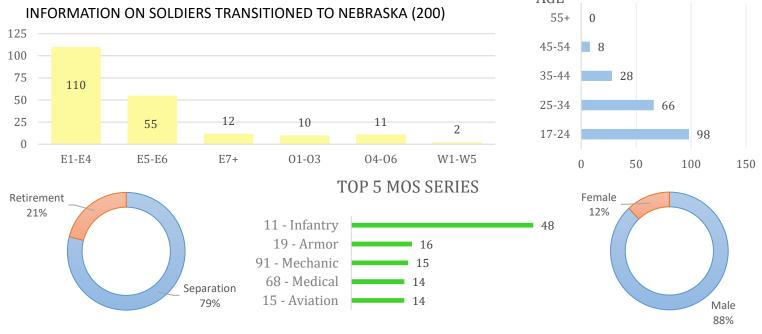


Nebraska

	-	_
FY22	Nebr	aska

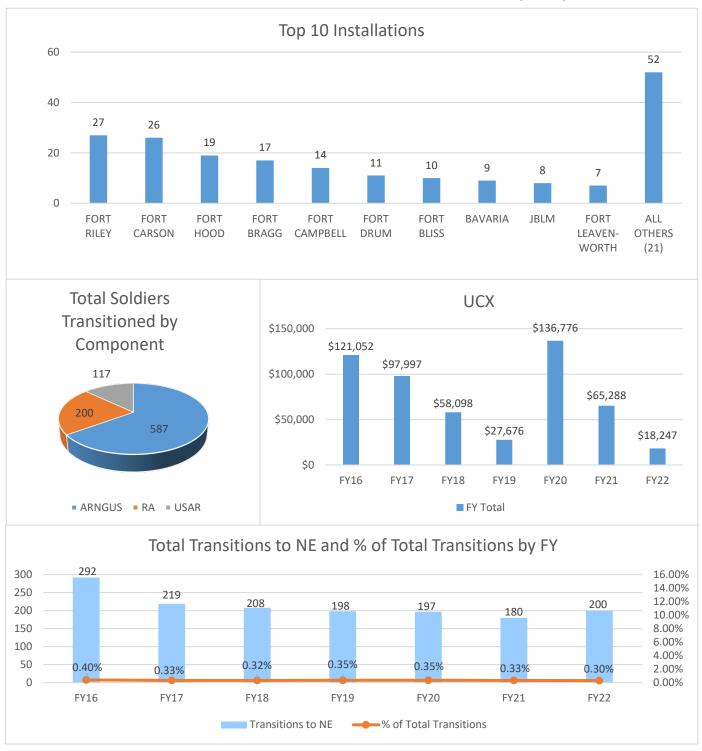
Total Army Records	65,864	
Total Soldiers Entered in NE	258	
Total from NE staying in NE	113	Loss of 145 Nebraskans
Total Soldiers Transitioned to NE	200	Gain of 87 non-Nebraskans





49

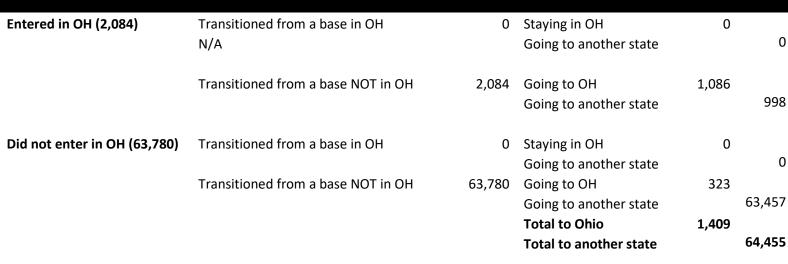
Information on Soldiers Transitioned to Nebraska (200)



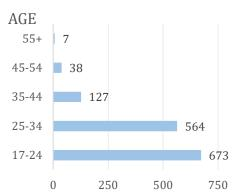
Ohio

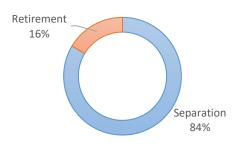
FY22	Ohio
	\mathbf{o}

Total Army Records	65,864	
Total Soldiers Entered in OH	2,084	
Total from OH staying in OH	1,086	Loss of 998 Ohioans
Total Soldiers Transitioned to OH	1,409	Gain of 323 non-Ohioans

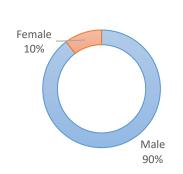






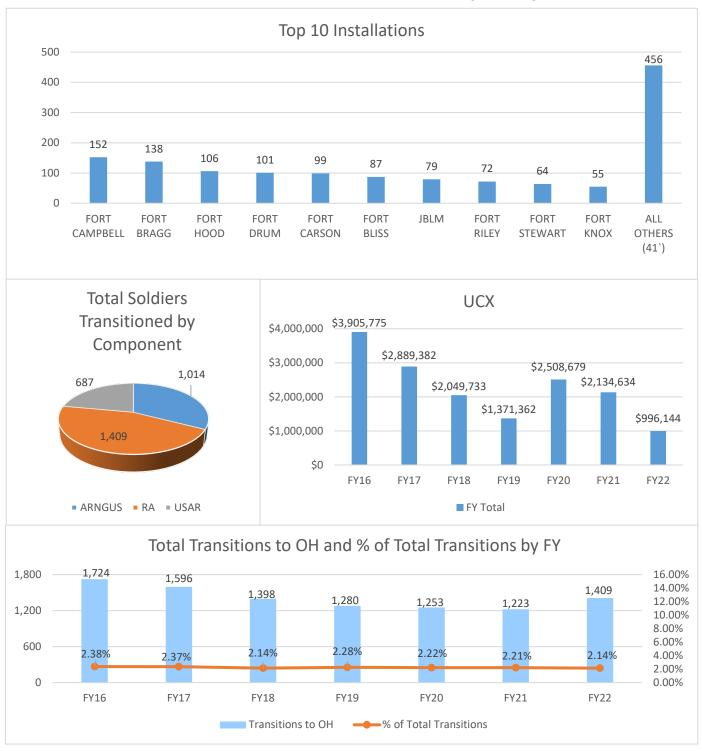






51

Information on Soldiers Transitioned to Ohio (1,409)



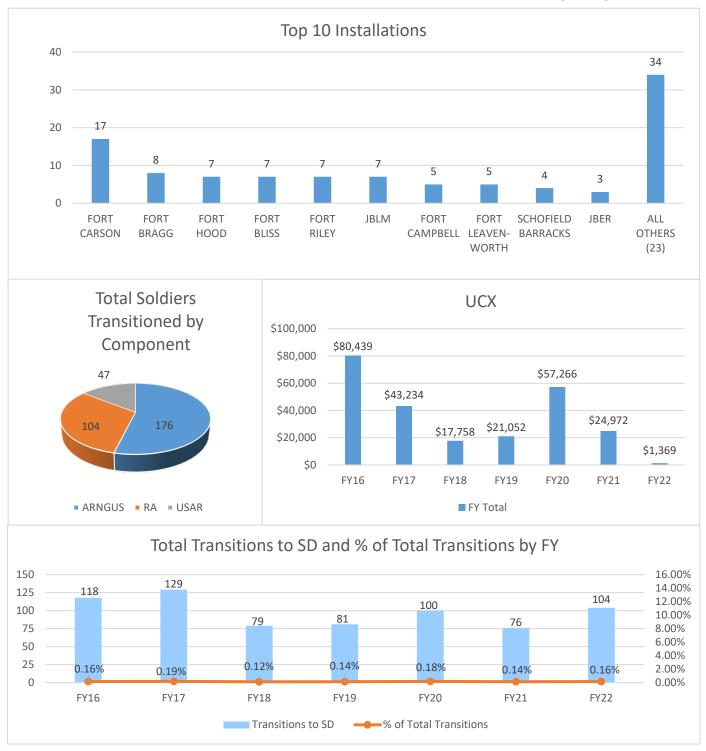
South Dakota

FY22 South Dakota 65,864 **Total Army Records Total Soldiers Entered in SD** 201 Total from SD staying in SD 53 Loss of 148 South Dakotans **Total Soldiers Transitioned to SD** 104 Gain of 51 non-South Dakotans Entered in SD (201) Transitioned from a base in SD 0 Staying in SD 0 0 N/A Going to another state Transitioned from a base NOT in SD 201 Going to SD 53 148 Going to another state Did not enter in SD (65,663) Transitioned from a base in SD 0 Staying in SD 0 0 Going to another state Transitioned from a base NOT in SD 65,663 Going to SD 51 65,612 Going to another state **Total to South Dakota** 104 Total to another state 65,760 **AGE** INFORMATION ON SOLDIERS TRANSITIONED TO SOUTH DAKOTA (104) 55+ 1 60 45-54 10 40 35-44 45 25-34 35 14 20 9 8 26 2 17-24 41 E1-E4 E5-E6 E7+ 01-03 04-06 W1-W5 0 10 20 30 40 50 **TOP 5 MOS SERIES** Female 12% Retirement 11 - Infantry 21 29% 91 - Mechanic 13 - Filed Artillery 19 - Armor Separation 31 - Military Police 71%

53

88%

Information on Soldiers Transitioned to South Dakota (104)

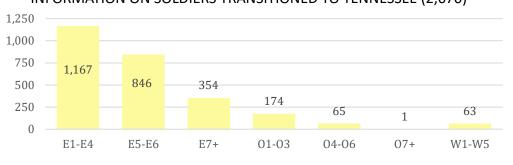


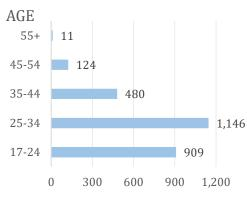
Tennessee

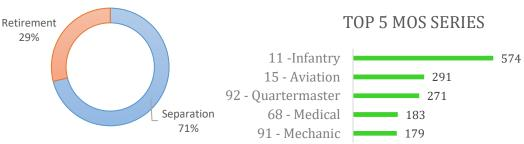
FY22 Tennessee

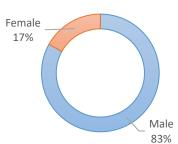
Total Army Records	65,864	
Total Soldiers Entered in TN	2,070	
Total from TN staying in TN	824	Loss of 1,246 Tennesseans
Total Soldiers Transitioned to TN	2,670	Gain of 1,846 non-Tennesseans

Total Soldiers Transitioned to	IN 2,670	Ga	in of 1,846 non-Tennesse	eans	
Entered in TN (2,070)	Transitioned from a base in TN	0	Staying in TN	0	
	N/A		Going to another state		0
	Transitioned from a base NOT in TN	2,070	Going to TN	824	
			Going to another state		1,246
Did not enter in TN (63,794)	Transitioned from a base in TN	0	Staying in TN	0	
			Going to another state		0
	Transitioned from a base NOT in TN	63,794	Going to TN	1,846	
			Going to another state		61,948
			Total to Tennessee	2,670	
			Total to another state		63,194
			AGE		
INFORMATION ON SOLI	DIERS TRANSITIONED TO TENNESSEE (2	2,670)	55+ 11		
1,250			45-54 124		
1,000			45-54 124		



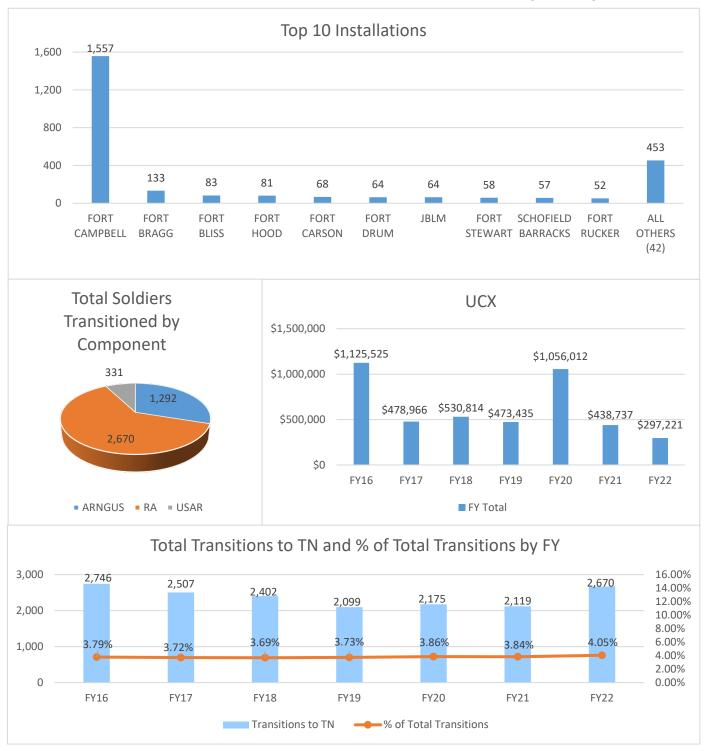






55

Information on Soldiers Transitioned to Tennessee (2,670)

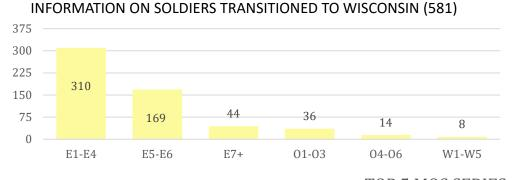


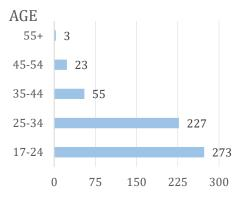
Wisconsin

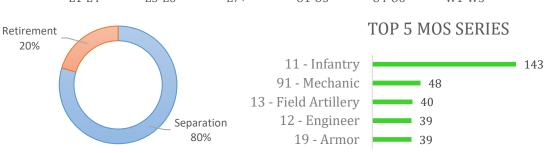
FY22 \	Nisco	ncin

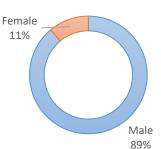
Total Army Records	65,864	
Total Soldiers Entered in WI	870	
Total from WI staying in WI	380	Loss of 490 Wisconsins
Total Soldiers Transitioned to WI	581	Gain of 201 non-Wisconsins

Entered in WI (870)	Transitioned from a base in WI Fort McCoy 11(5/6)	11	Staying in WI Going to another state	5	6
	Transitioned from a base NOT in WI	859	Going to WI Going to another state	375	484
Did not enter in WI (64,994)	Transitioned from a base in WI	103	Staying in WI Going to another state	28	75
	Transitioned from a base NOT in WI	64,891	Going to WI Going to another state	173	64,718
			Total to Wisconsin Total to another state	581	65,283



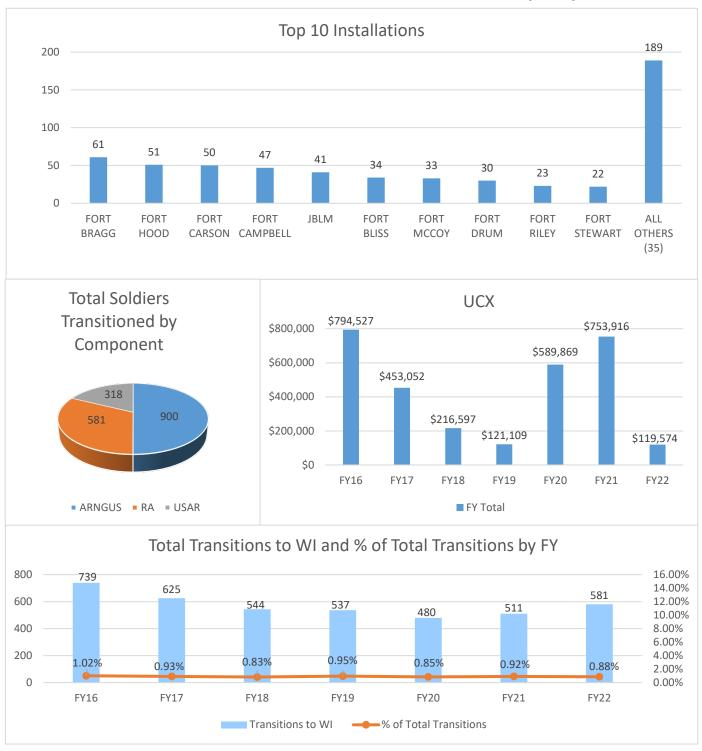






57

Information on Soldiers Transitioned to Wisconsin (581)



Northeast Region

Northeast Director
MAJ Raymond Willson
Northeast Deputy Director
MSG Colin Cry



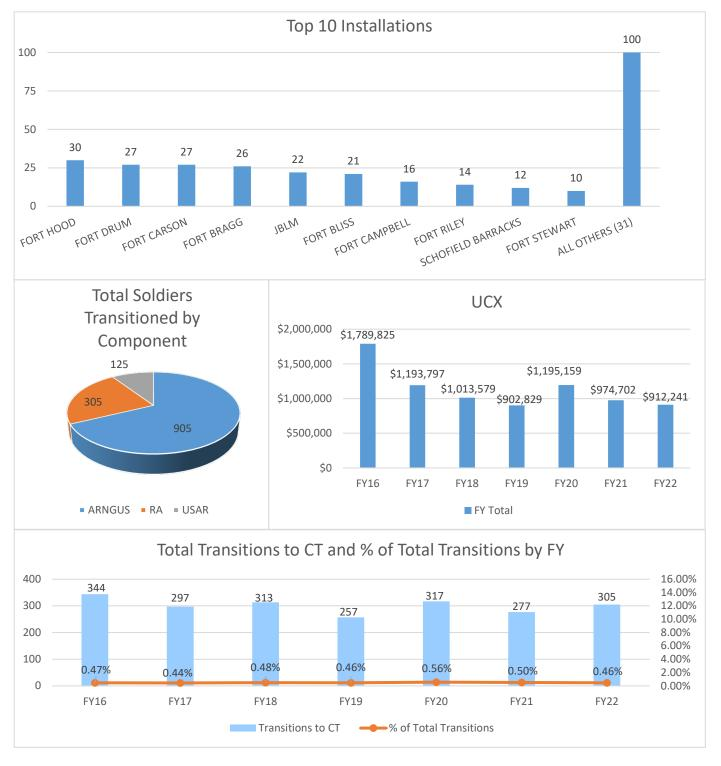
PAGE INTENTIONALLY LEFT BLANK

Connecticut

FY22 Con Total Arm Total Solo Total fron	ny Record diers Ente n CT Stay	red in CT			65,864 1! !	5	Loss of 10 Connecticuters Gain of 300 non- Connecticuters		
Entered i	n CT (15)		Transition N/A	ed from a ba	se in CT	0	Staying in CT Going to another state	0	0
			Transition	ed from a ba	se NOT in CT	15	Going to CT Going to another state	5	10
				Transitioned from a base NOT in CT 65,849			Staying in CT Going to another state Going to CT Going to another state Total to Connecticut Total to another state	300 305	0 65,549 65,559
200 — 150 — 100 —	NFORMA	ATION ON SOL	DIERS TRAN	ISITIONED T	O CONNECT	CUT (305)	AGE 55+ 4 45-54 1 35-44 24 25-34		130
50 —		60	12	32	8	2	17-24		146
0 —	E1-E4	E5-E6	E7+	01-03	04-06	W1-W5	0 50	100	150
Re	etirement 11%	Separa 89	68 E	11 Infant: 19 Armo 3 Field Artille: nlisted Medic 91 Mechan	or ry	OS SERIE 31 24 22 22	Female 12%	Ma 889	

61

Information on Soldiers Transitioned to Connecticut (305)



Delaware

Separation

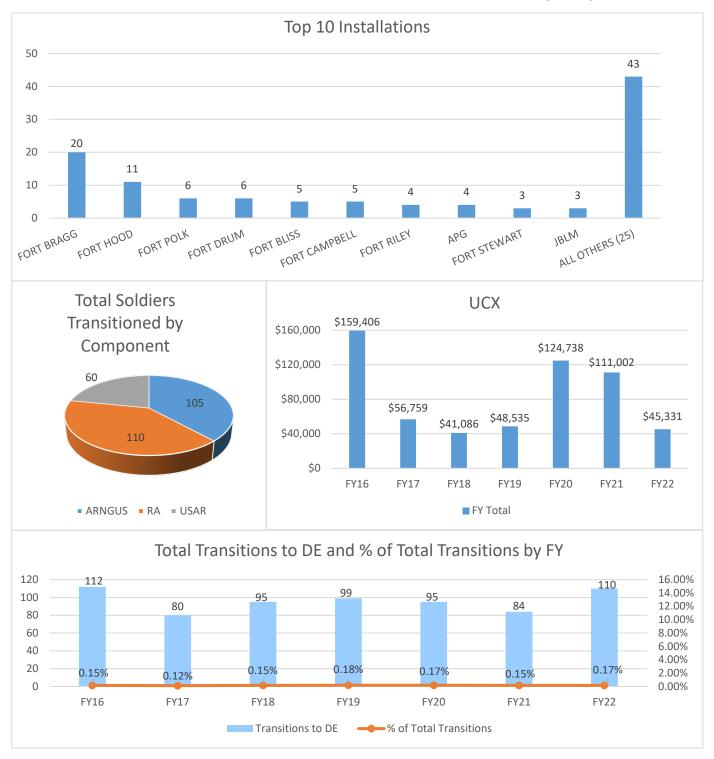
80%

Total Solo Total fro	ny Record diers Ente m ME Sta	ds ered in DE ying in DE nsitioned to DE			65,864 6 2 110		Loss of 4 Delawareans Gain of 108 non-Delaware	eans	
Entered i	in DE (6)		Transitior N/A	ned from a ba	se in DE	0	Staying in DE Going to another state	0	0
				ned from a ba	se NOT in	6	Going to DE Going to another state	2	4
Did not e	enter in D	E (65,858)	Transition	ned from a ba	se in DE	0	Staying in DE Going to another state	0	0
			Transitior DE	ned from a ba	se NOT in	65,858	Going to DE	108	O .
			5 2			03,030	Going to another state Total to Delaware	110	65,750
							Total to another state		65,754
	INFORM	ATION ON SOL	DIERS TRAI	NSITIONED T	O DELAWA	RE (110)	AGE		
60 —							45-54 4		
40 —	54						35-44	3	
20 —		33	7	11	3	2	25-34	38	55
0 —	E1-E4	E5-E6	E7+	01-03	04-06	W1-W		25 50	75
Retirem 20%				11 Infanti 25 Sign Quartermasto 91 Mechan nlisted Medic	al er ic	9 9 8	IES Female 18%		Male

The above table and charts contain data extracted from the annual TRANSPROC report and is filtered to show Active Component Soldiers receiving either an Honorable or an Other than Honorable General Discharge. Some of the data in the above charts contain blank fields and may not reflect the total number of Soldiers transitioned to the state.

82%

Information on Soldiers Transitioned to Delaware (110)



Separation

73%

Maine

FY22 Maine 65,864 **Total Army Records** Total Soldiers Entered in ME 496 Total from ME Staying in ME 114 Loss of 382 Mainers **Total Soldiers Transitioned to ME** 160 Gain of 46 non-Mainers Entered in ME (496) Transitioned from a base in ME 0 Staying in ME 0 N/A Going to another state 0 Transitioned from a base NOT in ME 496 Going to ME 114 Going to another state 382 Transitioned from a base in ME Did not enter in ME (65,368) 0 Staying in ME 0 Going to another state 0 Transitioned from a base NOT in ME 65,368 Going to ME 46 Going to another state 65,322 **Total to Maine** 160 Total to another state 65,704 AGE INFORMATION ON SOLDIERS TRANSITIONED TO MAINE (160) 55+ 2 100 45-54 75 35-44 50 82 25-34 65 25 12 41 3 17-24 58 0 E1-E4 E5-E6 E7+ 01-03 04-06 W1-W5 0 25 50 75 Female Retirement **TOP 5 MOS SERIES** 27% 6% 11 Infantry 91 Mechanic **1**5 13 Field Artillery **1**3 19 Armor 10

65

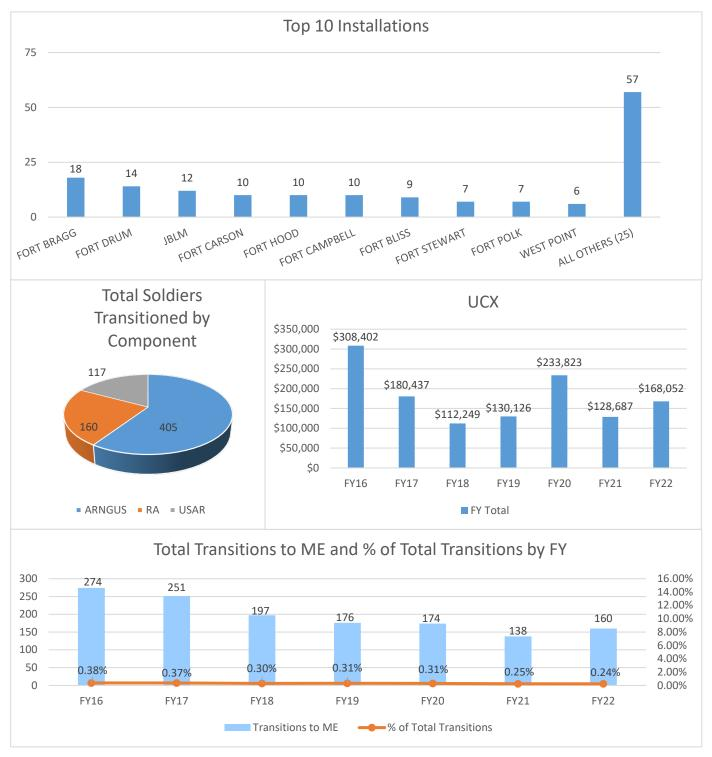
94%

The above table and charts contain data extracted from the annual TRANSPROC report and is filtered to show Active Component Soldiers receiving either an Honorable or an Other than Honorable General Discharge. Some of the data in the above charts contain blank fields and may not reflect the total number of Soldiers transitioned to the state.

10

88 Transportation

Information on Soldiers Transitioned to Maine (160)

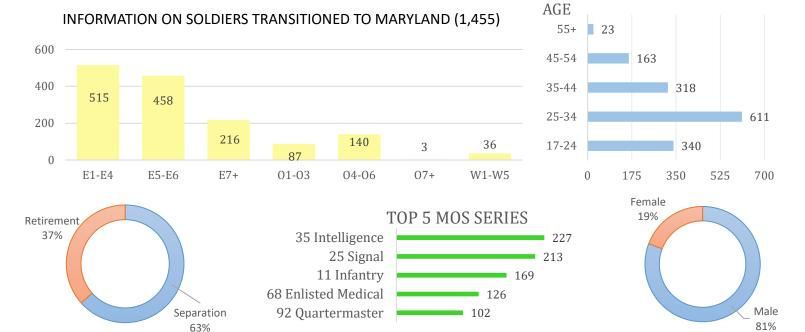


Maryland

FY22	Marvlan	d

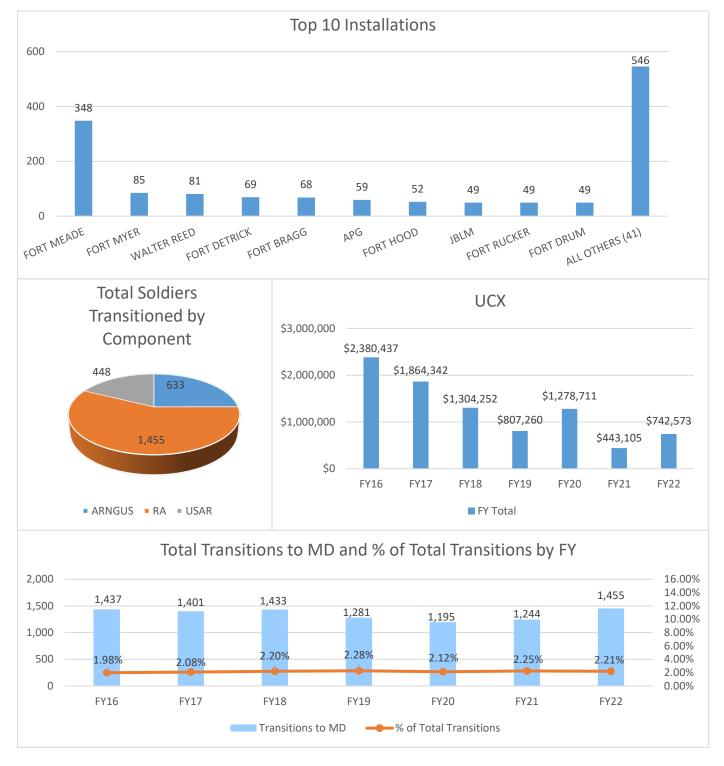
Total Army Records	65,864	
Total Soldiers Entered in MD	1,598	
Total from MD Staying in MD	540	Loss of 1,058 Marylanders
Total Soldiers Transitioned to MD	1,455	Gain of 915 non-Marylanders

Entered in MD /1 E09)	Transitioned from a base in MD	01	Staving in MD	70	
Entered in MD (1,598)	Fort Meade 46(36/10) Aberdeen Proving Ground 7(6/1) Walter Reed 24(16/8) Fort Detrick 14(12/2)	91	Staying in MD Going to another state	70	21
	Transitioned from a base NOT in MD	1,507	Going to MD Going to another state	470	1,037
Did not enter in MD (64,266)	Transitioned from a base in MD	1,003	Staying in MD Going to another state	487	516
	Transitioned from a base NOT in MD	63,263	Going to MD	428	
			Going to another state Total to Maryland	1,455	62,835
			Total to another state	-	64,409



67

Information on Soldiers Transitioned to Maryland (1,455)



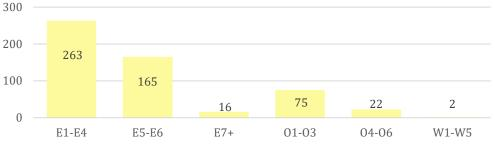
Massachusetts

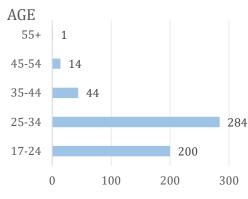
FY22	Massachusetts
Total	Army Records

Total Soldiers Entered in MA	1,163				
Total from MA Staying in MA	327		Loss of 836 Massachusettsans		
Total Soldiers Transitioned to MA	543		Gain of 216 non-Massachusettsans		
Entered in MA (1,163)	Transitioned from a base in MA	0	Staying in MA	0	
	N/A		Going to another state		0
	Transitioned from a base NOT in MA	1,163	Going to MA	327	
			Going to another state		836
Did not enter in MA (64,701)	Transitioned from a base in MA	0	Staying in MA	0	
			Going to another state		0
	Transitioned from a base NOT in MA	64,701	Going to MA	216	
			Going to another state		64,485

65,864





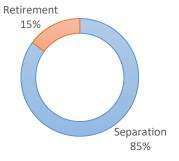


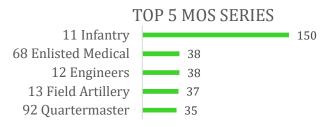
543

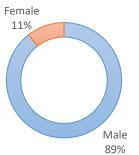
65,321

Total to Massachusetts

Total to another state

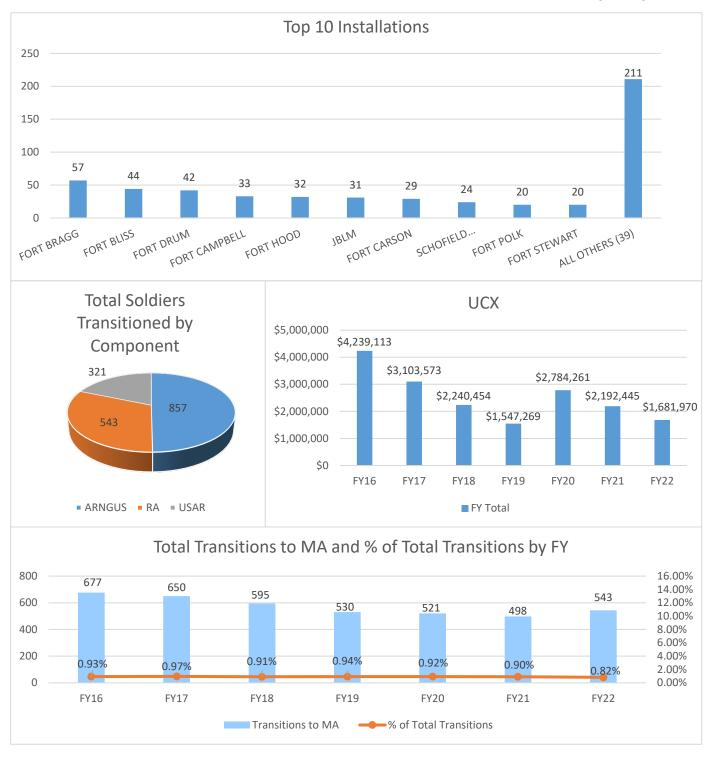






69

Information on Soldiers Transitioned to Massachusetts (543)



New Hampshire

Separation

76%

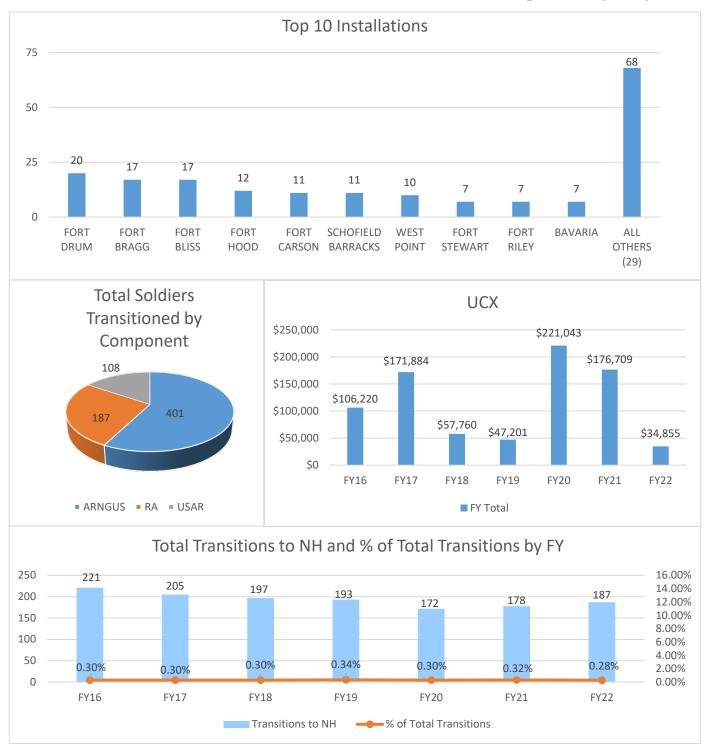
FY22 New I Total Army Total Soldie Total from Total Soldie	Records ers Entered NH Staying ers Transitio	in NH			65,864 8 6 187		Loss of 2 New Hampshirite Gain of 181 non-New Ham		
Entered in	NH (8)		Transitioned NA	d from a base	in NH	0	Staying in NH Going to another state	0	0
			Transitioned from a base NOT in NH			8	Going to NH Going to another state	6	2
Did not enter in NH (65,856)		Transitioned from a base in NH Transitioned from a base NOT in NH		0 65,856	Staying in NH	0	0		
					Going to another state Going to NH	181	0		
					Going to another state Total to New Hampshire	187	65,675		
							Total to another state		65,677
IN	FORMATIO	ON ON SOLI	DIERS TRANS	ITIONED TO I	NEW HAMP	SHIRE (18	37) AGE 55+ 1		
100 —							45-54 13		
75 — 50 —	90						35-44		
25 —		54	9			4	25-34	71	L
0 —	E1-E4	E5-E6	E7+	18 01-03	12 04-06	W1-W5	17-24		84
							0 25	50 75	100
Retireme 24%	nt		13 F	11 Infantry 12 Engineers 19 Armor ield Artillery ilitary Police	14 13 12	17	Female 11%		Male

71

Male

89%

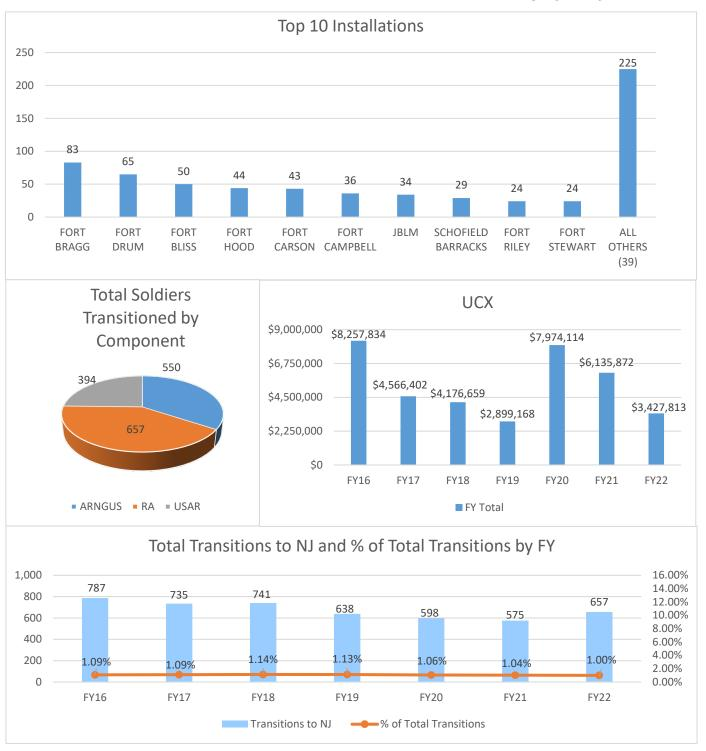
Information on Soldiers Transitioned to New Hampshire (187)



New Jersey

FY22 New Jersey Total Army Records Total Soldiers Entered in NJ Total from NJ Staying in NJ Total Soldiers Transitioned to	o NJ	65,864 960 288 657	Loss of 672 New Jerseyan Gain of 369 non-New Jers	
Entered in NJ (960)	Transitioned from a bas Fort Dix 3(2/1)	e in NJ 3	Staying in NJ Going to another state	2 1
	Transitioned from a bas	e NOT in NJ 957	Going to NJ Going to another state	286 671
Did not enter in NJ (64,904)	Transitioned from a bas		Staying in NJ Going to another state Going to NJ Going to another state Total to New Jersey Total to another state	19 76 350 64,459 657 65,207
300 — 379 — 379	I SOLDIERS TRANSITIONED TO	NEW JERSEY (657)	AGE 45-54 15 35-44 49 25-34	288
100 — 183	25 51	18 1	17-24	305
Retirement 14% Separati 86%	TC 11 Infantry 92 Quartermaster 12 Engineers 91 Mechanic 13 Field Artillery	04-06 W1-W5 OP 5 MOS SERIES 57 51 49 45	0 100 200 Female 15%	300 400 Male 85%

Information on Soldiers Transitioned to New Jersey (657)



Separation 79%

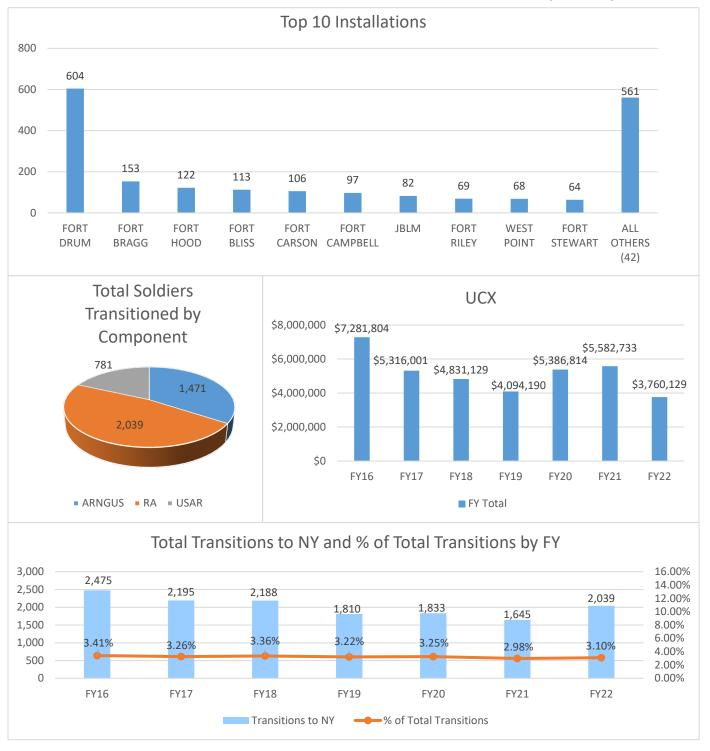
New York

FY22 New York Total Army Records 65,864 **Total Soldiers Entered in NY** 4,296 Total from NY Staying in NY 1,351 Loss of 2.945 New Yorkers Total Soldiers Transitioned to NY 2.039 Gain of 688 non-New Yorkers Entered in NY (4,296) Transitioned from a base in NY 434 Staying in NY 283 Fort Drum 345(246/99) 151 Going to another state West Point 89(37/52) Transitioned from a base NOT in NY 3,862 Going to NY 1,068 2,794 Going to another state Did not enter in NY (61,568) Transitioned from a base in NY 2,686 Staying in NY 389 Going to another state 2,297 Transitioned from a base NOT in NY 299 58,882 Going to NY Going to another state 58,583 **Total to New York** 2,039 Total to another state 63,825 AGE INFORMATION ON SOLDIERS TRANSITIONED TO NEW YORK (2,039) 55+ 10 1,200 45-54 92 900 35-44 1,119 600 25-34 910 300 529 158 148 22 17-24 756 63 E1-E4 E5-E6 E7+ 01-03 W1-W5 04-06 500 1,000 Female Retirement 15% 21% **TOP 5 MOS SERIES** 11 Infantry 408 92 Quartermaster 212 91 Mechanic **1**81 13 Field Artillery 140 12 Engineers Male 130

75

85%

Information on Soldiers Transitioned to New York (2,039)



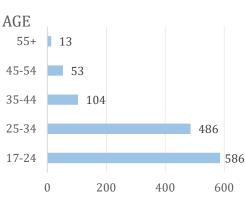
Pennsylvania

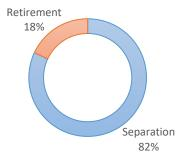
E١	12	ם כ				nia
r١	Z	2 P	em	nsvi	ıva	ma

Total Army Records	65,864	
Total Soldiers Entered in PA	1,395	
Total from PA Staying in PA	583	Loss of 812 Pennsylvanians
Total Soldiers Transitioned to PA	1,242	Gain of 659 non-Pennsylvanians

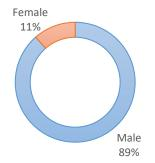
Entered in PA (1,395)	Transitioned from a base in PA Carlisle Barracks 5(5/0)	5	Staying in PA Going to another state	5	0
	Transitioned from a base NOT in PA	1,390	Going to PA Going to another state	578	812
Did not enter in PA (64,469)	Transitioned from a base in PA	57	Staying in PA Going to another state	31	26
	Transitioned from a base NOT in PA	64,412	Going to PA Going to another state Total to Pennsylvania	628 1,242	63,784
			Total to another state		64,622



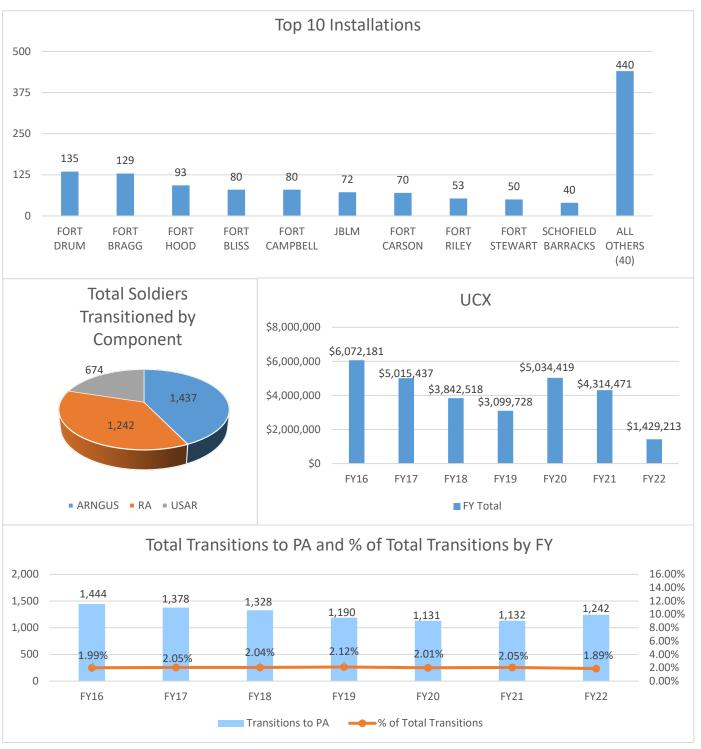








Information on Soldiers Transitioned to Pennsylvania (1,242)



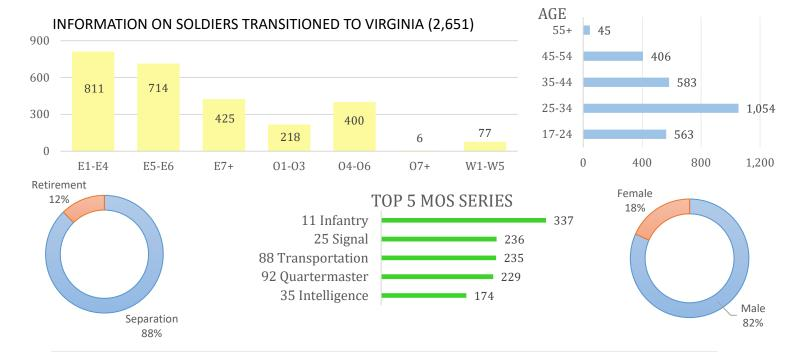
78

Virginia

EV22	Virginia	

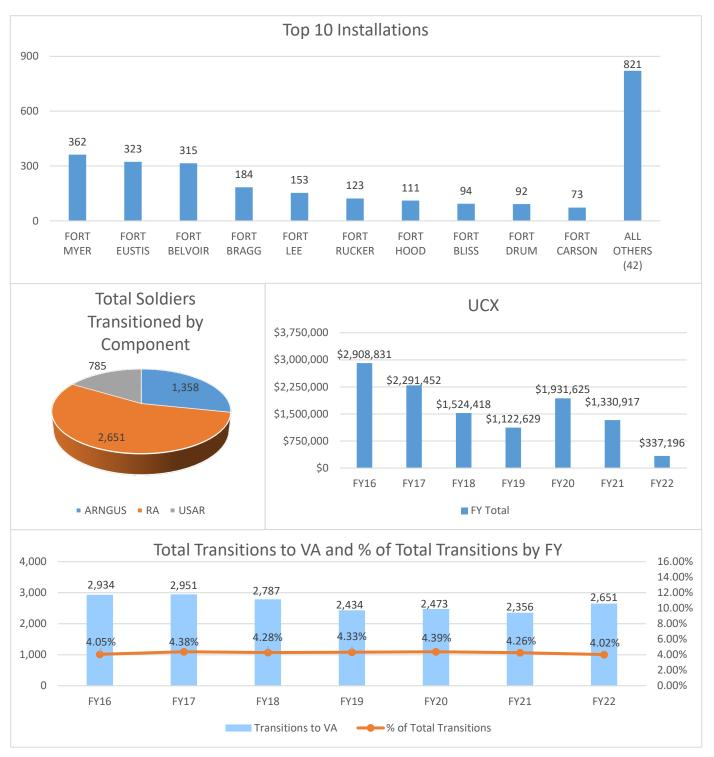
Total Army Records	65,864	
Total Soldiers Entered in VA	1,744	
Total from VA Staying in VA	681	Loss of 1,063 Virginians
Total Soldiers Transitioned to VA	2,651	Gain of 1,970 non-Virginians

Entered in VA (1,744)	Transitioned from a base in VA	181	Staying in VA	135	
	Fort Eustis 71(54/17)		Going to another state		46
	Fort Myer 38(25/13)				
	Fort Lee 37(29/8)				
	Fort Belvoir 35(27/8)				
	Transitioned from a base NOT in VA	1,563	Going to VA	546	
			Going to another state		1,017
Did not enter in VA (64,120)	Transitioned from a base in VA	2,416	Staying in VA	1,018	
			Going to another state		1,398
	Transitioned from a base NOT in VA	61,704	Going to VA	952	
			Going to another state		60,752
			Total to Virginia	2,651	
			Total to another state		63,213



79

Information on Soldiers Transitioned to Virginia (2,651)



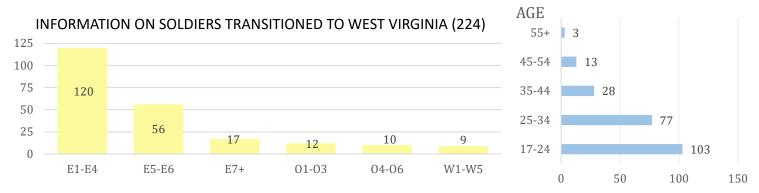
West Virginia


FY22 West Virginia	
Total Army Records	65,864
Total Soldiers Entered in WV	379

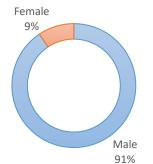
Total from WV Staying in WV 81 Loss of 298 West Virginians **Total Soldiers Transitioned to WV** 224 Gain of 143 non-West Virginians

Entered in WV (379)	Transitioned from a base in WV N/A	0	Staying in WV Going to another state	0	0
	Transitioned from a base NOT in WV	379	Going to WV Going to another state	81	298
Did not enter in WV (65,485)	Transitioned from a base in WV	0	Staying in WV Going to another state	0	0
	Transitioned from a base NOT in WV	65,485	Going to WV Going to another state	143	65,342
			Total to West Virginia Total to another state	224	65,640

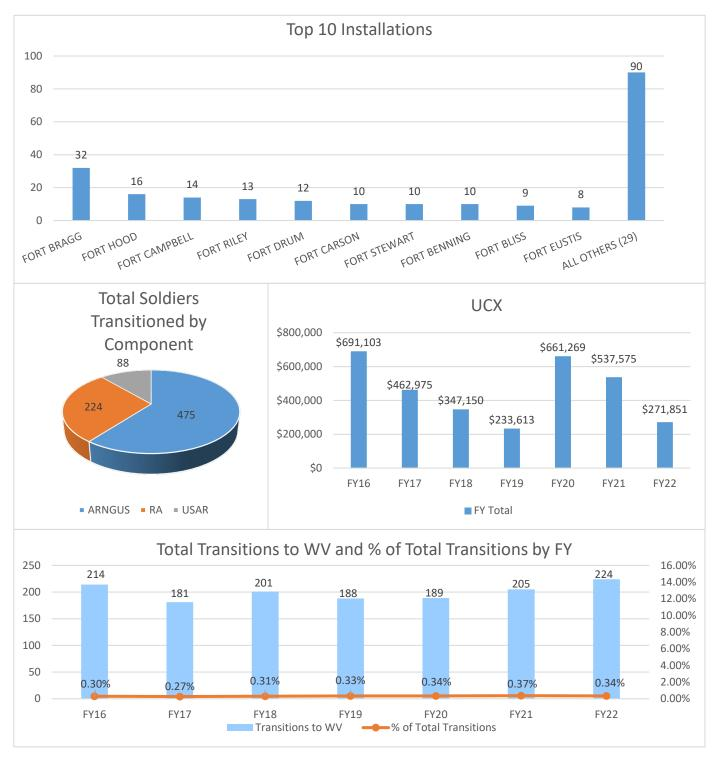
379







Information on Soldiers Transitioned to West Virginia (224)



Southern Region

Southern Director
LTC Joshua Ginn
Southern Deputy Director
MSG Immacula Pierre



PAGE INTENTIONALLY LEFT BLANK

Alabama

Αl	a	b	a	m	а

Total Army Records

Total Soldiers Entered in AL	2,136				
Total from AL staying in AL	629		Loss of 1,507 Alabamans		
Total Soldiers Transitioned to AL	1,475		Gain of 846 non-Alabamans		
Entered in AL (2,136)	Transitioned from a base in AL Fort Rucker 145(81/64) Redstone Arsenal 10(10/0)	155	Staying in AL Going to another state	91	(
	Redstoffe Arsenal 10(10/0)				

55,247

Did not enter in AL (53,111) Transitioned from a base in AL 1,891 Staying in AL 377

Transitioned from a base NOT in AL

Transitioned from a base NOT in AL 51,220 Going to AL 469 Going to another state 50,751

1,981

Going to AL

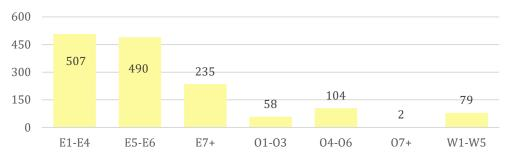
Going to another state

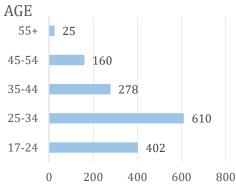
Going to another state 50,751

Total to Alabama 1,475

Total to another state 53,772

INFORMATION ON SOLDIERS TRANSITIONED TO ALABAMA (1,475)

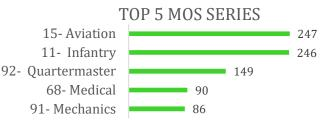


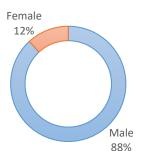


538

1,443

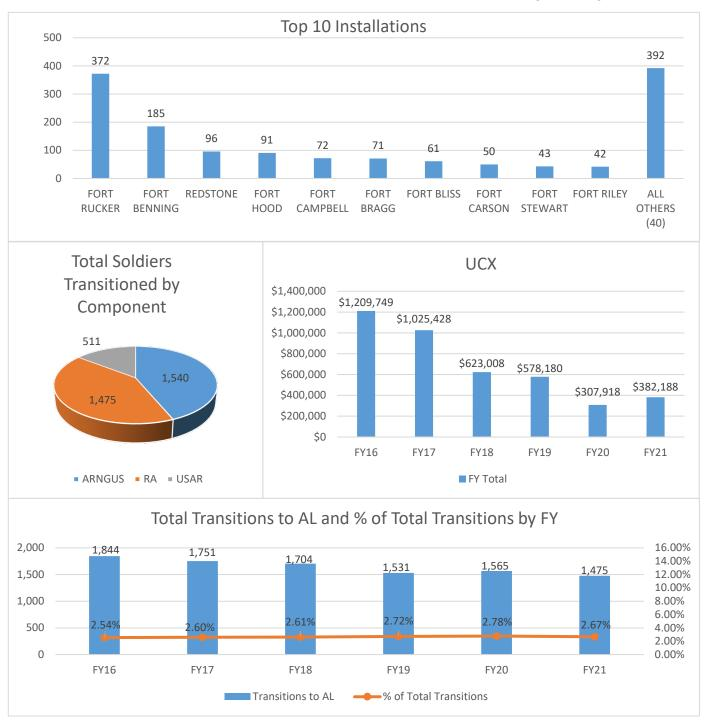






85

Information on Soldiers Transitioned to Alabama (1,475)

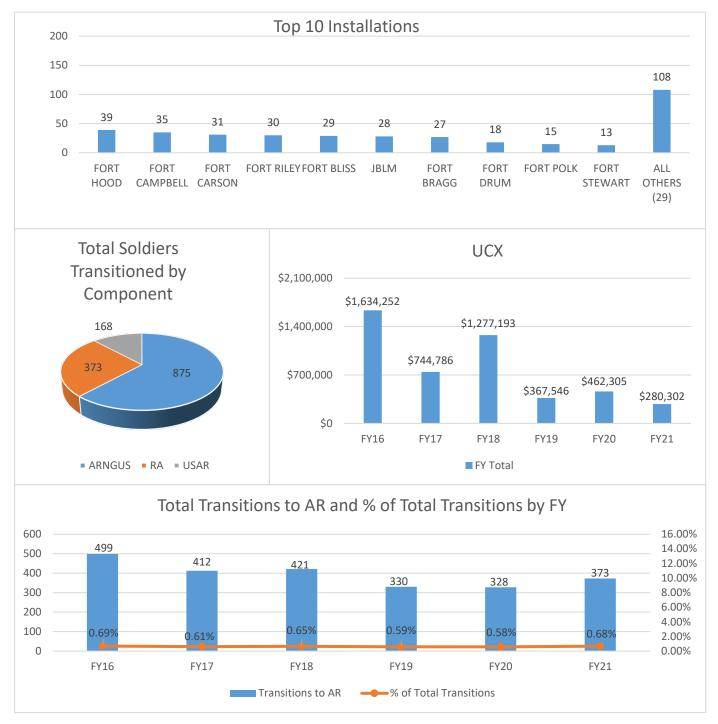


Arkansas

Total Total	Army Red Soldiers E from AR s	cords Entered in AR staying in AR Transitioned to A	3		55,24 40 20 33)8)8		00 Arkans 65 non-Ar		S	
Ente	red in AR ((408)	Trans N/A	itioned from a l	base in AR	0	Staying ir Going to	n AR another s	tate	0	0
			Trans	itioned from a l	base NOT in A	AR 408	Going to Going to	AR another s		208	200
Did not enter in AR (54,839)				Transitioned from a base in AR 0 Transitioned from a base NOT in AR 54,839			Staying ir Going to Going to	another s		0 165	0
							Total to A	another s Arkansas another st		373	54,674 54,874
INF	FORMATIO	ON ON SOLDIER	S TRANS	ITIONED TO A	RKANSAS (3	73)	AGE 55+ 45-54	2 17			
200 –							35-44	36			
100 -	233		27	40	12		25-34 17-24		130	18	00
0 -	E1-E4	84		01-03	13	4		0 1	.00	200	300
	Retirement 18%	Separatio 82%		11- Infant 91- Mechan 19- Arm 13- Field Artille 15- Aviati	ics nor	W1-W5 MOS SERIE 37 34 30 24		Fe	emale 9%		Male 91%

87

Information on Soldiers Transitioned to Arkansas (373)

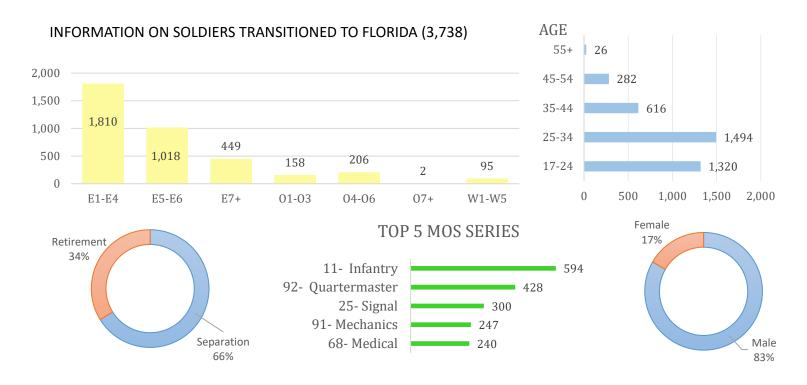


Florida

Florida	

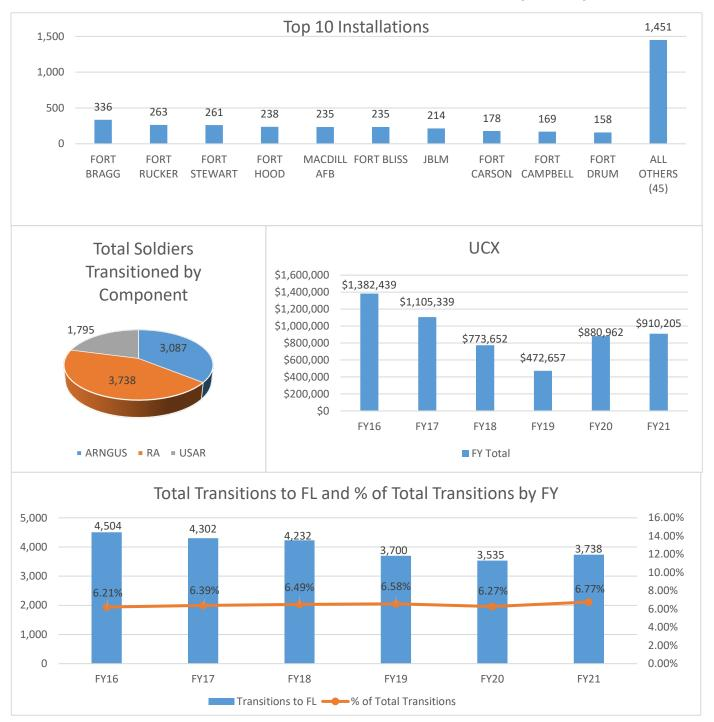
Total Army Records	55,247	
Total Soldiers Entered in FL	4,259	
Total from FL staying in FL	2,249	Loss of 2,010 Floridians
Total Soldiers Transitioned to FL	3,738	Gain of 1,489 non-Floridians

Entered in FL (4,259)	Transitioned from a base in FL	32	Staying in FL	32	
	MacDill, AFB 32(32/0)		Going to another state		0
	Transitioned from a base NOT in FL	4,227	Going to FL Going to another state	2,217	2,010
Did not enter in FL (50,988)	Transitioned from a base in FL	257	Staying in FL Going to another state	203	54
	Transitioned from a base NOT in FL	50,731	Going to FL	1,286	
			Going to another state		49,445
			Total to Florida	3,738	
			Total to another state		51.509



89

Information on Soldiers Transitioned to Florida (3,738)

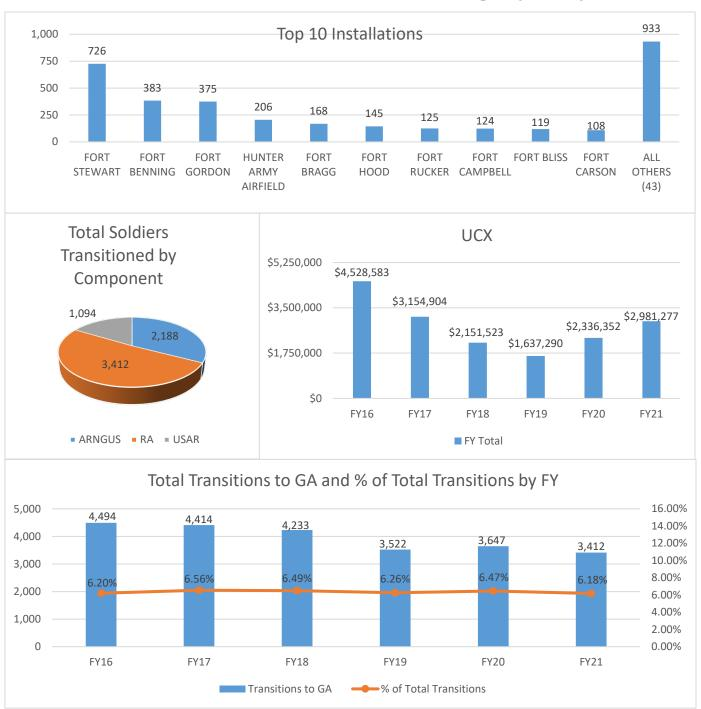


Georgia

Georgia Total Army Records Total Soldiers Entere Total from GA stayin Total Soldiers Transit	g in GA		55,247 2,771 1,094 3,412	Loss of 1,677 Georgians Gain of 2,318 non-Georg	gians
Entered in GA (2,771	.)	Transitioned from a base Fort Benning 159(95/64) Fort Gordon 55(47/8) Fort Stewart 156(119/37) Hunter Army Airfield 44(4		Staying in GA Going to another state	301 113
		Transitioned from a base	NOT in GA 2,357	Going to GA Going to another state	793 1,564
Did not enter in GA	(52,476)	Transitioned from a base Transitioned from a base	•	Staying in GA Going to another state Going to GA Going to another state Total to Georgia Total to another state	1,389 3,643 929 46,515 3,412 51,835
INFORMATION	ON SOLDIER	S TRANSITIONED TO GEOF	RGIA (3,412)	AGE 55+ 24 45-54 243	
1,200 800 1,434 400 0	1,050 4	208 140	2 89	35-44 6 25-34 17-24	1,427
E1-E4 Retirement 31%	Separation 69%	11- Infantry 92- Quartermaster 25- Signal	07+ W1-W5 5 MOS SERIES 42 354 267 228	Female 22%	00 1.200 1.600 Male 78%

91

Information on Soldiers Transitioned to Georgia (3,412)



Louisiana

Louisiana **Total Army Records** 55,247 Total Soldiers Entered in LA 1,103 Total from LA staying in LA 365 Loss of 738 Louisianians Total Soldiers Transitioned to LA 640 Gain of 275 non-Louisianians Entered in LA (1,103) Transitioned from a base in LA Staying in LA 54 Fort Polk 87(54/33) Going to another state 33 Transitioned from a base NOT in LA 1,016 Going to LA 311 705 Going to another state Did not enter in LA (54,144) Transitioned from a base in LA 1,265 Staying in LA 159 Going to another state 1,106 Transitioned from a base NOT in LA 52,879 Going to LA 116 Going to another state 52,763 **Total to Louisiana** 640 Total to another state 54,607 **AGE** INFORMATION ON SOLDIERS TRANSITIONED TO LOUISIANA (640) 55+ 400 45-54 26 300 35-44 107 358 200 25-34 224 81 100 156 24 13 8 17-24 279 0 0 100 200 300 400 E1-E4 E5-E6 E7+ 01-03 04-06 W1-W5 Female Retirement **TOP 5 MOS SERIES** 16% 25%

93

Male

84%

131

The above table and charts contain data extracted from the annual TRANSPROC report and is filtered to show Active Component Soldiers receiving either an Honorable or an Other than Honorable General Discharge. Some of the data in the above charts contain blank fields and may not reflect the total number of Soldiers transitioned to the state.

44

11- Infantry

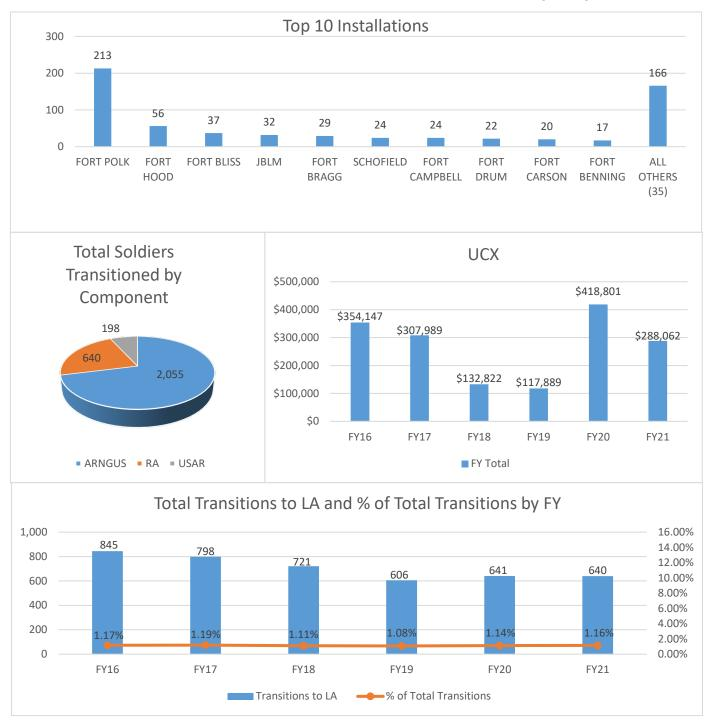
12- Engineer

92- Quartermaster 91- Mechanics 25- Signal

Separation

75%

Information on Soldiers Transitioned to Louisiana (640)



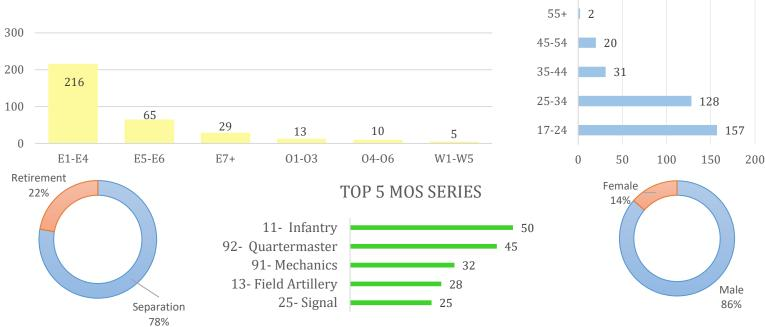
Mississippi

M	iss	issi	ipp	i

Total Army Records	55,247	
Total Soldiers Entered in MS	292	
Total from MS staying in MS	127	Loss of 165 Mississippians
Total Soldiers Transitioned to MS	338	Gain of 211 non-Mississippians

Entered in MS (292)	Transitioned from a base in MS N/A	0	Staying in MS Going to another state	0	0
	Transitioned from a base NOT in MS	292	Going to MS Going to another state	127	165
Did not enter in MS (54,955)	Transitioned from a base in MS	0	Staying in MS Going to another state	0	0
	Transitioned from a base NOT in MS	54,955	Going to MS Going to another state	211	54,744
			Total to Mississippi Total to another state	338	54,909

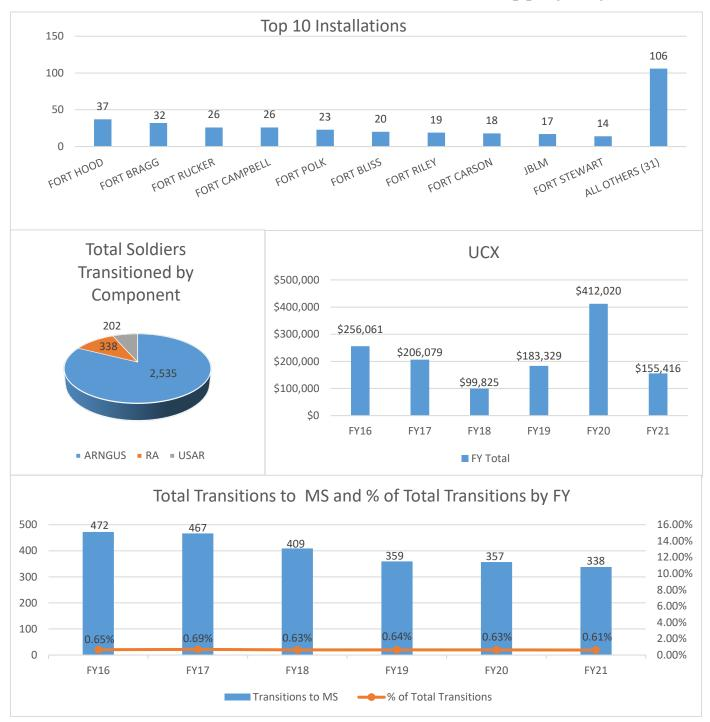
INFORMATION ON SOLDIERS TRANSITIONED TO MISSISSIPPI (338)



AGE

95

Information on Soldiers Transitioned to Mississippi (338)



North Carolina

Total Army Records

Total Soldiers Entered in NC

Total from NC staying in NC 1,335			Loss of 1,100 North Carolinians		
Total Soldiers Transitioned to NC	3,525		Gain of 2,190 non-North Carolinians		
Entered in NC (2,435)	Transitioned from a base in NC	414	Staying in NC	347	
	Fort Bragg 414(347/67)		Going to another state		67
	Transitioned from a base NOT in NC	2,021	Going to NC	988	
		,	Going to another state	,,,,	1,033

55,247

2,435

Did not enter in NC (52,812)

Transitioned from a base in NC

4,738

Staying in NC

Going to another state

7,218

Transitioned from a base NOT in NC

48,074

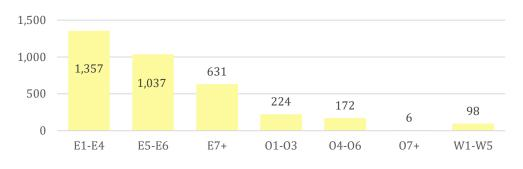
Going to NC

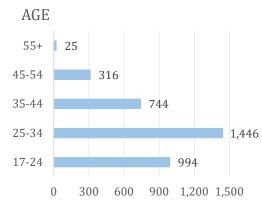
Going to another state

47,404

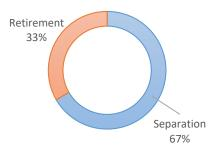
Total to North Carolina 3,525
Total to another state

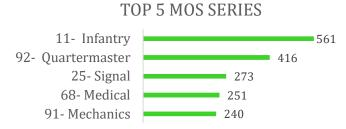
INFORMATION ON SOLDIERS TRANSITIONED TO NORTH CAROLINA (3,525)

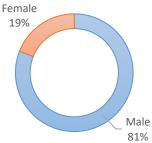




51,722

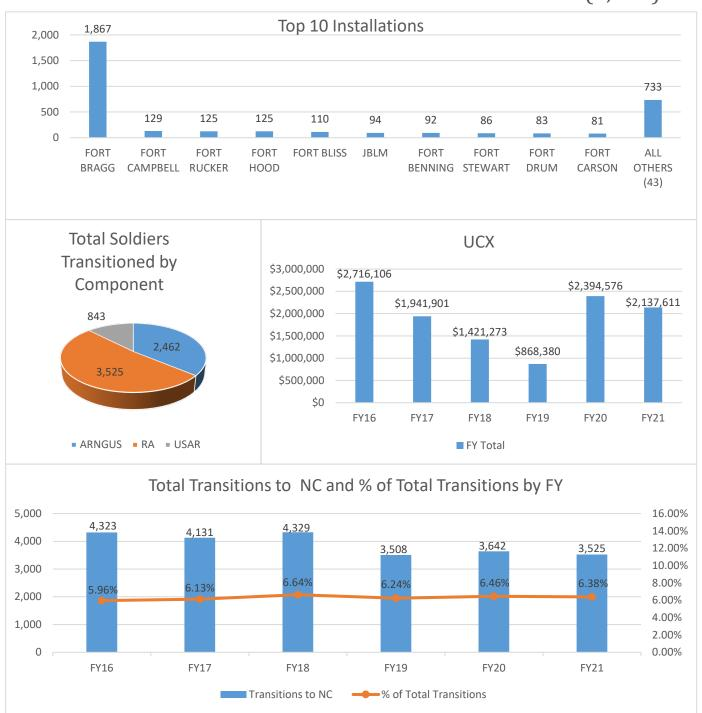






97

Information on Soldiers Transitioned to North Carolina (3,525)



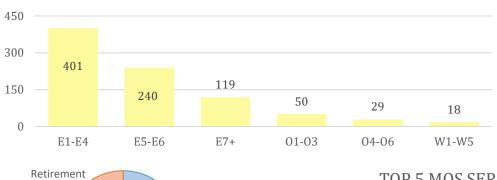
Oklahoma

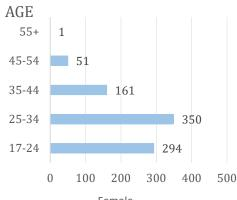
_					
n	ĸ	ıa	h۲	٦m	ıa

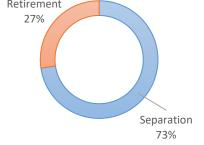
Total Army Records	55,247	
Total Soldiers Entered in OK	968	
Total from OK staying in OK	377	Loss of 591 Oklahomans
Total Soldiers Transitioned to OK	857	Gain of 480 non-Oklahomans

Entered in OK (968)	Transitioned from a base in OK	79	Staying in OK	49	
	Fort Sill 79(49/30)		Going to another state		30
	Transitioned from a base NOT in OK	889	Going to OK	328	
			Going to another state		561
Did not enter in OK (54,279)	Transitioned from a base in OK	1,010	Staying in OK	278	
			Going to another state		732
	Transitioned from a base NOT in OK	53,269	Going to OK	202	
			Going to another state		53,067
			Total to Oklahoma	857	
			Total to another state		54,390

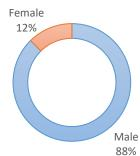
INFORMATION ON SOLDIERS TRANSITIONED TO OKLAHOMA (857)





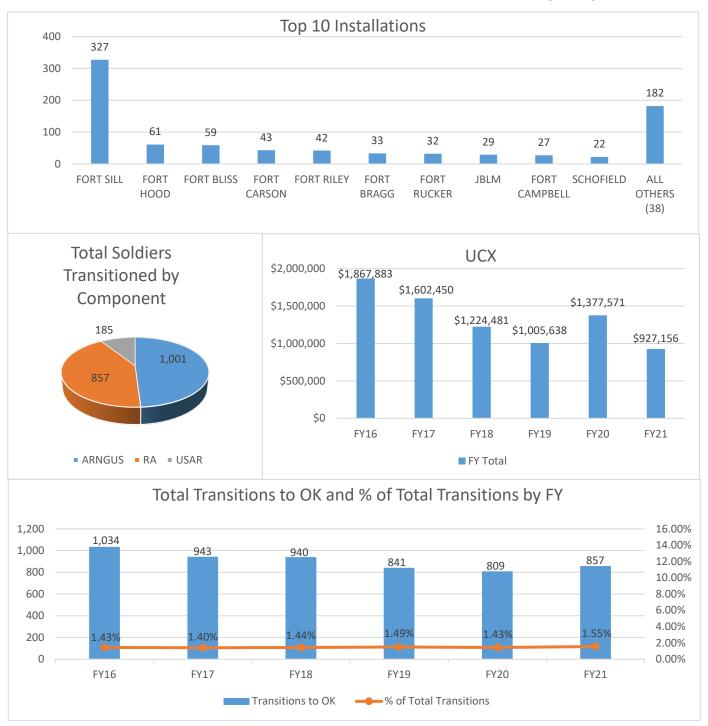






99

Information on Soldiers Transitioned to Oklahoma (857)



South Carolina

Sai	ıth	Caro	lina
7()	II II	caro	ıına

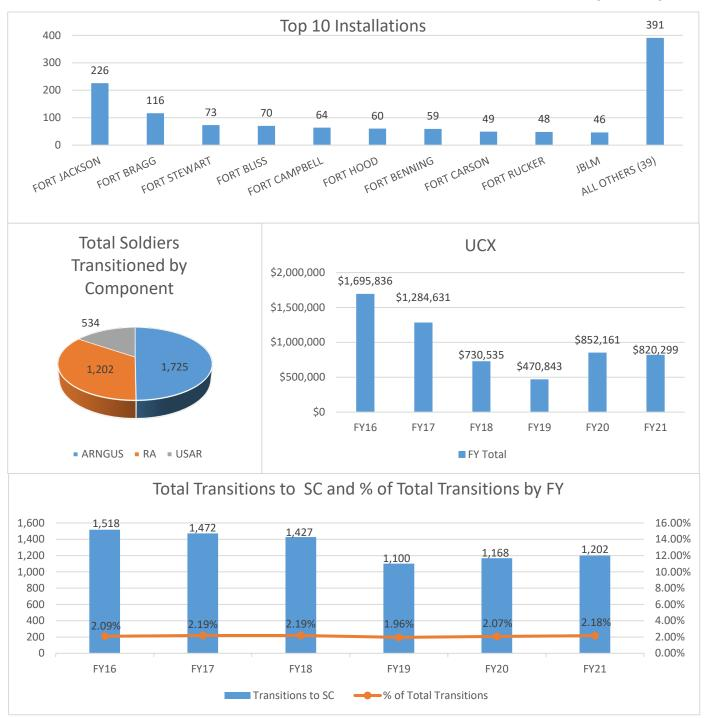
Total Army Records	55,247	
Total Soldiers Entered in SC	1,380	
Total from SC staying in SC	613	Loss of 767 South Carolinians
Total Soldiers Transitioned to SC	1,202	Gain of 589 non-South Carolini

Entered in SC (1,380)	Transitioned from a base in SC	51	Staying in SC	42	
	Fort Jackson 51(42/9)		Going to another state		9
	Transitioned from a base NOT in SC	1,329	Going to SC	571	
			Going to another state		758
Did not enter in SC (53,867)	Transitioned from a base in SC	676	Staying in SC	184	
			Going to another state		492
	Transitioned from a base NOT in SC	53,191	Going to SC	405	
			Going to another state		52,786
			Total to South Carolina	1,202	
			Total to another state		54,045

AGE INFORMATION ON SOLDIERS TRANSITIONED TO SOUTH CAROLINA (1,202) 55+ 21 600 45-54 450 35-44 231 511 300 199 25-34 477 311 84 150 66 17-24 376 28 3 0 100 200 300 400 500 E1-E4 E5-E6 E7+ 01-03 04-06 07+ W1-W5 Female Retirement **TOP 5 MOS SERIES** 21% 34% 11- Infantry 196 92- Quartermaster 151 25-Signal 91- Mechanics 81 Separation Male 42- Adjutant General 66% 79%

Carolinians

Information on Soldiers Transitioned to South Carolina (1,202)

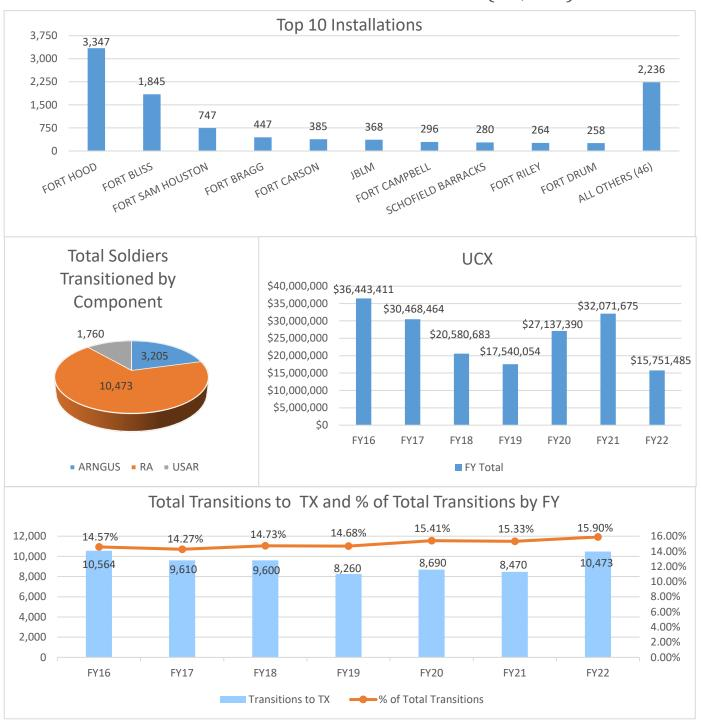


Texas

FY22 Texas Total Army Records Total Soldiers Entered in TX Total from TX staying in TX Total Soldiers Transitioned to TX Entered in TX (7,057) Did not enter in TX (58,807)		о ТХ	65,864 7,057 4,724 10,473 Transitioned from a base in TX 2,132 Fort Hood 1,198(1,099/99) Fort Bliss 700(592/108) Fort Sam Houston 234(213/21)			Loss of 2,333 Texans Gain of 5,749 non-Texans Staying in TX 1,904 Going to another state 228				
			Transitioned from a base NOT in TX			4,925	Going to TX Going to another state	2,820	2,105	
			Transitioned from a base in TX Transitioned from a base NOT in TX		10,114 48,693	Going to another state		6,079 46,979 55,391		
INFORMATION ON SOLDIERS TRANSITIONED TO TEXAS (10,473)				73)	AGE 55+ 86					
4,000 — 3,000 —	4,798							45-54 771 35-44	1,950	
2,000 — 1,000 —		3,086	1,421	492	449	4	223	25-34 17-24		4,122 3,544
0 —	E1-E4	E5-E6	E7+	01-03	04-06	07+	W1-W5	0 1,200	2,400 3,	600 4,800
Retirem 31%			aration 9%	92- Quarte 68- 91- Me	Infantry	OP 5 MOS S	1,11 949 935 792	Fema 19% 1,429 53		Male 81%

103

Information on Soldiers Transitioned to Texas (10,473)



Contact/ Company Information

Joseph Prestigiacomo Sr. Research Analyst Tanya Wright

Research Analyst

U.S. Army Soldier for Life 251 18th Street South, Arlington, VA 22202 Tel (703) 545-2637

Email: usarmy.pentagon.hqda-dcs-g-1.mbx.soldier-for-life@army.mil https://soldierforlife.army.mil/Transitioned-Soldier-Analytics







Last updated: 01/27/2023