SFL TRANSITION OVERVIEW PACKETNORTHEAST

2022

Transitioning Soldier Overview





Contents

Introduction	5
Northeast Region	4
Connecticut	5
Information on Soldiers Transitioned to Connecticut (305)	6
Delaware	7
Information on Soldiers Transitioned to Delaware (110)	8
Maine	9
Information on Soldiers Transitioned to Maine (160)	10
Maryland	11
Information on Soldiers Transitioned to Maryland (1,455)	12
Massachusetts	13
Information on Soldiers Transitioned to Massachusetts (543)	14
New Hampshire	15
Information on Soldiers Transitioned to New Hampshire (187)	16
New Jersey	17
Information on Soldiers Transitioned to New Jersey (657)	18
New York	19
Information on Soldiers Transitioned to New York (2,039)	20
Pennsylvania	21
Information on Soldiers Transitioned to Pennsylvania (1,242)	22
Virginia	23
Information on Soldiers Transitioned to Virginia (2,651)	24
West Virginia	25
Information on Soldiers Transitioned to West Virginia (224)	26
Contact/ Company Information	25

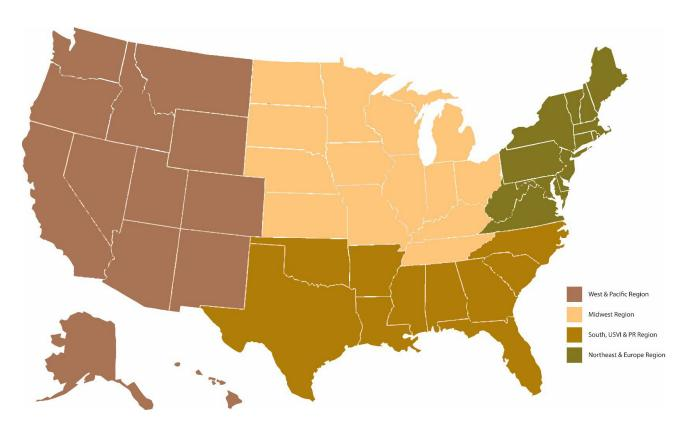
Introduction

SOLDIER FOR LIFE

Every year, roughly 62,000 Soldiers transition out of the Army*. To better serve this population, the Soldier for Life Analytics and Research team conducts a thorough investigation on the demographics of those that transitioned back into the civilian population, state by state. While we cannot know with exact certainty the number of Soldiers in our sampling that relocated to, or remained in, these areas, this is currently the best tool we have to speculate about the population and location for post service residency. In addition to assessing where Soldiers planned on residing after service, we simultaneously evaluated where they entered from. Each state overview is broken down by how many Soldiers entered service from that state, how many stated an intent to return/stay in that state, and how many non-state natives planned on

making that state their home. The data are further broken down by those individuals who transitioned from an installation within the state and those who transitioned from another state. Demographics are also provided on the bottom of each page for all Soldiers who planned on going to or staying in the state. All data presented in the following analysis is derived strictly from transitioned Soldiers' DD-214s, which is populated from the Army's TRANSPROC system. Data pulled spans the 2022 fiscal year (FY22).

It is important to note that this review may not include all states, if there is a low sample size and less than 100 soldiers that transitioned to that state.



Northeast Region

Northeast Director
MAJ Raymond Willson
Northeast Deputy Director
MSG Colin Cry



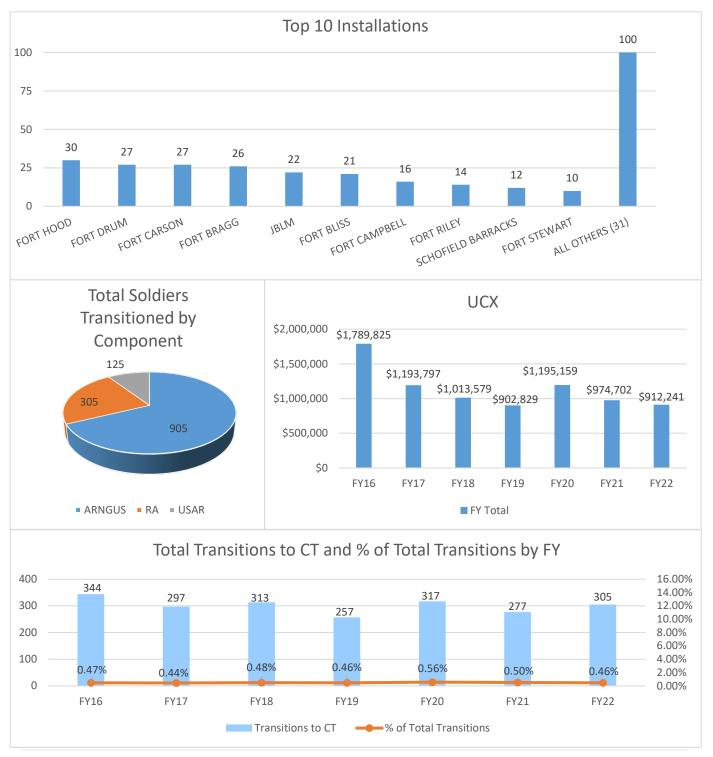
PAGE INTENTIONALLY LEFT BLANK

Connecticut

Total Arr Total Sol Total fro	nnecticut my Record diers Ente m CT Stay diers Trar	ered in CT			65,86 ⁴ 1 <u>5</u> 300	5	Loss of 10 Connecticuter Gain of 300 non- Connecticuters	rs	
			Transition	ed from a bas				0	
Enterea	in CT (15)		N/A	eu iroin a bas	se in Ci	0	Staying in CT Going to another state	U	0
			Transition	ed from a bas	se NOT in CT	15	Going to CT Going to another state	5	10
Did not e	enter in C	Т (65,849)	Transition	ed from a bas	se in CT	0	Staying in CT	0	
			Transition	ed from a bas	se NOT in CT	65,849	Going to another state Going to CT	300	0
							Going to another state Total to Connecticut	305	65,549
							Total to another state		65,559
	INFORM	ATION ON SOL	DIERS TRAN	SITIONED TO	O CONNECT	CUT (305)	AGE 55+ ■ 4		
200 -							45-54 1		
150 -							35-44 24		
100 -	191						25-34		130
50 -		60	12	32	8	2	17-24		146
U	E1-E4	E5-E6	E7+	01-03	04-06	W1-W5	0 50	0 100	150
R	etirement 11%	Separa 899	68 Er	11 Infantr 19 Armo Field Artiller nlisted Medica 91 Mechan	or ry al 2	OS SERIE 31 24 22 22	Female 12% 67	Ma 889	

Page | **5**

Information on Soldiers Transitioned to Connecticut (305)



Page | 6

Delaware

Separation

80%

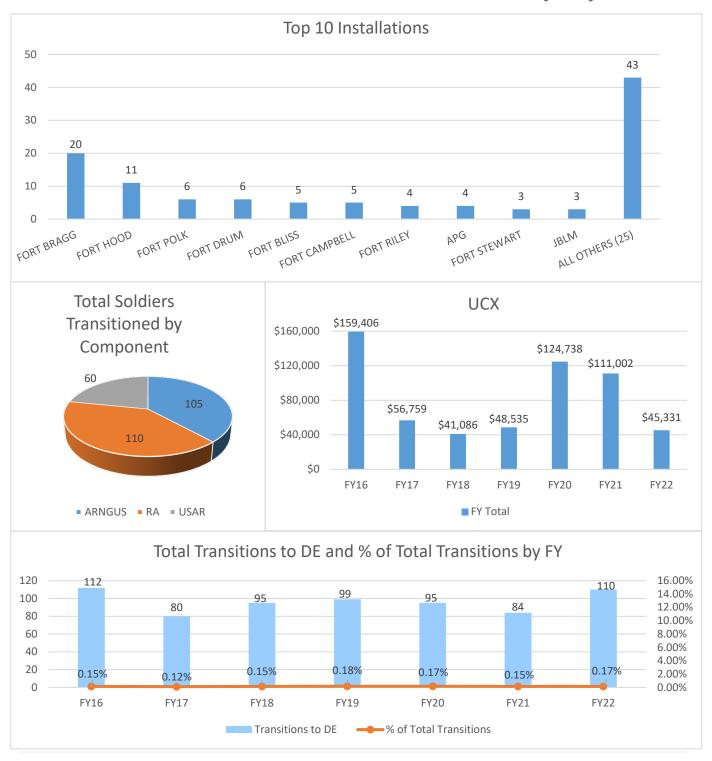
FY22 Delaware Total Army Records Total Soldiers Enter Total from ME Stay Total Soldiers Trans Entered in DE (6)	ed in DE ing in DE	Transition	ed from a ba:	65,864 6 2 110 se in DE	0	Loss of 4 Delawareans Gain of 108 non-Delaw Staying in DE	areans 0	
(1)		N/A			v	Going to another state	-	0
		Transition DE	ed from a bas	se NOT in	6	Going to DE Going to another state	2	4
Did not enter in DE	(65,858)	Transition	ed from a bas	se in DE	0	Staying in DE	0	0
			ed from a bas	se NOT in	65.050	Going to another state	100	0
		DE			65,858	Going to DE Going to another state	108	65,750
						Total to Delaware Total to another state	110	65,754
INFORMA	TION ON SOL	DIERS TRAN	SITIONED TO	O DELAWA	RE (110)	AGE 45-54 4		
40 — 54						35-44	13	
20 —	33	7	11	3	2	25-34	20	55
0 E1-E4	E5-E6	E7+	01-03	04-06	W1-W5	17-24 0	25 50	0 75
Retirement 20%			11 Infantr 25 Sign: Quartermaste 91 Mechan alisted Medica	al er ic	9 9 8	17 Fema 18%	le	

Page | 7

Male

82%

Information on Soldiers Transitioned to Delaware (110)



Page | 8

Maine

FY22 Maine 65,864 **Total Army Records** Total Soldiers Entered in ME 496 Total from ME Staying in ME 114 Loss of 382 Mainers **Total Soldiers Transitioned to ME** 160 Gain of 46 non-Mainers Entered in ME (496) Transitioned from a base in ME 0 Staying in ME 0 N/A Going to another state 0 Transitioned from a base NOT in ME 496 Going to ME 114 Going to another state 382 Transitioned from a base in ME Did not enter in ME (65,368) 0 Staying in ME 0 Going to another state 0 Transitioned from a base NOT in ME 65,368 Going to ME 46 Going to another state 65,322 **Total to Maine** 160 Total to another state 65,704 AGE INFORMATION ON SOLDIERS TRANSITIONED TO MAINE (160) 55+ 2 100 45-54 75 35-44 50 82 25-34 65 25 12 41 3 17-24 58 0 E1-E4 E5-E6 E7+ 01-03 04-06 W1-W5 0 25 50 75 Female Retirement **TOP 5 MOS SERIES** 27% 6% 11 Infantry 91 Mechanic **1**5 13 Field Artillery 13 19 Armor 10 Separation

Page | 9

94%

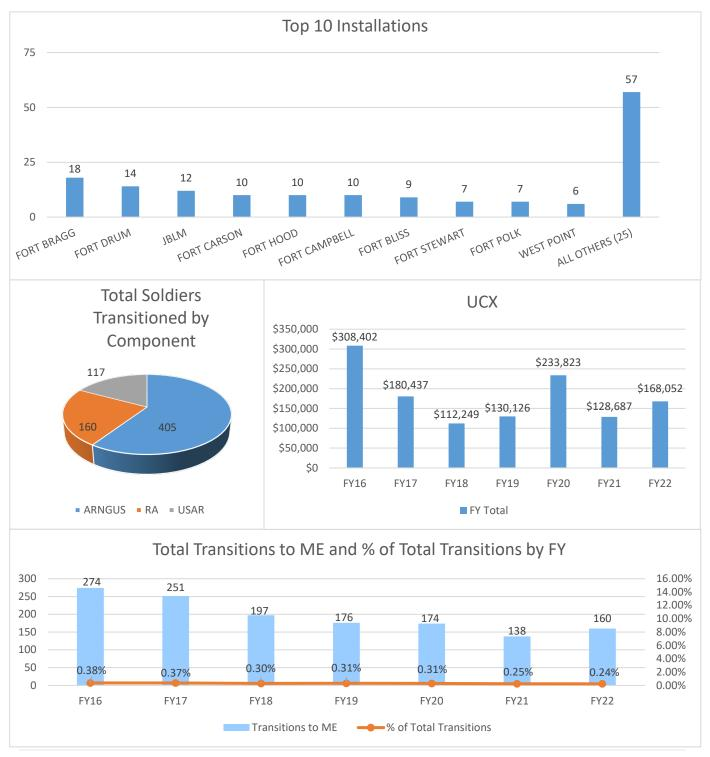
The above table and charts contain data extracted from the annual TRANSPROC report and is filtered to show Active Component Soldiers receiving either an Honorable or an Other than Honorable General Discharge. Some of the data in the above charts contain blank fields and may not reflect the total number of Soldiers transitioned to the state.

10

88 Transportation

73%

Information on Soldiers Transitioned to Maine (160)



Page | 10

Maryland

Total Solo Total fror Total Solo	ny Records diers Enter m MD Stay	ed in MD ing in MD itioned to N	Trar Fort Abe	nsitioned fro Meade 46(rdeen Provi	36/10) ng Ground		91	Loss of 1,058 Marylande Gain of 915 non-Marylan Staying in MD Going to another state		21
			Fort	ter Reed 24 Detrick 14(nsitioned fro	12/2)	IOT in MD	1,507	Going to MD Going to another state	470	1,037
Did not e	nter in MI	O (64,266)		nsitioned fro			1,003 63,263	Staying in MD Going to another state Going to MD Going to another state Total to Maryland Total to another state	487 428 1,455	516 62,835 64,409
600 - 400 -	NFORMAT 515	TION ON SC	LDIERS 1	ransitioi	NED TO M.	ARYLAND	(1,455)	AGE 55+ 23 45-54 163 35-44 25-34	318	611
200 -	E1-E4	E5-E6	216 E7+	87 01-03	140 04-06	3	36 W1-W5	17-24	340 350 5	525 700
Retiremen 37%	nt				telligence 25 Signal 1 Infantry	ГОР 5 М	OS SERI	ES 19% 227 213 169		

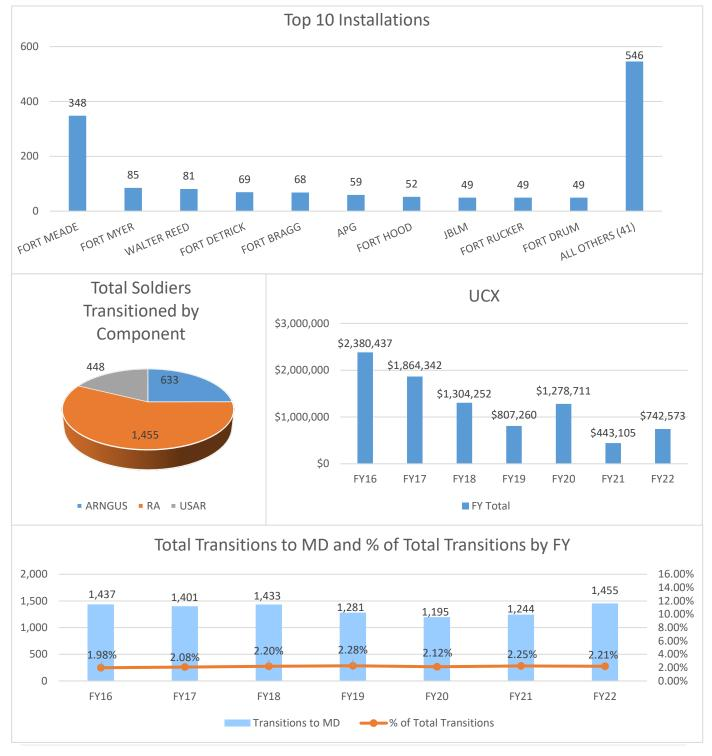
Page | **11**

The above table and charts contain data extracted from the annual TRANSPROC report and is filtered to show Active Component Soldiers receiving either an Honorable or an Other than Honorable General Discharge. Some of the data in the above charts contain blank fields and may not reflect the total number of Soldiers transitioned to the state.

68 Enlisted Medical 92 Quartermaster

Separation 63%


Information on Soldiers Transitioned to Maryland (1,455)



Page | 12

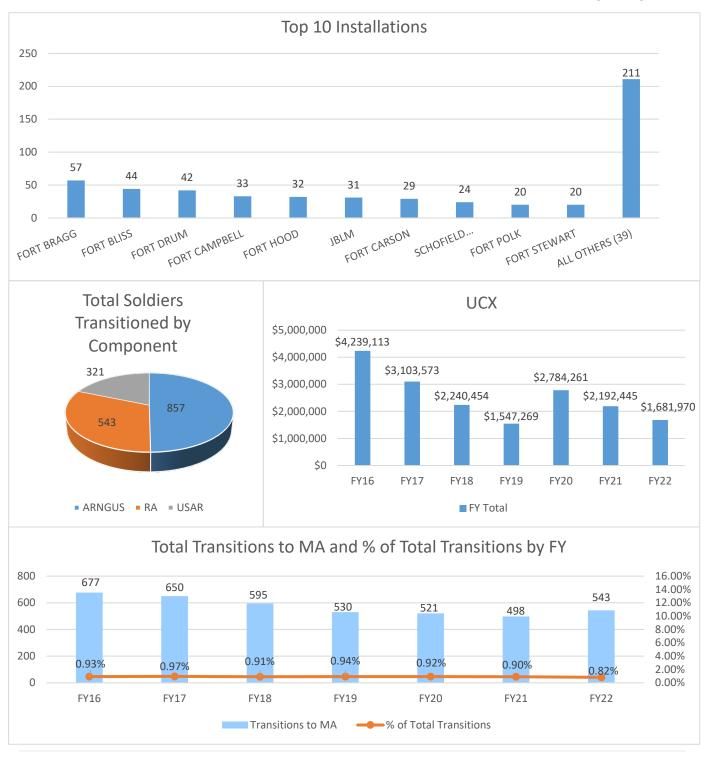
Massachusetts

FY22 Massachusetts Total Army Records 65,864 Total Soldiers Entered in MA 1,163 Total from MA Staying in MA 327 Loss of 836 Massachusettsans **Total Soldiers Transitioned to MA** 543 Gain of 216 non-Massachusettsans Entered in MA (1,163) Transitioned from a base in MA Staying in MA 0 N/A Going to another state 0 Transitioned from a base NOT in MA 1,163 Going to MA 327 Going to another state 836 Transitioned from a base in MA Did not enter in MA (64,701) 0 Staying in MA 0 Going to another state 0 Transitioned from a base NOT in MA 64,701 Going to MA 216 Going to another state 64,485 **Total to Massachusetts** 543 Total to another state 65,321 INFORMATION ON SOLDIERS TRANSITIONED TO MASSACHUSETTS (543) **AGE** 300 55+ 1



Page | **13**

Information on Soldiers Transitioned to Massachusetts (543)



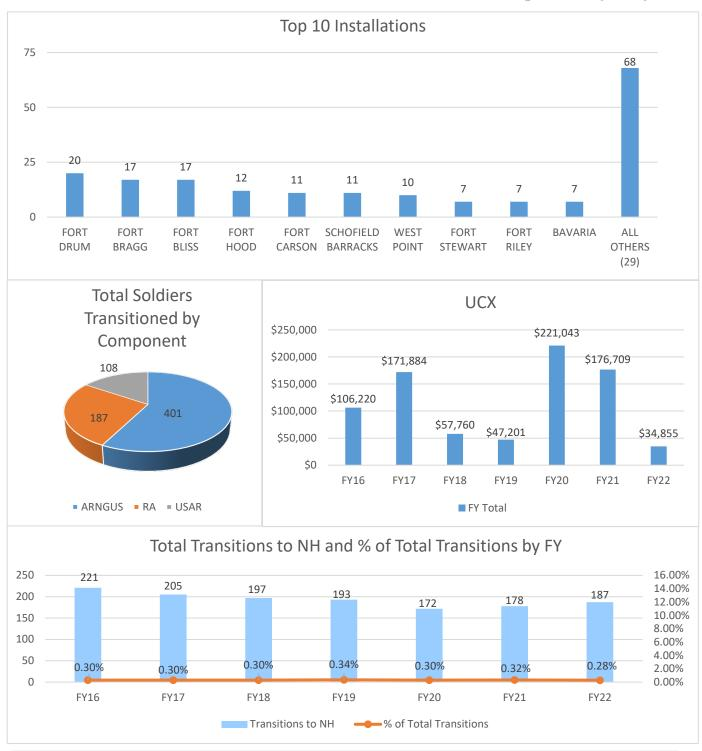
Page | **14**

New Hampshire

FY22 New Hampshire Total Army Records Total Soldiers Entered in NH Total from NH Staying in NH Total Soldiers Transitioned to NH	65,864 8 6 187	Loss of 2 New Hampshirites Gain of 181 non-New Hampshirites
Entered in NH (8)	Transitioned from a base in NH NA	Staying in NH 0 Going to another state 0
	Transitioned from a base NOT in NH	Going to NH 6 Going to another state 2
Did not enter in NH (65,856)	Transitioned from a base in NH Transitioned from a base NOT in NH 65,85	Staying in NH 0 Going to another state 0 Going to NH 181 Going to another state 65,675 Total to New Hampshire Total to another state 65,677
INFORMATION ON SOLI	DIERS TRANSITIONED TO NEW HAMPSHIRE (55+ 1 45-54 13
50 — 90 25 — 54 0 — E1-E4 E5-E6	9 18 12 E7+ 01-03 04-06 W1-W	35-44 18 25-34 71 17-24 84
Retirement 24% Separation 76%	TOP 5 MOS SERION 11 Infantry 12 Engineers 19 Armor 13 Field Artillery 31 Military Police 11 Infantry 12 Engineers 13 14 13 13 14 15 15 15 15 15 15 15 15 15 15 15 15 15	0 25 50 75 100 Female

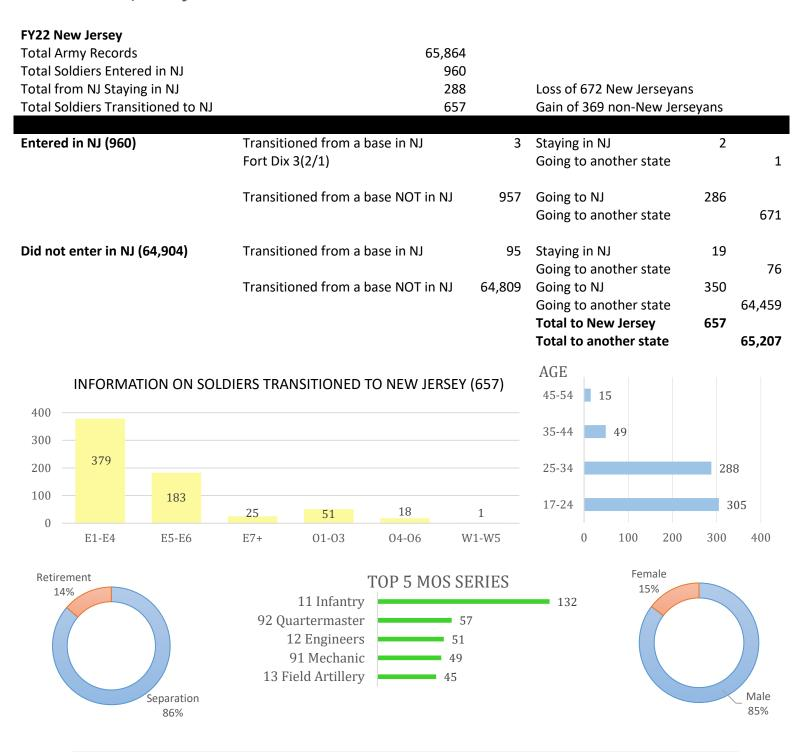
Page | **15**

Information on Soldiers Transitioned to New Hampshire (187)



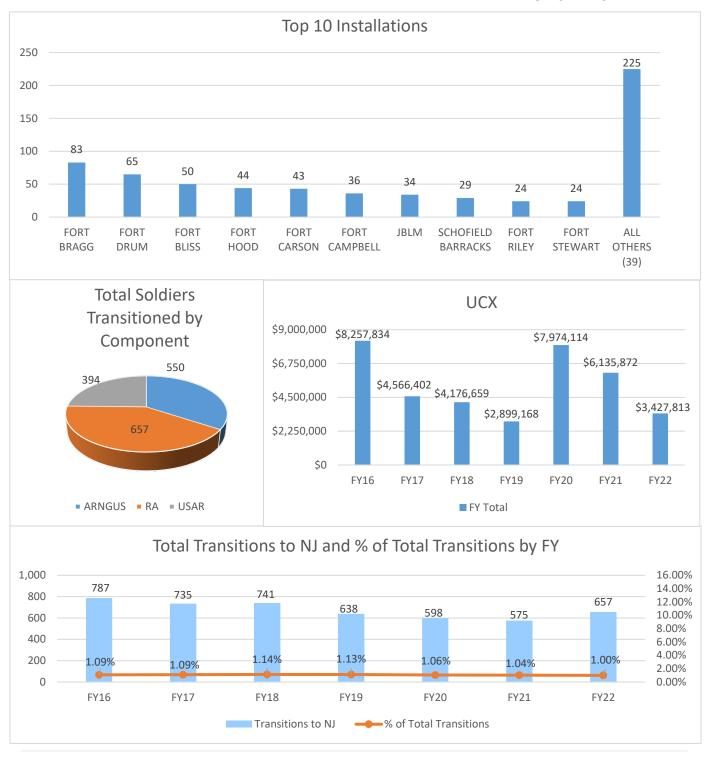
Page | 16

New Jersey



Page | 17

Information on Soldiers Transitioned to New Jersey (657)



Page | 18

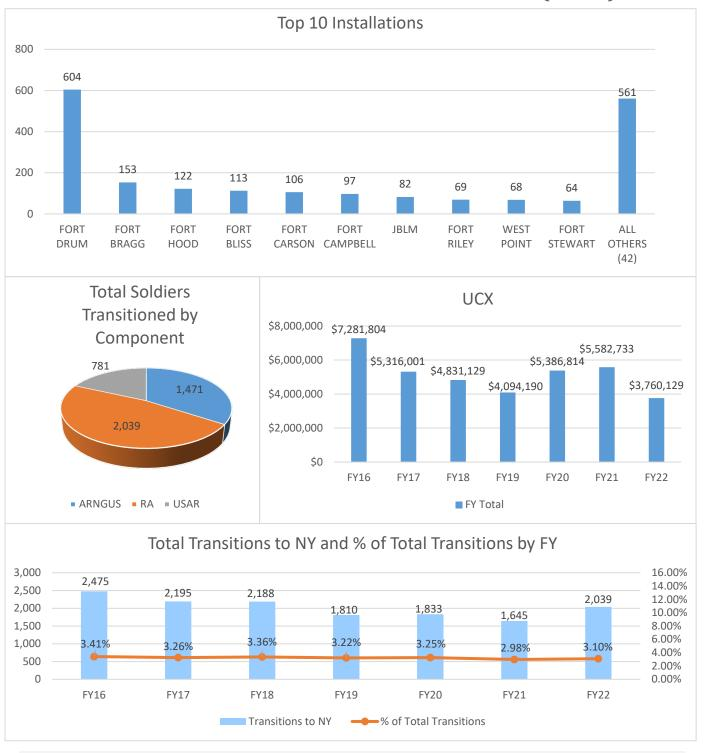
79%

New York

FY22 New York Total Army Records 65,864 **Total Soldiers Entered in NY** 4,296 Total from NY Staying in NY 1,351 Loss of 2.945 New Yorkers Total Soldiers Transitioned to NY 2.039 Gain of 688 non-New Yorkers Entered in NY (4,296) Transitioned from a base in NY 434 Staying in NY 283 Fort Drum 345(246/99) 151 Going to another state West Point 89(37/52) Transitioned from a base NOT in NY 3,862 Going to NY 1,068 2,794 Going to another state Did not enter in NY (61,568) Transitioned from a base in NY 2,686 Staying in NY 389 Going to another state 2,297 Transitioned from a base NOT in NY 299 58,882 Going to NY Going to another state 58,583 **Total to New York** 2,039 Total to another state 63,825 AGE INFORMATION ON SOLDIERS TRANSITIONED TO NEW YORK (2,039) 55+ 10 1,200 45-54 92 900 35-44 1,119 600 25-34 910 300 529 158 148 22 17-24 756 63 E1-E4 E5-E6 E7+ 01-03 04-06 W1-W5 500 1,000 Female Retirement 15% 21% **TOP 5 MOS SERIES** 11 Infantry 408 92 Quartermaster 212 91 Mechanic **1**81 13 Field Artillery 140 12 Engineers Male 130 85% Separation

Page | 19

Information on Soldiers Transitioned to New York (2,039)



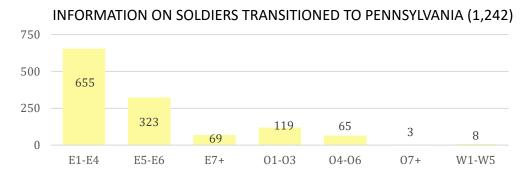
Page | 20

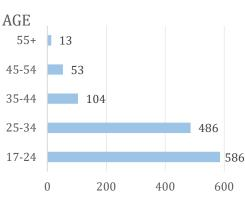
Pennsylvania

FY22 Pennsylvania

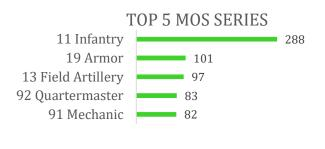
Total Army Records	65,864	
Total Soldiers Entered in PA	1,395	
Total from PA Staying in PA	583	Loss of 812 Pennsylvanians
Total Soldiers Transitioned to PA	1,242	Gain of 659 non-Pennsylvanians

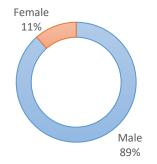
Entered in PA (1,395)	Transitioned from a base in PA Carlisle Barracks 5(5/0)	5	Staying in PA Going to another state	5	0
	Transitioned from a base NOT in PA	1,390	Going to PA Going to another state	578	812
Did not enter in PA (64,469)	Transitioned from a base in PA	57	Staying in PA Going to another state	31	26
	Transitioned from a base NOT in PA	64,412	Going to PA Going to another state Total to Pennsylvania Total to another state	628 1,242	63,784 64,622





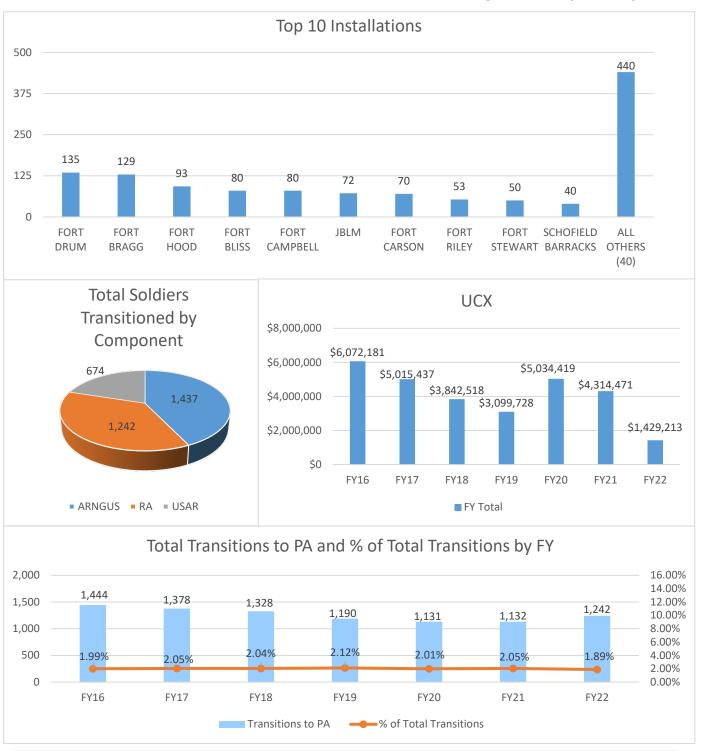






Page | 21

Information on Soldiers Transitioned to Pennsylvania (1,242)



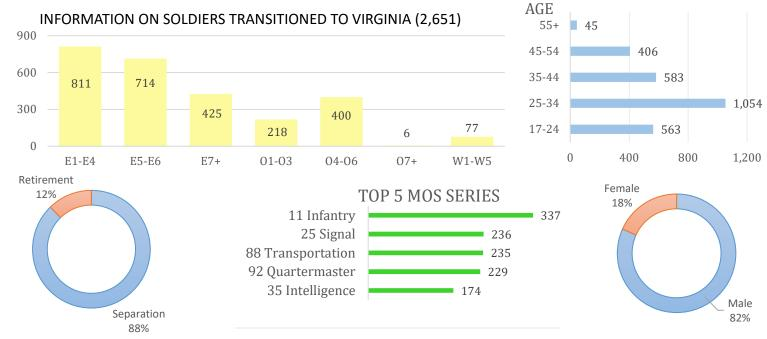
Page | 22

Virginia

FY22	1/1:54	~ini~
- 1 <i>/ /</i>	viii	JIIIIA

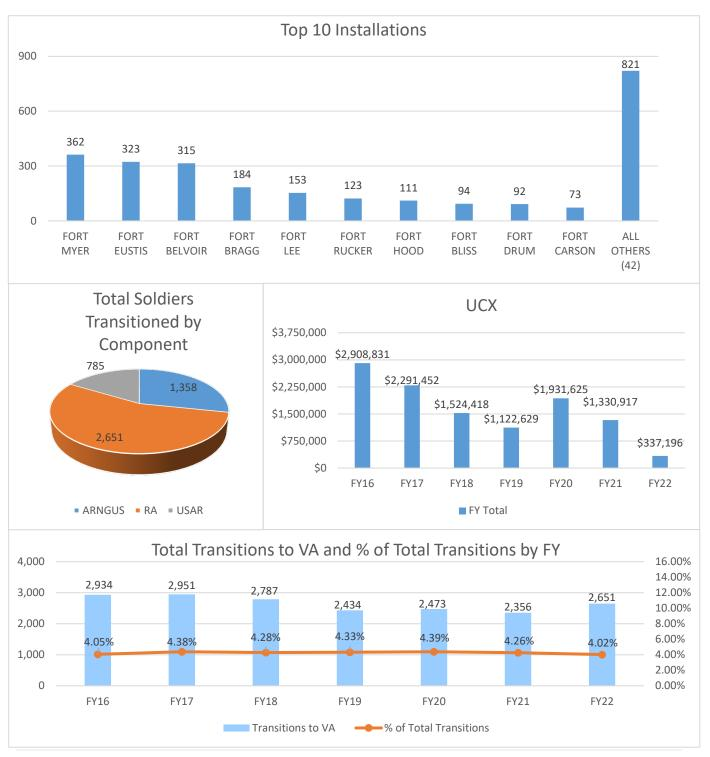
Total Army Records	65,864	
Total Soldiers Entered in VA	1,744	
Total from VA Staying in VA	681	Loss of 1,063 Virginians
Total Soldiers Transitioned to VA	2,651	Gain of 1,970 non-Virginians

Entered in VA (1,744)	Transitioned from a base in VA	181	Staying in VA	135	
	Fort Eustis 71(54/17)		Going to another state		46
	Fort Myer 38(25/13)				
	Fort Lee 37(29/8)				
	Fort Belvoir 35(27/8)				
	Transitioned from a base NOT in VA	1,563	Going to VA	546	
			Going to another state		1,017
Did not enter in VA (64,120)	Transitioned from a base in VA	2,416	Staying in VA	1,018	
			Going to another state		1,398
	Transitioned from a base NOT in VA	61,704	Going to VA	952	
			Going to another state		60,752
			Total to Virginia	2,651	
			Total to another state		63,213



rage | 23

Information on Soldiers Transitioned to Virginia (2,651)



Page | 24

73%

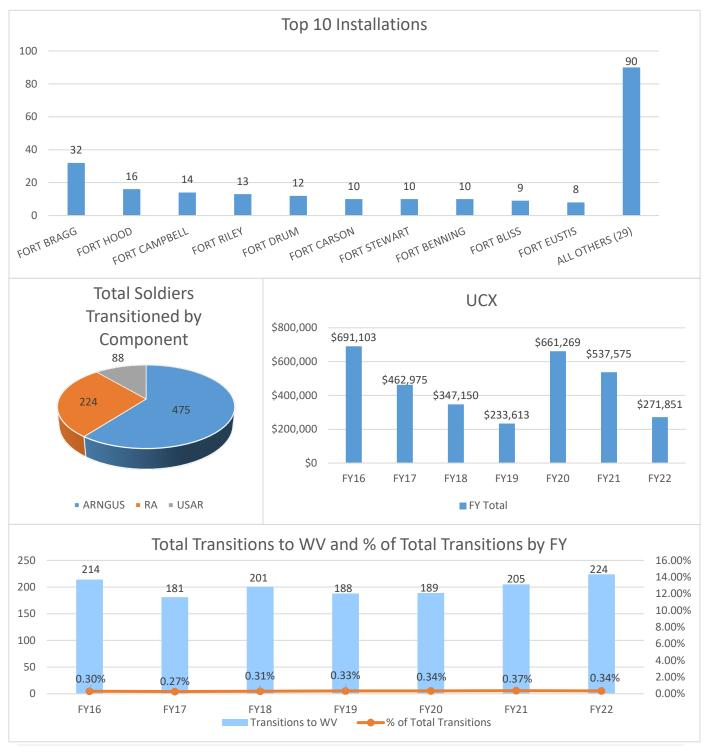
West Virginia

FY22 West Virginia Total Army Records Total Soldiers Entered in WV Total from WV Staying in WV Total Soldiers Transitioned to WV	65,864 379 81 224	Loss of 298 West Virginians Gain of 143 non-West Virginians
Entered in WV (379)	Transitioned from a base in WV N/A	0 Staying in WV 0 Going to another state 0
	Transitioned from a base NOT in WV	Going to WV 81 Going to another state 298
Did not enter in WV (65,485)	Transitioned from a base in WV	0 Staying in WV 0 Going to another state 0
	Transitioned from a base NOT in WV 65,4	Going to WV 143 Going to another state 65,342 Total to West Virginia 224 Total to another state 65,640
100 — 120 50 — 56	IERS TRANSITIONED TO WEST VIRGINIA (22	AGE 55+ 3 45-54 13 35-44 28 25-34 77
0 E1-E4 E5-E6	17 12 10 9 E7+ 01-03 04-06 W1-W	17-24 103
Retirement 27% Separation	TOP 5 MOS SEF 11 Infantry 13 Field Artillery 19 Armor 91 Mechanic 12 Engineers 14	0 50 100 150 RIES 44 Male

Page | **25**

91%

Information on Soldiers Transitioned to West Virginia (224)



Page | 26

CONTACTS

Contact/ Company Information

Joseph Prestigiacomo Sr. Research Analyst Tanya Wright

Research Analyst

U.S. Army Soldier for Life 251 18th Street South, Arlington, VA 22202 Tel (703) 545-2637

Email: usarmy.pentagon.hqda-dcs-g-1.mbx.soldier-for-life@army.mil https://soldierforlife.army.mil/Transitioned-Soldier-Analytics







Last updated: 1/27/2023