

Pennsylvania

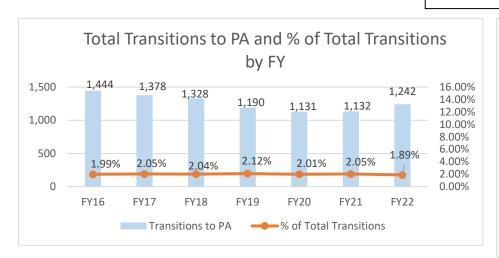


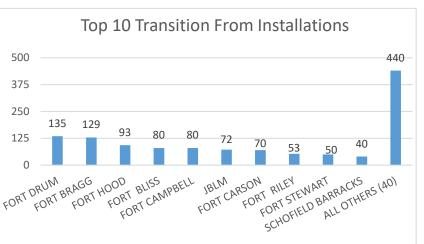
Pennsylvania ranked 15th in Regular Army (RA) soldier transitions. 2% (1,242) of the RA population for FY22 transitioned to Pennsylvania.

| Top 5 MSAs* in PA | FY22 Transitioned Soldiers |
|-------------------|----------------------------|
| **Philadelphia | 290 |
| Pittsburgh | 209 |
| **Harrisburg | 90 |
| York | 78 |
| Allentown | 61 |

PA FY22 RA Transitions

- > 65,864 (left the Army)
- > 1,395 (Joined in PA)
- > 583 (returned to PA; about 69% loss)
- > **659** (outsiders moved to PA)
- **1,242** to PA





^{*}MSA stands for Metropolitan Statistical Area. A MSA is a predetermined land area that contains a population center with at least 50,000 people residing within its borders (Census Bureau). Some of the MSAs cross state lines but the numbers only represent the PA side of the MSA.

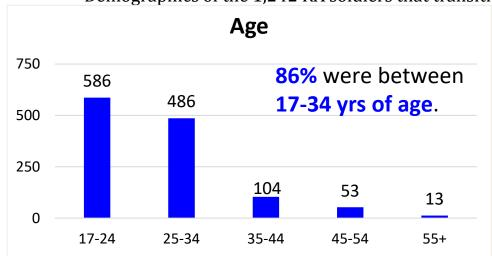
^{**} represents an installation at that MSA.

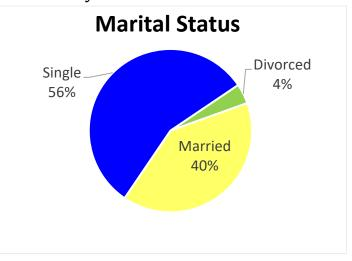


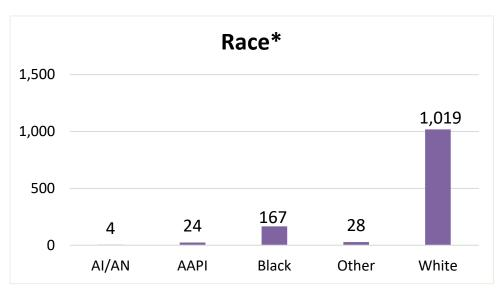
Pennsylvania

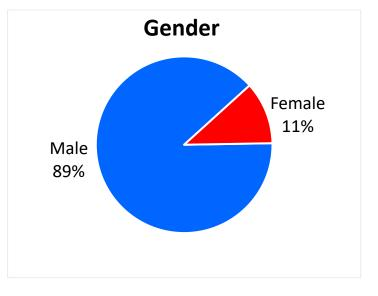


Demographics of the 1,242 RA soldiers that transitioned to Pennsylvania in FY22.









^{*}Note: AAPI= Asian Pacific Islander AI/AN= American Indian/ Alaska Native



Pennsylvania



Demographics of RA Soldiers that transitioned to Pennsylvania in FY22

