





Ohio ranked 13th in Regular Army (RA) soldier transitions. 2% (1,409) of the RA population for FY22 transitioned to Ohio.

 $\geq$ 

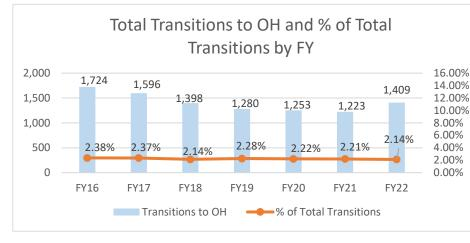
 $\triangleright$ 

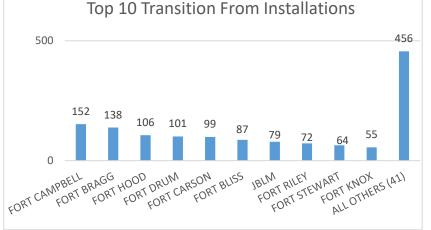
Top 5 MSAs* in OH	FY22 Transitioned Soldiers
Columbus	234
Cleveland	226
Cincinnati	218
Dayton	110
Toledo	85

## **OH FY22 RA Transitions**

- 65,864 (left the Army)
  - **2,084** (Joined in OH)
  - 1,086 (returned to OH; about 48% loss)
    - 323 (outsiders moved to OH)

## **1,409** to OH





\*MSA stands for Metropolitan Statistical Area. A MSA is a predetermined land area that contains a population center with at least 50,000 people residing within its borders (Census Bureau). Some MSAs split states however the numbers only reflect those that transitioned to the OH side of the MSA. \*\* represents an installation at that MSA.

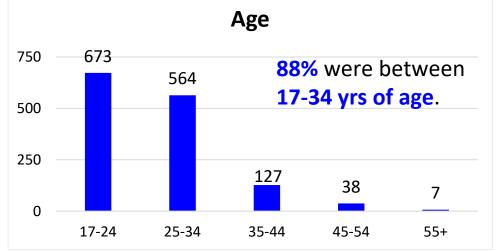
Victory Starts Here!

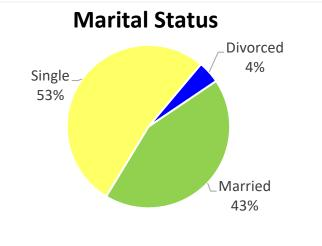


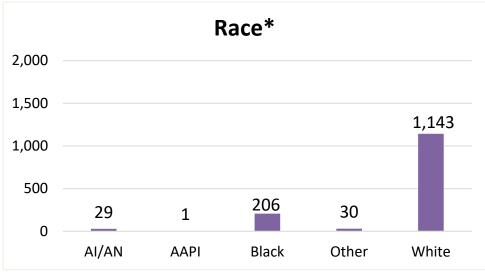


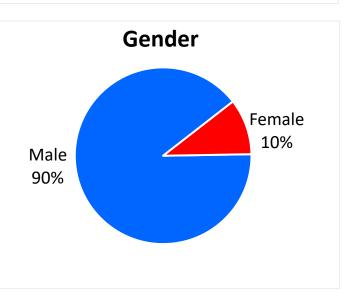


Demographics of the 1,409 RA soldiers that transitioned to Ohio in FY22.









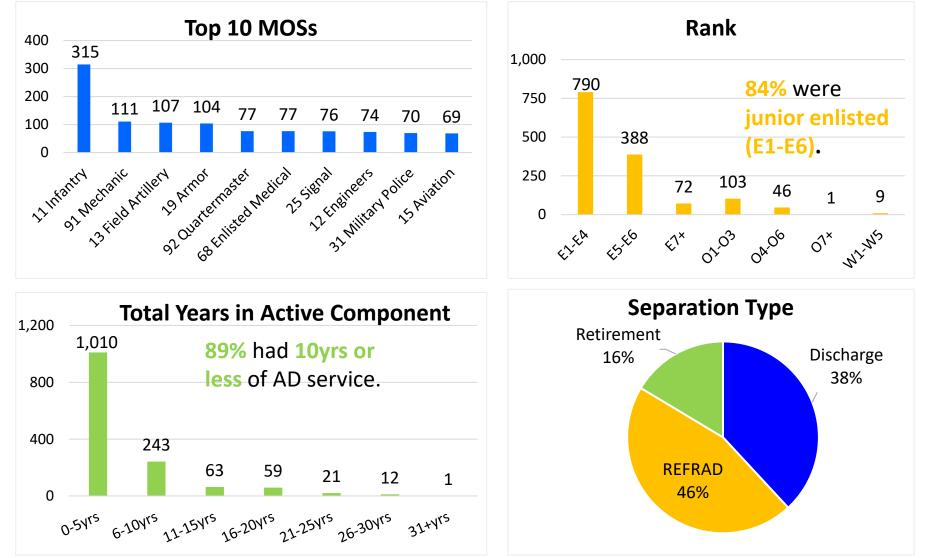
\*Note: AAPI= Asian Pacific Islander AI/AN= American Indian/ Alaska Native







Demographics of RA Soldiers that transitioned to Ohio in FY22



## Victory Starts Here!