





Alaska ranked 29th in Regular Army (RA) soldier transitions. 1% (476) of the RA population for FY23 transitioned to Alaska.

 \succ

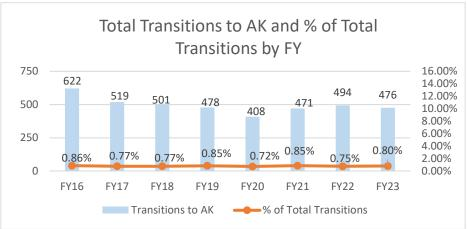
 \triangleright

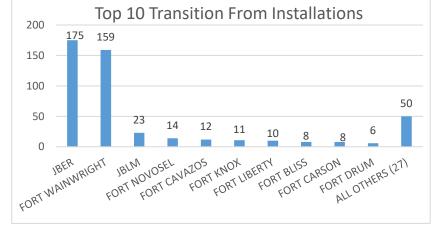
Top MSAs* in AK	FY23 Transitioned Soldiers
**Anchorage	246
**Fairbanks	179
N/A Rural	49

AK FY23 RA Transitions

- 59,535 (left the Army)
 - **145** (Joined in AK)
 - **48** (returned to AK; about 67% loss)
 - 428 (outsiders moved to AK)

476 to AK





* MSA stands for Metropolitan Statistical Area. A MSA is a predetermined land area that contains a population center with at least 50,000 people residing within its borders. A Micropolitan Area has a population center of at least 10,000 but less than 50,000 (Census Bureau). N/A Rural describes an area that is considered a Micropolitan Area, or less in population. **ALL** data represents **ONLY** those with Honorable/general service.

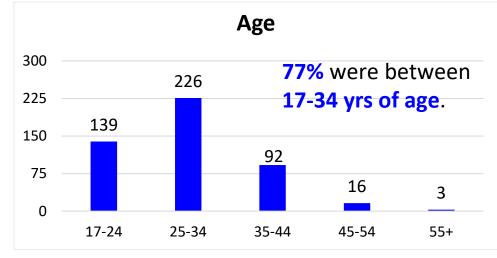
** represents an installation at that MSA.

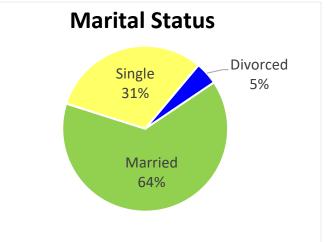


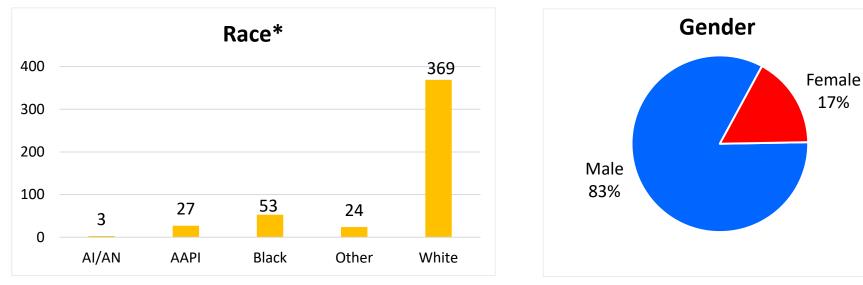




Demographics of the 476 RA soldiers that transitioned to Alaska in FY23.







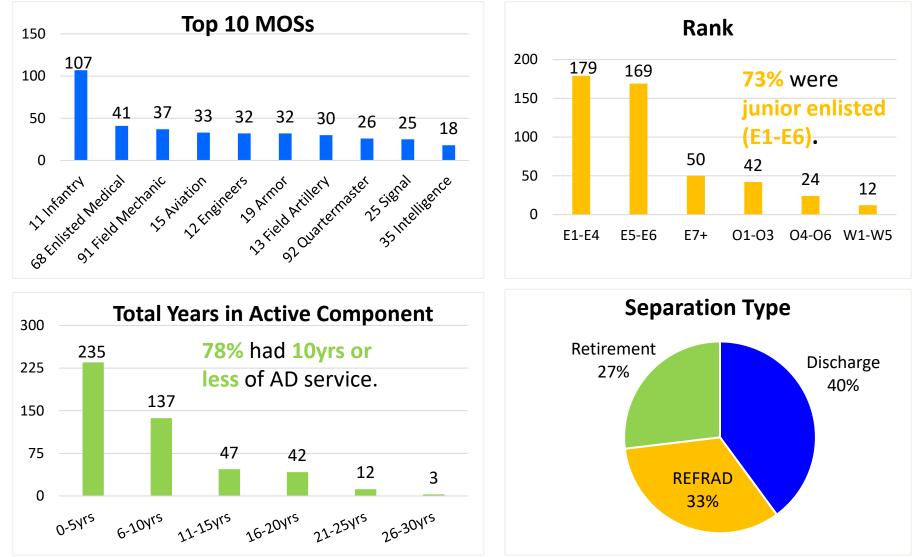
*Note: AI/AN= American Indian/Alaska Native; AAPI= Asian American Pacific Islander; Other= blanks, other and unknown







Demographics of RA Soldiers that transitioned to Alaska in FY23



Victory Starts Here!