SFL TRANSITION OVERVIEW PACKET

2021

Transitioning Soldier Overview Tanya Wright, Joseph Prestigiacomo Final Draft 28 January 2022



Contents

Introduction	5
Western Region	
Alaska	7
Information on Soldiers Transitioned to Alaska (471)	
Arizona	
Information on Soldiers Transitioned to Arizona (1,188)	10
California	11
Information on Soldiers Transitioned to California (3,742)	12
Colorado	13
Information on Soldiers Transitioned to Colorado (2,195)	14
Hawaii	15
Information on Soldiers Transitioned to Hawaii (591)	16
Idaho	17
Information on Soldiers Transitioned to Idaho (272)	18
Montana	19
Information on Soldiers Transitioned to Montana (146)	20
New Mexico	21
Information on Soldiers Transitioned to New Mexico (320)	22
Nevada	23
Information on Soldiers Transitioned to Nevada (394)	24
Oregon	25
Information on Soldiers Transitioned to Oregon (426)	26
Utah	27
Information on Soldiers Transitioned to Utah (279)	
Washington	29
Information on Soldiers Transitioned to Washington (2,159)	30

Midwestern Region	31
Illinois	33
Information on Soldiers Transitioned to Illinois (1,079)	34
Indiana	35
Information on Soldiers Transitioned to Indiana (807)	36
Iowa	37
Information on Soldiers Transitioned to Iowa (224)	38
Kansas	39
Information on Soldiers Transitioned to Kansas (850)	40
Kentucky	41
Information on Soldiers Transitioned to Kentucky (881)	42
Michigan	43
Information on Soldiers Transitioned to Michigan (826)	44
Minnesota	45
Information on Soldiers Transitioned to Minnesota (332)	46
Missouri	47
Information on Soldiers Transitioned to Missouri (942)	48
Nebraska	49
Information on Soldiers Transitioned to Nebraska (180)	50
Ohio	51
Information on Soldiers Transitioned to Ohio (1,223)	52
Tennessee	53
Information on Soldiers Transitioned to Tennessee (2,119)	54
Wisconsin	55
Information on Soldiers Transitioned to Wisconsin (511)	56
Northeast Region	57
Connecticut	59
Information on Soldiers Transitioned to Connecticut (277)	60

Maine	61
Information on Soldiers Transitioned to Maine (138)	62
Maryland	63
Information on Soldiers Transitioned to Maryland (1,244)	64
Massachusetts	65
Information on Soldiers Transitioned to Massachusetts (498)	66
New Hampshire	67
Information on Soldiers Transitioned to New Hampshire (178)	68
New Jersey	69
Information on Soldiers Transitioned to New Jersey (575)	70
New York	71
Information on Soldiers Transitioned to New York (1,645)	72
Pennsylvania	73
Information on Soldiers Transitioned to Pennsylvania (1,132)	74
Virginia	75
Information on Soldiers Transitioned to Virginia (2,356)	76
West Virginia	77
Information on Soldiers Transitioned to West Virginia (205)	78
Southern Region	79
Alabama	81
Information on Soldiers Transitioned to Alabama (1,475)	82
Arkansas	83
Information on Soldiers Transitioned to Arkansas (373)	84
Florida	85
Information on Soldiers Transitioned to Florida (3,738)	86
Georgia	87
Information on Soldiers Transitioned to Georgia (3,412)	88
Louisiana	89

Information on Soldiers Transitioned to Louisiana (640)	90
Mississippi	91
Information on Soldiers Transitioned to Mississippi (338)	92
North Carolina	93
Information on Soldiers Transitioned to North Carolina (3,525)	94
Oklahoma	95
Information on Soldiers Transitioned to Oklahoma (857)	96
South Carolina	97
Information on Soldiers Transitioned to South Carolina (1,202)	98
Texas	99
Information on Soldiers Transitioned to Texas (8,470)	100
Contact Information	101
Company Information	101

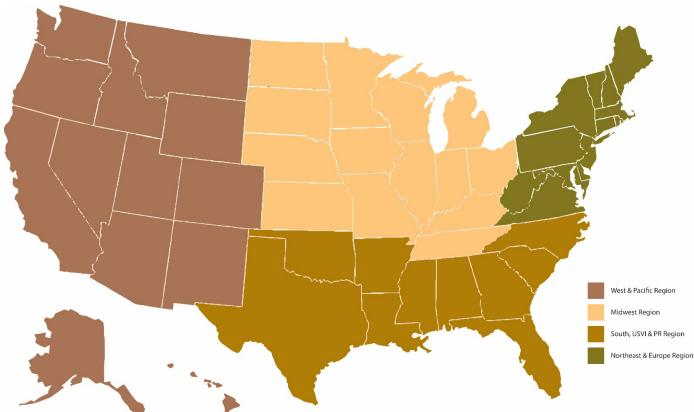
Introduction

SOLDIER FOR LIFE

Every year, roughly 62,000 Soldiers transition out of the Army*. In order to better serve this population, the Soldier for Life Analytics and Research team conducts a thorough investigation on the demographics of those that transitioned back into the civilian population, state by state. While we cannot know with exact certainty the number of Soldiers in our sampling that relocated to, or remained in, these areas, this is currently the best tool we have to speculate about the population and location for post service residency. In addition to assessing where Soldiers planned on residing after service, we simultaneously evaluated where they entered from. Each state overview is broken down by how many Soldiers entered service from that state, how many stated an intent to return/stay in that state, and how many non-state natives planned on making that state their home. The data are further

broken down by those individuals who transitioned from an installation within the state and those who transitioned from another state. Demographics are also provided on the bottom of each page for all Soldiers who planned on going to or staying in the state. All data presented in the following analysis is derived strictly from transitioned Soldiers' DD-214s, which is populated from the Army's TRANSPROC system. Data pulled spans the 2021 fiscal year (FY21).

It is important to note that this review may not include all states if there is a low sample size and less than 100 soldiers that transitioned to that state.



*Transition data only includes Soldiers within the Army's Active component and does account for National Guard or Reservists.

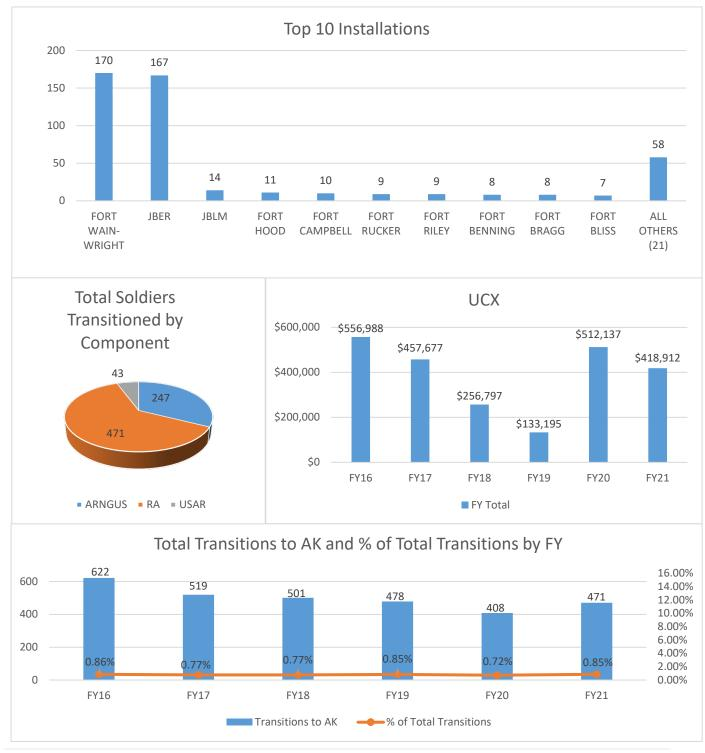
Western Region

Contact Information: LTC Cassandra Owens cassandra.m.owens.mil@mail.mil



Alaska

Alaska Total Army Records Total Soldiers Entered in AK Total from AK staying in AK Total Soldiers Transitioned to A		55,247 147 69 471	Loss of 78 Alaskans Gain of 402 non-Alaskan	S
Entered in AK (147)	Transitioned from a base in AK Fort Wainwright 9(6/3) JB ELMENDORF-RICHARDSON 8(6	17	Staying in AK Going to another state	12 5
	Transitioned from a base NOT in	AK 130	Going to AK Going to another state	57 73
Did not enter in AK (55,100)	Transitioned from a base in AK	1,536	Staying in AK Going to another state	325 1,211
	Transitioned from a base NOT in	AK 53,564	Going to AK	77
			Going to another state Total to Alaska	53,487 471
			Total to another state	54,776
INFORMATION ON SOLE	DIERS TRANSITIONED TO ALASKA	A (471)	AGE 55+ 3	
200			45-54 30	
150 —			35-44	99
100 - 165 - 172	75		25-34	208
50 — —	26 20) 13	17-24	131
0E1-E4 E5-E6	E7+ 01-03 04-	06 W1-W5	Femal	e
Retirement 33%	TOP 5 11 - Infantry 92 - Quartermaster 68 - Medical 91 - Mechanics eparation 13 - Field Artillery 67%	43 43 38 38 33	- 117	Male 85%



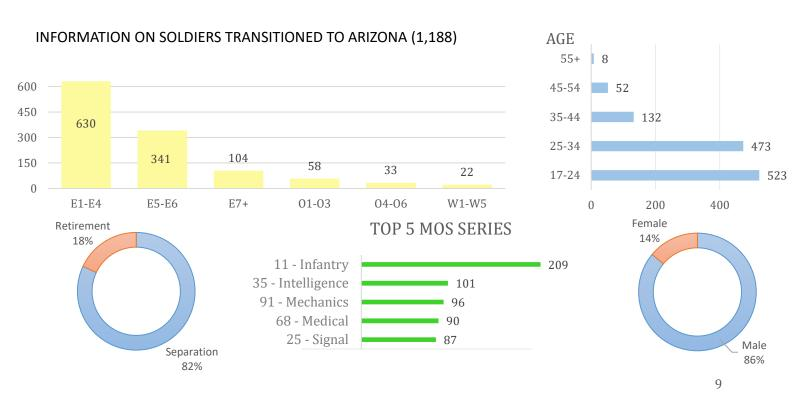
Information on Soldiers Transitioned to Alaska (471)

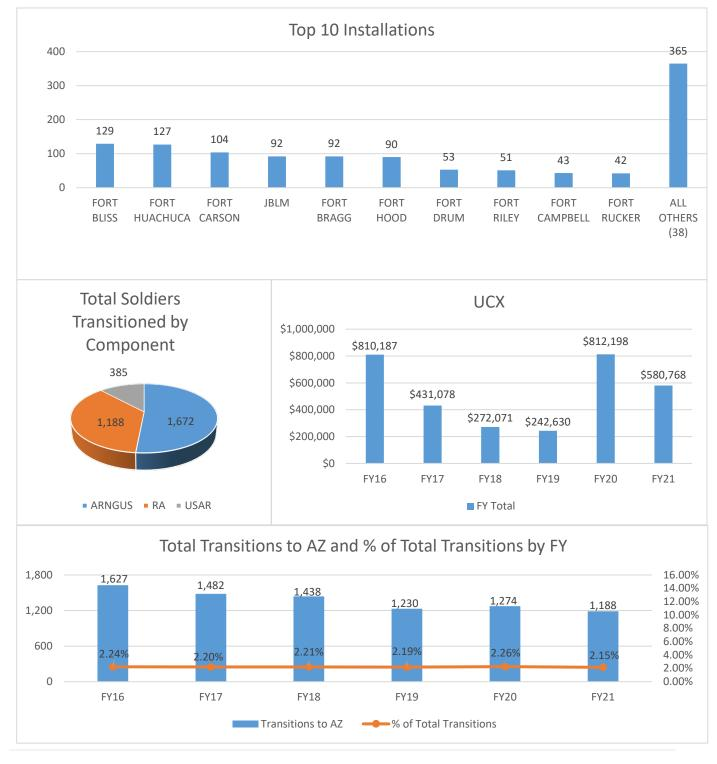
The above table and charts contain data extracted from the annual TRANSPROC report and is filtered to show Active Component Soldiers receiving either an Honorable or an Other than Honorable General Discharge. Some of the data in the above charts contain blank fields and may not reflect the Total number of Soldiers Transitioned to the state.

8

Arizona

Arizona					
Total Army Records	55,2	47			
Total Soldiers Entered in AZ	1,3	33			
Total from AZ staying in AZ	7	65	Loss of 568 Arizonans		
Total Soldiers Transitioned to	AZ 1,1	88	Gain of 423 non-Arizona	ans	
Entered in AZ (1,33)	Transitioned from a base in AZ	29	Staying in AZ	28	
	Fort Huachuca 29(28/1)		Going to another state		1
	Transitioned from a base NOT in AZ	1,304	Going to AZ	737	
			Going to another state		567
Did not enter in AZ (53,914)	Transitioned from a base in AZ	269	Staying in AZ	99	
			Going to another state		170
	Transitioned from a base NOT in AZ	53,645	Going to AZ	324	
			Going to another state		53,321
			Total to Arizona	1,188	
			Total to another state		54,059





Information on Soldiers Transitioned to Arizona (1,188)

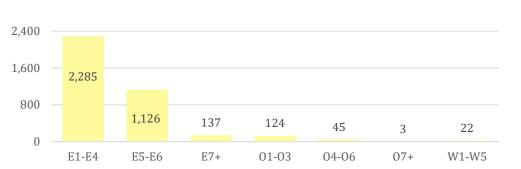
The above table and charts contain data extracted from the annual TRANSPROC report and is filtered to show Active Component Soldiers receiving either an Honorable or an Other than Honorable General Discharge. Some of the data in the above charts contain blank fields and may not reflect the Total number of Soldiers Transitioned to the state.

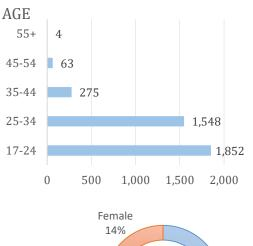
10

California

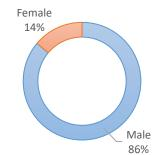
California					
Total Army Records	55,247				
Total Soldiers Entered in CA	5,800				
Total from CA staying in CA	3,230		Loss of 2,570 Californians		
Total Soldiers Transitioned to	CA 3,724		Gain of 512 non-Californians		
Entered in CA (5,800)	Transitioned from a base in CA	224	Staying in CA	189	
	Fort Irwin 201(168/33)		Going to another state		35
	Presidio of Monterey 23(21/2)				
	Transitioned from a base NOT in CA	5,576	Going to CA	3,041	
			Going to another state		2,535
Did not enter in CA (49,447)	Transitioned from a base in CA	612	Staying in CA	109	
			Going to another state		503
	Transitioned from a base NOT in CA	48,835	Going to CA	403	
			Going to another state		48,432
			Total to California	3,742	
			Total to another state		51,505

INFORMATION ON SOLDIERS TRANSITIONED TO CALIFORNIA (3,742)

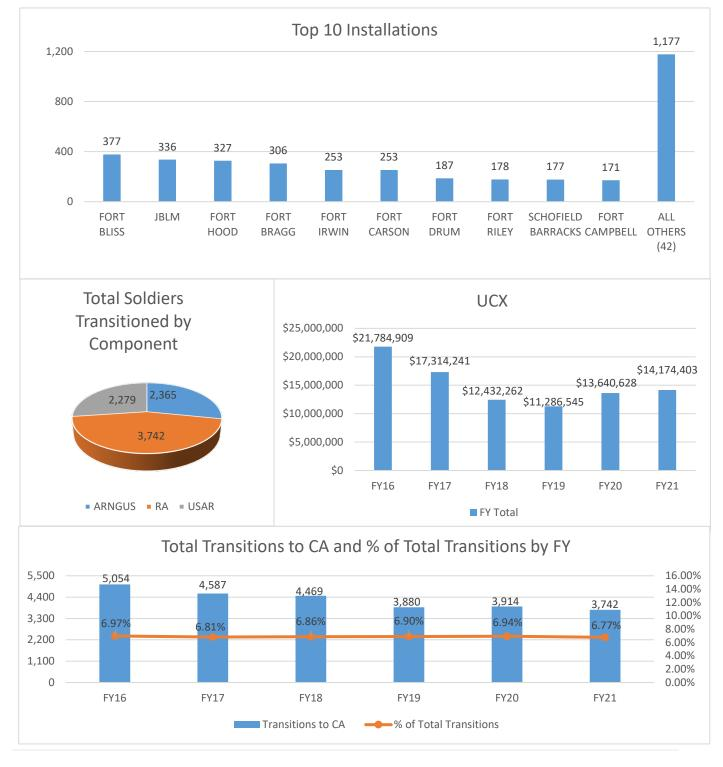








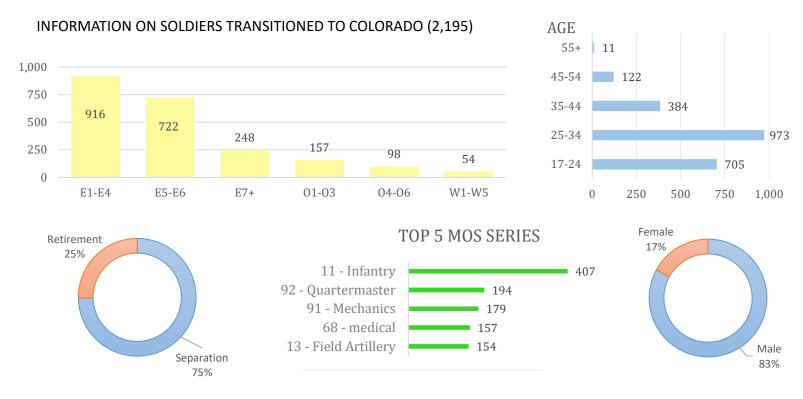
11



Information on Soldiers Transitioned to California (3,742)

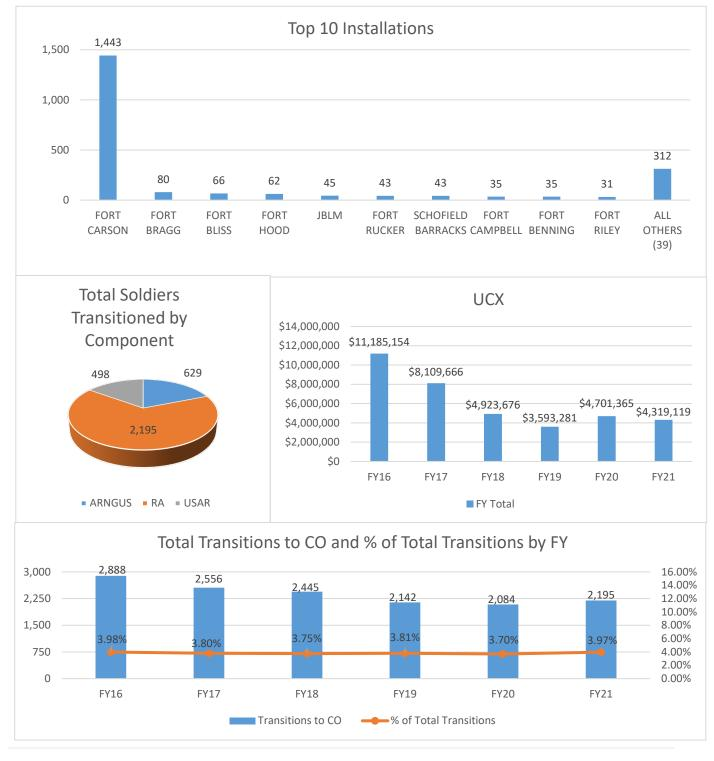
Colorado

Colorado					
Total Army Records	55,	247			
Total Soldiers Entered in CO		880			
Total from CO staying in CO		481	Loss of 399 Coloradans		
Total Soldiers Transitioned to	CO 2,	195	Gain of 1,714 non-Coloradans		
Entered in CO (880)	Transitioned from a base in CO	175	Staying in CO	140	
	Fort Carson 175(140/35)		Going to another state		35
	Transitioned from a base NOT in CO	705	Going to CO	341	
			Going to another state		364
Did not enter in CO (54,367)	Transitioned from a base in CO	3,623	Staying in CO	1,303	
			Going to another state		2,320
	Transitioned from a base NOT in CO	50,744	Going to CO	411	
			Going to another state		50,333
			Total to Colorado	2,195	
			Total to another state		53,052



13

Information on Soldiers Transitioned to Colorado (2,195)



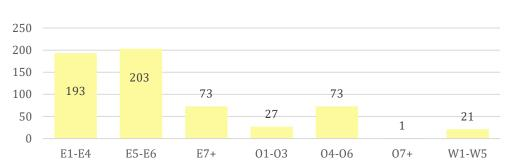
The above table and charts contain data extracted from the annual TRANSPROC report and is filtered to show Active Component Soldiers receiving either an Honorable or an Other than Honorable General Discharge. Some of the data in the above charts contain blank fields and may not reflect the Total number of Soldiers Transitioned to the state.

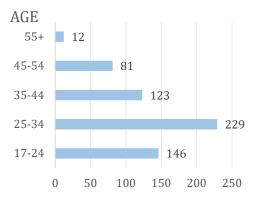
14

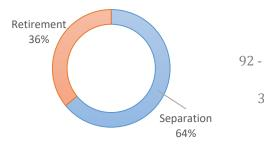
Hawaii

Hawaii					
Total Army Records	55,247				
Total Soldiers Entered in HI	420				
Total from HI staying in HI	132		Loss of 288 Hawaiians		
Total Soldiers Transitioned to	HI 591		Gain of 459 non-Hawaiians		
Entered in HI (420)	Transitioned from a base in HI	49	Staying in HI	31	
	Schofield Barracks 49(31/18)		Going to another state		18
	Transitioned from a base NOT in HI	371	Going to HI	101	
			Going to another state		270
Did not enter in HI (54,827)	Transitioned from a base in HI	2,011	Staying in HI	356	
			Going to another state		1,655
	Transitioned from a base NOT in HI	52,816	Going to HI	103	
			Going to another state		52,713
			Total to Hawaii	591	
			Total to another state		54,656

INFORMATION ON SOLDIERS TRANSITIONED TO HAWAII (591)

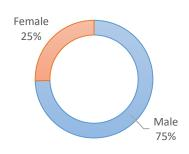






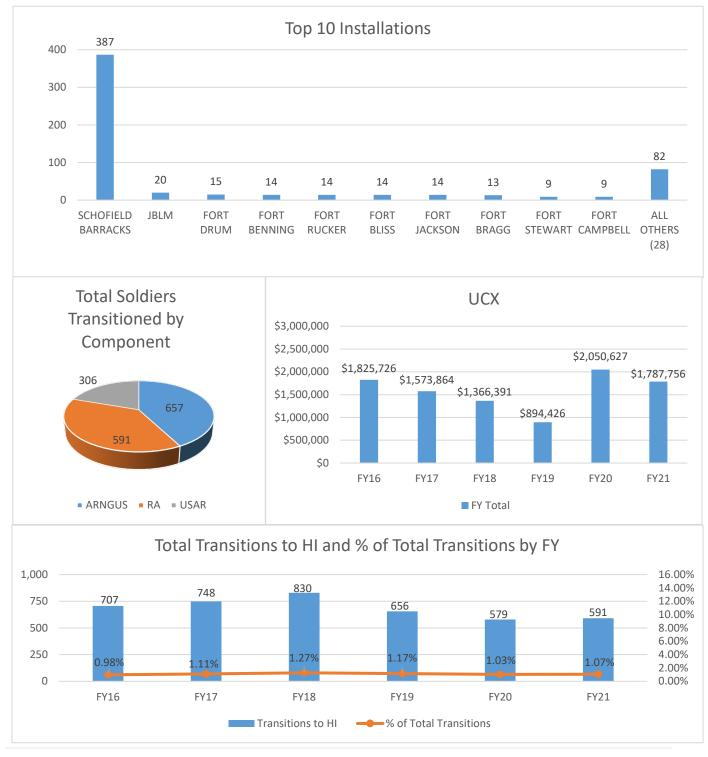






15





The above table and charts contain data extracted from the annual TRANSPROC report and is filtered to show Active Component Soldiers receiving either an Honorable or an Other than Honorable General Discharge. Some of the data in the above charts contain blank fields and may not reflect the Total number of Soldiers Transitioned to the state.

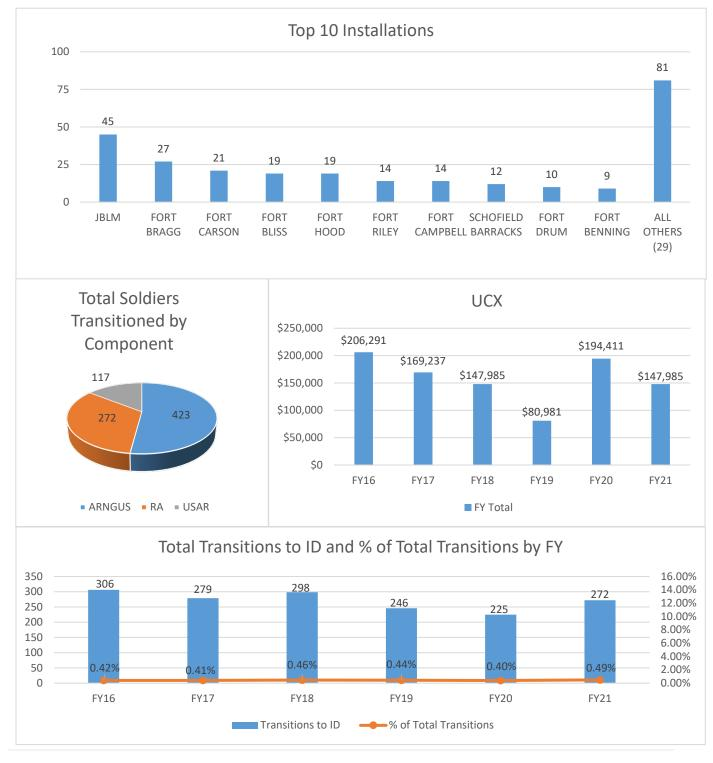
16

Idaho

Idaho					
Total Army Records	55	5,247			
Total Soldiers Entered in ID		261			
Total from ID staying in ID		132	Loss of 129 Idahoans		
Total Soldiers Transitioned to	ID	272	Gain of 140 non-Idahoans		
Entered in ID (261)	Transitioned from a base in ID	0	Staying in ID	0	
	N/A		Going to another state		0
	Transitioned from a base NOT in ID	261	Going to ID	132	
			Going to another state		129
Did not enter in ID (54,986)	Transitioned from a base in ID	0	Staying in ID	0	
			Going to another state		0
	Transitioned from a base NOT in ID	54,986	Going to ID	140	
			Going to another state		54,846
			Total to Idaho	272	
			Total to another state		54,975



17



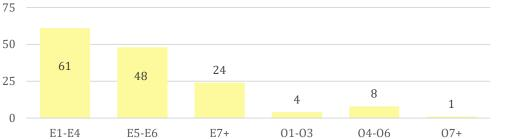
Information on Soldiers Transitioned to Idaho (272)

18

Montana

Montana					
Total Army Records	5	5,247			
Total Soldiers Entered in MT		239			
Total from MT staying in MT		100	Loss of 139 Montanans		
Total Soldiers Transitioned to I	MT	146	Gain of 46 non-Montanans		
Entered in MT (239)	Transitioned from a base in MT	0	Staying in MT	0	
	N/A		Going to another state		0
	Transitioned from a base NOT in MT	100	Going to MT	78	
			Going to another state		139
Did not enter in MT (55,008)	Transitioned from a base in MT	0	Staying in MT	0	
		0		0	0
	Transitioned from a base NOT in MT		Going to another state	46	U
	Transitioned from a base NOT in Mit	55,008	Going to MT	40	54,962
			Going to another state		34,902
			Total to Montana	146	FF 404
			Total to another state		55,101

INFORMATION ON SOLDIERS TRANSITIONED TO MONTANA (146)



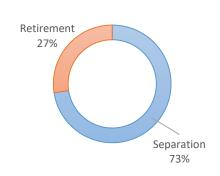
11 - Infantry

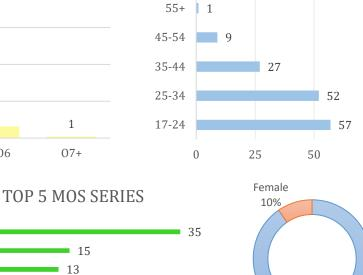
68 - Medical

19 - Armor

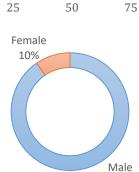
15 - Aviation

91 - Mechanics





AGE



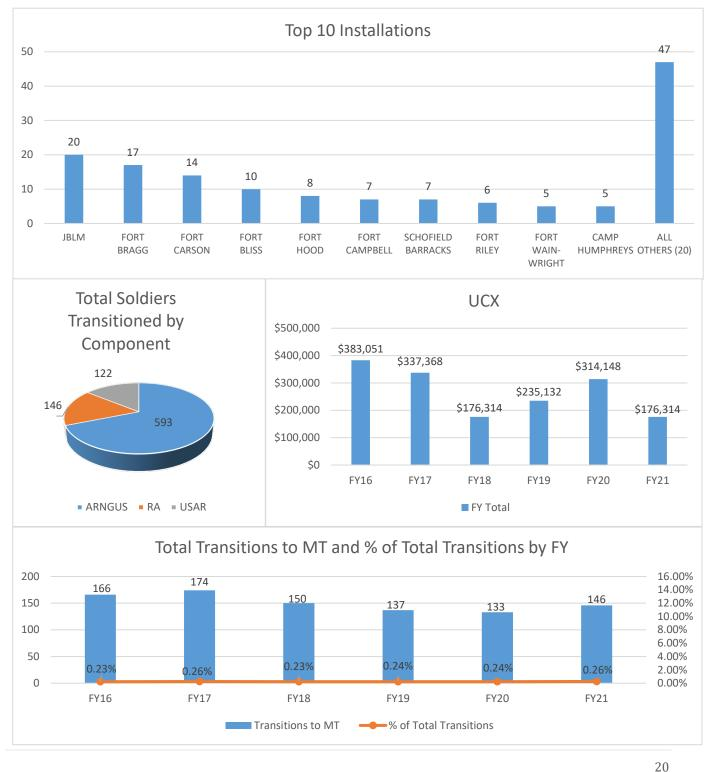
19

90%

The above table and charts contain data extracted from the annual TRANSPROC report and is filtered to show Active Component Soldiers receiving either an Honorable or an Other than Honorable General Discharge. Some of the data in the above charts contain blank fields and may not reflect the Total number of Soldiers Transitioned to the state.

12

9

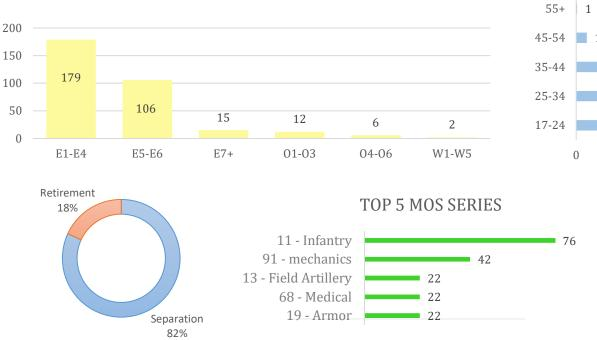


Information on Soldiers Transitioned to Montana (146)

New Mexico

New Mexico					
Total Army Records	55	5,247			
Total Soldiers Entered in NM		305			
Total from NM staying in NM		160	Loss of 145 New Mexicans		
Total Soldiers Transitioned t	o NM	320	Gain of 160 non-New Mexicans		
Entered in NM (305)	Transitioned from a base in NM	0	Staying in NM	0	
	N/A		Going to another state		0
	Transitioned from a base NOT in NM	160	Going to NM	160	
			Going to another state		145
Did not enter in NM (54,942)	Transitioned from a base in NM	0	Staying in NM	0	
			Going to another state		0
	Transitioned from a base NOT in NM	54,492	Going to NM	160	
			Going to another state		54,782
			Total to New Mexico	320	
			Total to another state		54,927





AGE

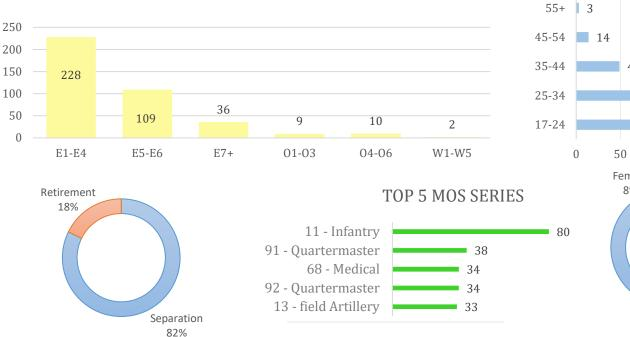
Top 10 Installations 100 77 72 75 50 36 24 23 20 25 16 16 15 11 10 0 FORT FORT FORT FORT FORT JBLM FORT FORT FORT SCHOFIELD ALL BLISS CARSON HOOD DRUM BRAGG CAMPBELL BARRACKS POLK STEWART OTHERS (27) **Total Soldiers** UCX Transitioned by \$600,000 \$531,938 Component \$383,051 91 \$400.000 \$337,368 \$314,148 320 \$235,132 \$176,314 786 \$200,000 \$0 FY16 FY17 FY18 FY19 FY20 FY21 ARNGUS RA USAR FY Total Total Transitions to NM and % of Total Transitions by FY 446 450 16.00% 385 14.00% 361 317 320 12.00% 295 300 10.00% 8.00% 6.00% 150 4.00% 0.52% 0.53% 0.66% 0.58% 2.00% 0 0.00% FY16 FY17 FY18 FY19 FY20 FY21 Transitions to NM % of Total Transitions

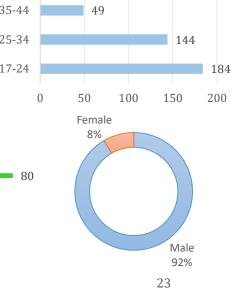
Information on Soldiers Transitioned to New Mexico (320)

Nevada

Nevada					
Total Army Records	55,247				
Total Soldiers Entered in NV	188				
Total from NV staying in NV	113		Loss of 75 Nevadans		
Total Soldiers Transitioned to	NV 394		Gain of 281 non-Nevadans		
Entered in NV (188)	Transitioned from a base in NV	0	Staying in NV	0	
	N/A		Going to another state		0
	Transitioned from a base NOT in NV	188	Going to NV	113	
			Going to another state		75
Did not enter in NV (55,059)	Transitioned from a base in NV	0	Staying in NV	0	
			Going to another state		0
	Transitioned from a base NOT in NV	55,059	Going to NV	281	
			Going to another state		54,778
			Total to Nevada	394	
			Total to another state		54,843

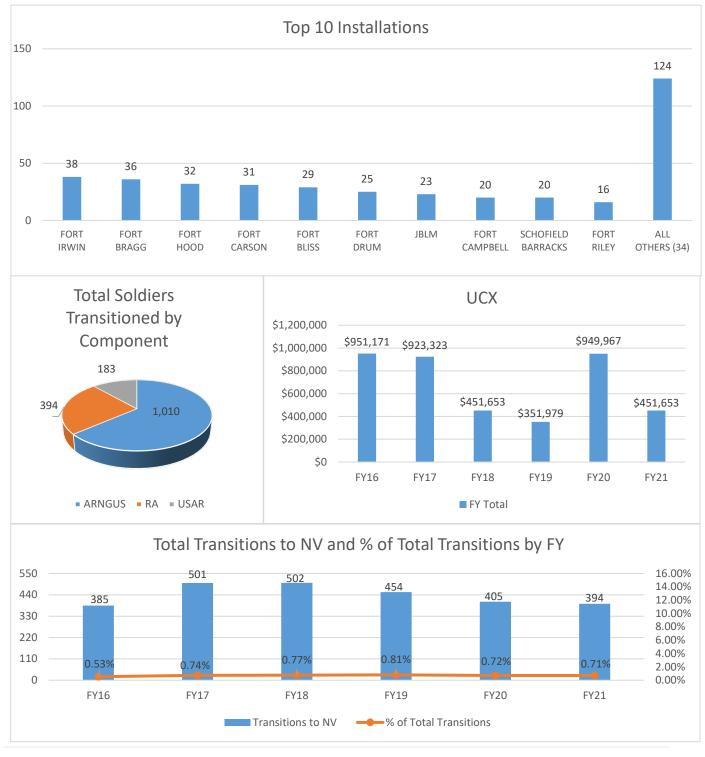






AGE





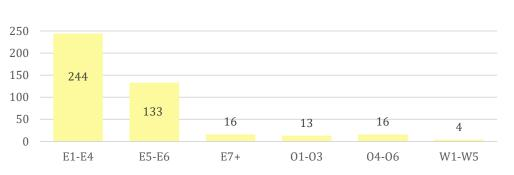
The above table and charts contain data extracted from the annual TRANSPROC report and is filtered to show Active Component Soldiers receiving either an Honorable or an Other than Honorable General Discharge. Some of the data in the above charts contain blank fields and may not reflect the Total number of Soldiers Transitioned to the state.

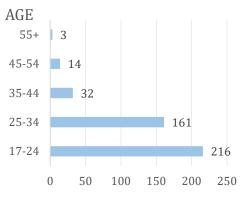
24

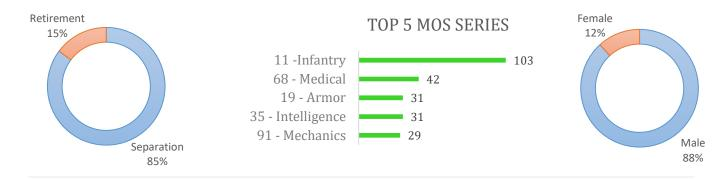
Oregon

Oregon					
Total Army Records	55,247				
Total Soldiers Entered in OR	667				
Total from OR staying in OR	272		Loss of 395 Oregonians		
Total Soldiers Transitioned to	OR 426		Gain of 154 non-Oregonians		
Entered in OR (667)	Transitioned from a base in OR	0	Staying in OR	0	
	N/A		Going to another state		0
	Transitioned from a base NOT in OR	667	Going to OR	272	
			Going to another state		395
Did not enter in OR (54,580)	Transitioned from a base in OR	0	Staying in OR	0	
			Going to another state		0
	Transitioned from a base NOT in OR	54,580	Going to OR	154	
			Going to another state		54,426
			Total to Oregon	426	
			Total to another state		54,821

INFORMATION ON SOLDIERS TRANSITIONED TO OREGON (426)

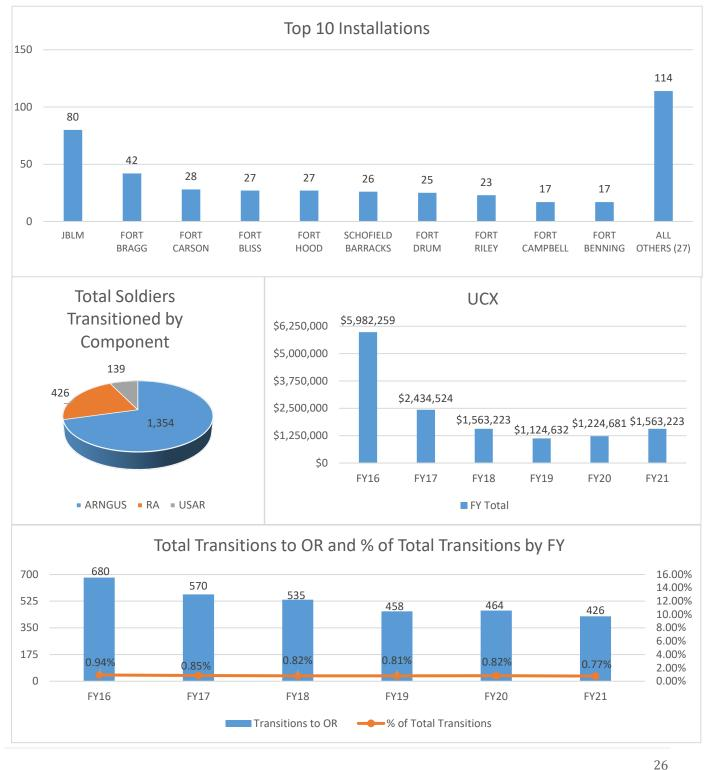






25

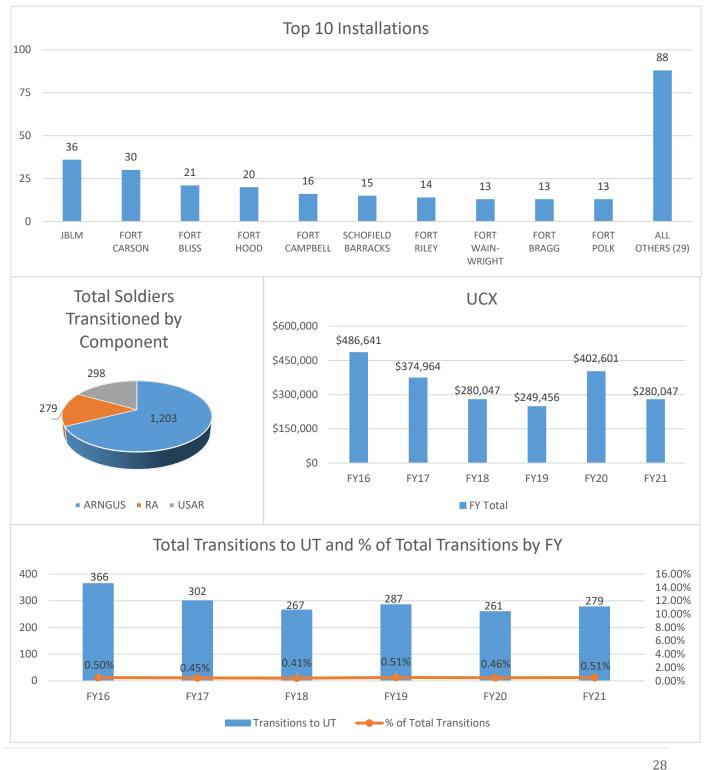
Information on Soldiers Transitioned to Oregon (426)



Utah

Total Solo Total from	ny Records diers Entere m UT stayin diers Transi	ng in UT	UT		55,247 472 186 279		Loss of 286 Utahans Gain of 93 non-Utahar	15	
Entered i	in UT (472)		Transition N/A	ed from a ba	se in UT	0	Staying In UT Going to another state	0	0
			Transition	ed from a bas	se NOT in UT	472	Going to UT Going to another state	186 2	286
Did not e	enter in UT	(54,775)	Transition	ed from a ba	se in UT	0	Staying in UT Going to another state	0	0
			Transition	ed from a ba	se NOT in UT	54,775	Going to UT Going to another state Total to Utah	93 2 79	54,682
							Total to another state	e	54,968
INFO	RMATION	ON SOLD	IERS TRANS	SITIONED TO) UTAH (279)		AGE 45-54 14		
150							35-44	41	
100 —	139						25-34		119
50 —		80	13	24	19	4	17-24		105
0 —	E1-E4	E5-E6	E7+	01-03	04-06	W1-W5	0	50	100 150
Re	etirement 16%				TOPS	5 MOS SE		Female	
		Separa 84	ation	11 - In: 68 - M 91 - Mecl 35 - Intelli 13 - Field Ar	edical nanics gence	22 20 19 18	66		Male 93% 27

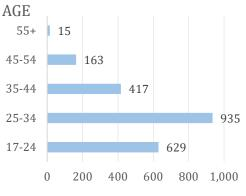
Information on Soldiers Transitioned to Utah (279)




Washington

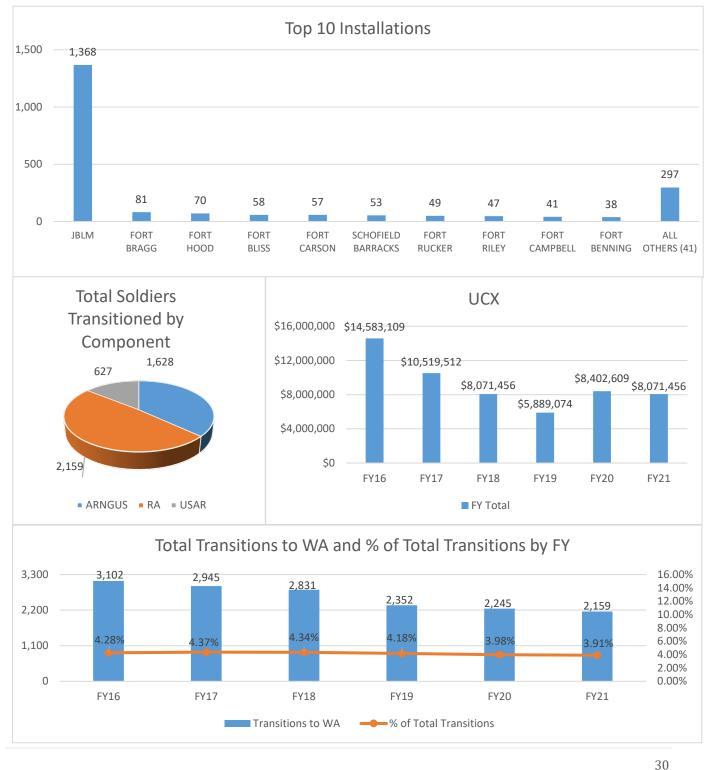
Washington					
Total Army Records	55,247				
Total Soldiers Entered in WA	1,124				
Total from WA staying in WA	563		Loss of 561 Washingtonians	5	
Total Soldiers Transitioned to	WA 2,159		Gain of 1,596 non-Washing	tonians	
Entered in WA (1,124)	Transitioned from a base in WA	219	Staying in WA	182	
	JB Lewis-McChord 219(182/37)		Going to another state		37
	Transitioned from a base NOT in WA	905	Going to WA	381	
			Going to another state		524
Did not enter in WA (54,123)	Transitioned from a base in WA	3,547	Staving in WA	1,186	
Did hot enter in WA (54,125)	Transitioned from a base in WA	3,347	Staying in WA Going to another state	1,100	2,361
	Transitioned from a base NOT in WA	50,576	Going to WA	410	·
			Going to another state		50,166
			Total to Washington	2,159	
			Total to another state		53,088





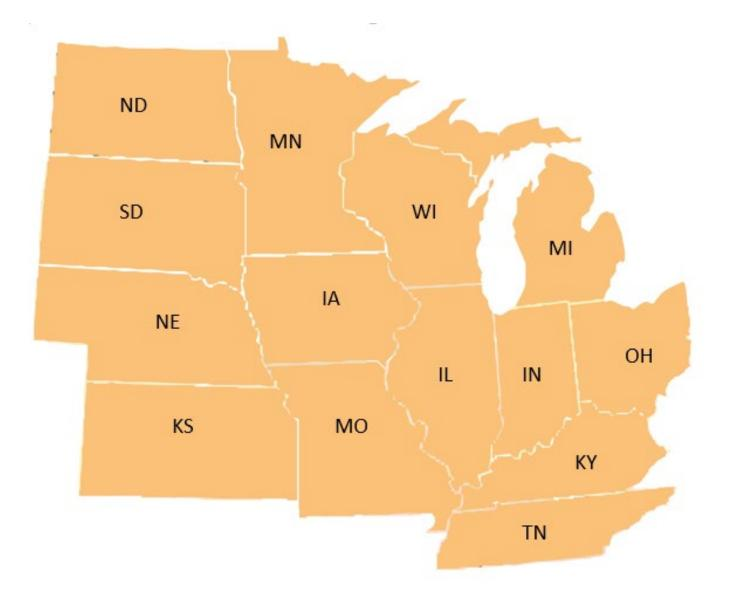


Information on Soldiers Transitioned to Washington (2,159)



Midwestern Region

Contact Information: LTC Joshua Ginn joshua.s.ginn..mil@mail.mil

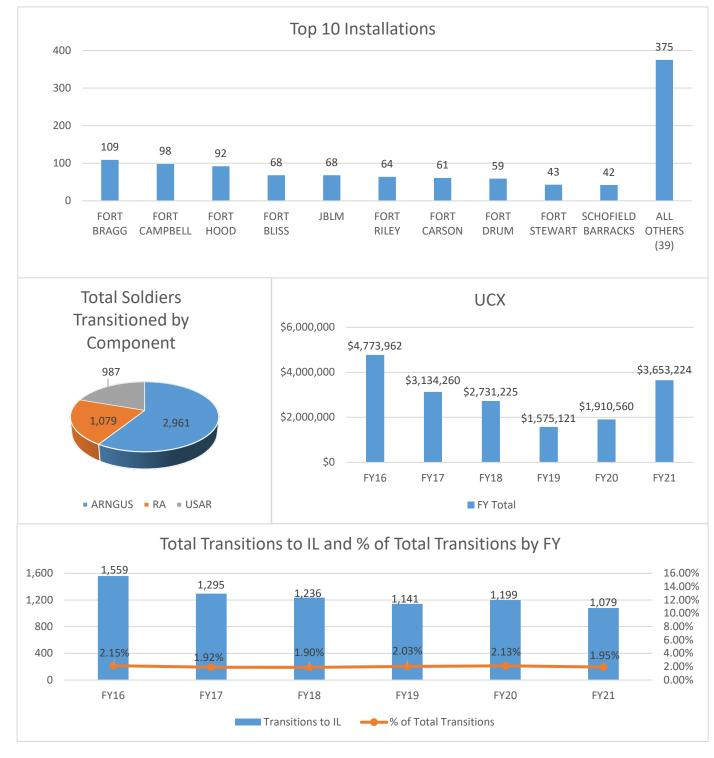


PAGE INTENTIONALLY LEFT BLANK

Illinois

Total Solo Total from	ny Records diers Entere n IL staying diers Transi	g in IL	L		<u>:</u>	5,247 1,107 502 1,079		Loss of 605 Illinoisans Gain of 402 non-Illinoisans		
Entered in IL (1,107)		Transitioned from a base in IL N/A				0	Staying in IL Going to another state	0	0	
			Transitic	oned from	a base NOT	in IL	1,107	Going to IL Going to another state	502	605
Did not e	nter in IL (54,104)	Transitic	oned from	a base in IL		0	Staying in IL	0	0
			Transitic	oned from	a base NOT	in IL	54,140	Going to another state Going to IL	577	0
								Going to another state Total to Illinois	1,079	53 <i>,</i> 563
								Total to another state	1,075	54,168
INFC 650 — 520 — 390 —		N ON SOLE	DIERS TRA	ANSITION	ED TO ILLIN	OIS (1,()79)	AGE 55+ 2 45-54 21 35-44 96		
260 —	003							25-34		436
130 — 0 —		322	50	78	21	1	4	17-24		524
	E1-E4	E5-E6	E7+	01-03	04-06	07+	W1-W		400	600
Retiren 149		s	eparation 86%	91 13 - F	11 - Infantry - Mechanics ield Artillery artermaster 68 - Medical		98 98 77 77 75	ERIES Female 19% 241		Male 81%

33



Information on Soldiers Transitioned to Illinois (1,079)

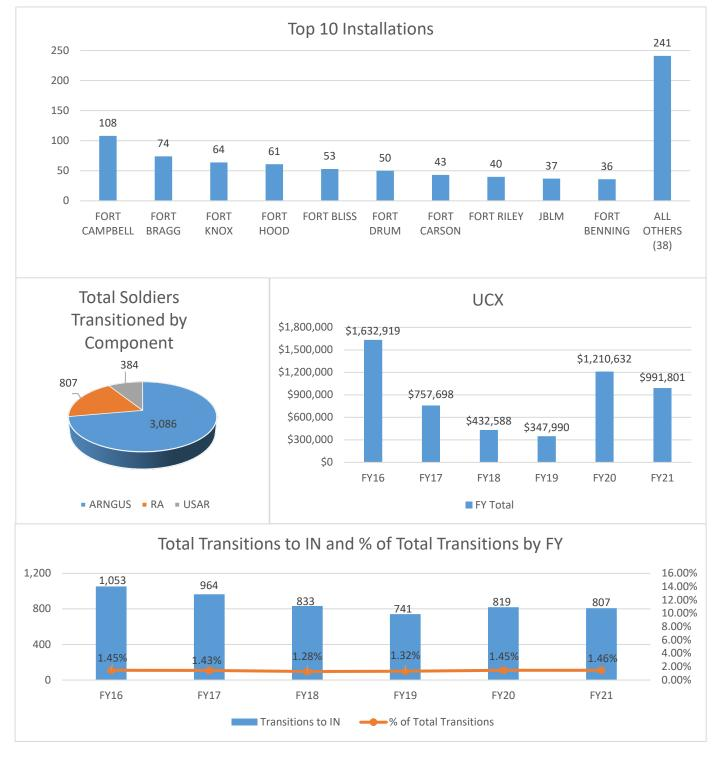
The above table and charts contain data extracted from the annual TRANSPROC report and is filtered to show Active Component Soldiers receiving either an Honorable or an Other than Honorable General Discharge. Some of the data in the above charts contain blank fields and may not reflect the Total number of Soldiers Transitioned to the state

34

Indiana

Total Solo Total fror Total Solo	ny Records diers Entered in IN m IL staying in IN diers Transitioned to			55,247 757 435 807		Loss of 322 Indianar Gain of 372 non-Ind		
Entered i	n IN (807)	Transition N/A	ned from a base	in IN	0	Staying in IN Going to another sta	C	0
		Transition	ned from a base	NOT in IN	757	Going to IN Going to another sta	435 ite	322
Did not e	nter in IN (54,490)	Transition	ned from a base	in IN	0	Staying in IN	C) 0
		Transition	ned from a base	NOT in IN	54,490	Going to another sta Going to IN Going to another sta Total to Indiana Total to another sta	372 ite 807	54,118
INFC 450	DRMATION ON SO	DIERS TRAI	NSITIONED TO	INDIANA (8	07)	AGE 55+ 4 45-54 35-44	31	
150 —	447					25-34		320
0 —	217	76	42	16	9	18-24		370
Retirem		E7+ Separation 82%	01-03 11 - Infa 19 - A 91 - Mecl 13 - Field Art 92 - Quarterm	antry rmor hanic illery	W1-W5 5 MOS SH 80 61 59 58		100 200 Female 7%	300 400 Male 93%

35

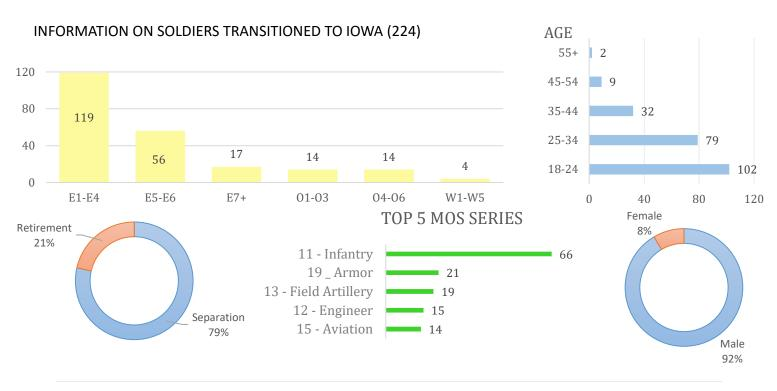


Information on Soldiers Transitioned to Indiana (807)

36

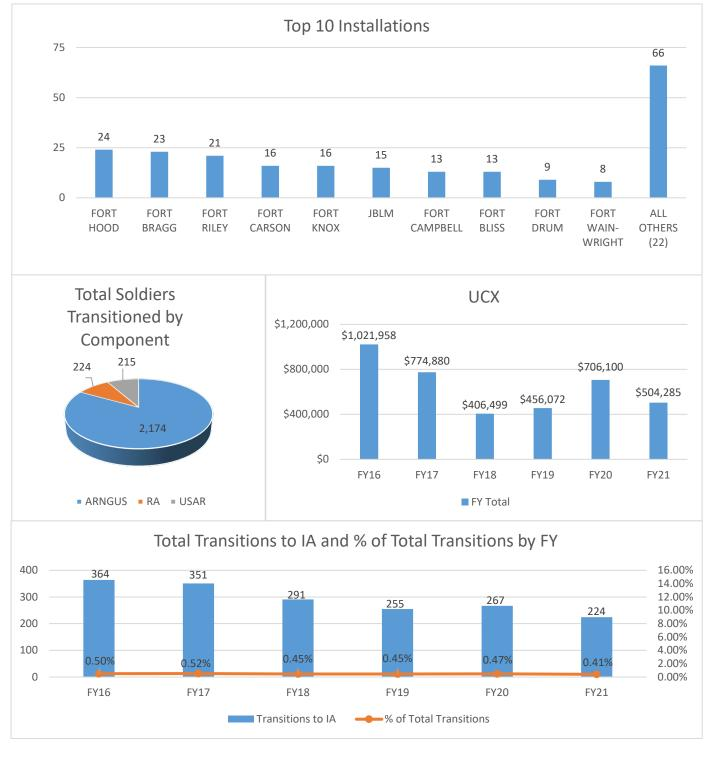
Iowa

lowa					
Total Army Records	55,247				
Total Soldiers Entered in IA	283				
Total from IA staying in IA	129		Loss of 154 Iowans		
Total Soldiers Transitioned to	IA 224		Gain of 95 non-lowans		
Entered in IA (224)	Transitioned from a base in IA	0	Staying in IA	0	
	N/A		Going to another state		0
	Transitioned from a base NOT in IA	283	Going to IA	129	
			Going to another state		154
Did not enter in IA (54,964)	Transitioned from a base in IA	0	Staying in IA	0	
			Going to another state		0
	Transitioned from a base NOT in IA	54,964	Going to IA	95	
			Going to another state		54,869
			Total to Iowa	224	
			Total to another state		55,023



37



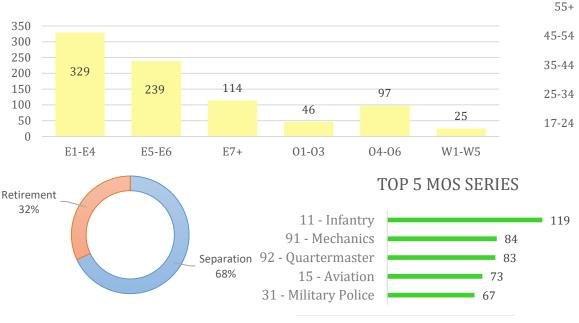


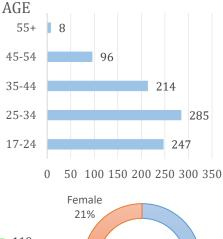
38

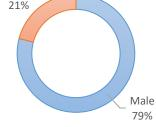
Kansas

Kansas					
Total Army Records	55,247				
Total Soldiers Entered in KS	93				
Total from KS staying in KS	27		Loss of 66 Kansans		
Total Soldiers Transitioned to	KS 850		Gain of 823 non-Kansans		
Entered in KS (93)	Transitioned from a base in KS Fort Riley 13(5/8)	18	Staying in KS Going to another state	8	10
	Fort Leavenworth 5(3/2)				
	Transitioned from a base NOT in KS	75	Going to KS	19	
			Going to another state		56
Did not enter in KS (55,154)	Transitioned from a base in KS	2,602	Staying in KS	518	
			Going to another state		2,084
	Transitioned from a base NOT in KS	52,552	Going to KS	305	
			Going to another state		52,247
			Total to Kansas	850	
			Total to another state		54,397

INFORMATION ON SOLDIERS TRANSITIONED TO KANSAS (850)

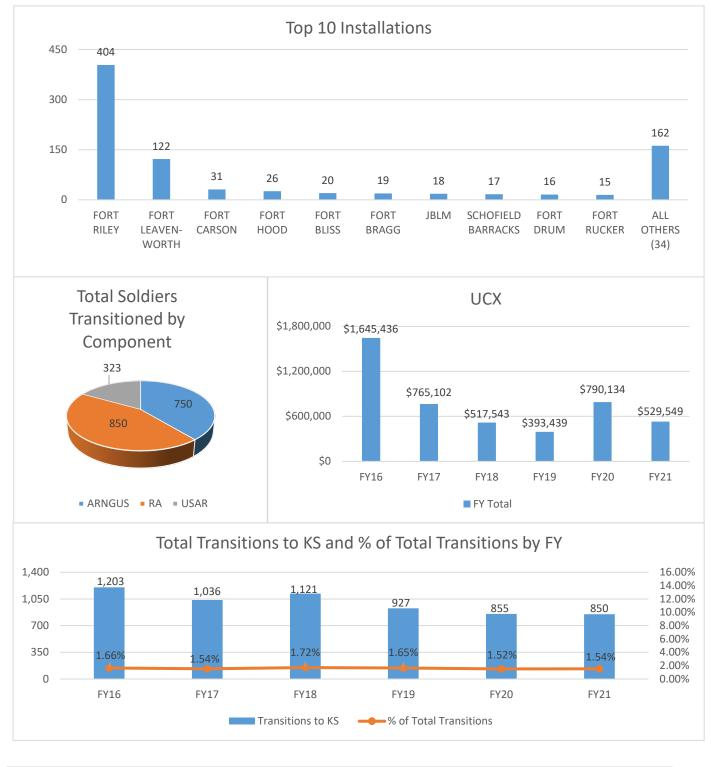






39

Information on Soldiers Transitioned to Kansas (850)

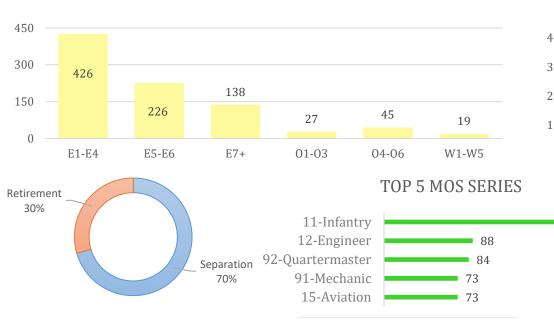


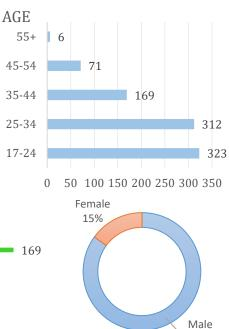
40

Kentucky

Kentucky					
Total Army Records	55,247				
Total Soldiers Entered in KY	594				
Total from KY staying in KY	163		Loss of 431 Kentuckians		
Total Soldiers Transitioning to	KY 881		Gain of 718 non-Kentuckians		
Entered in KY (594)	Transitioned from a base in KY	92	Staying in KY	51	
	Fort Campbell 64(32/32)		Going to another state		41
	Fort Knox 28(19/9)				
	Transitioned from a base NOT in KY	502	Going to KY	112	200
			Going to another state		390
Did not ontor in KV (E4 6E2)	Transitioned from a base in KY	1 272	Staving in KV	396	
Did not enter in KY (54,653)	IT ansitioned from a base in Kr	4,273	Staying in KY	590	3,877
	Transitioned from a base NOT in KY	EU 200	Going to another state	277	5,077
	Transitioned from a base NOT III Kr	50,380	Going to KY	322	50,058
			Going to another state	001	50,050
			Total to Kentucky	881	

INFORMATION ON SOLDIERS TRANSITIONED TO KENTUCKY (881)



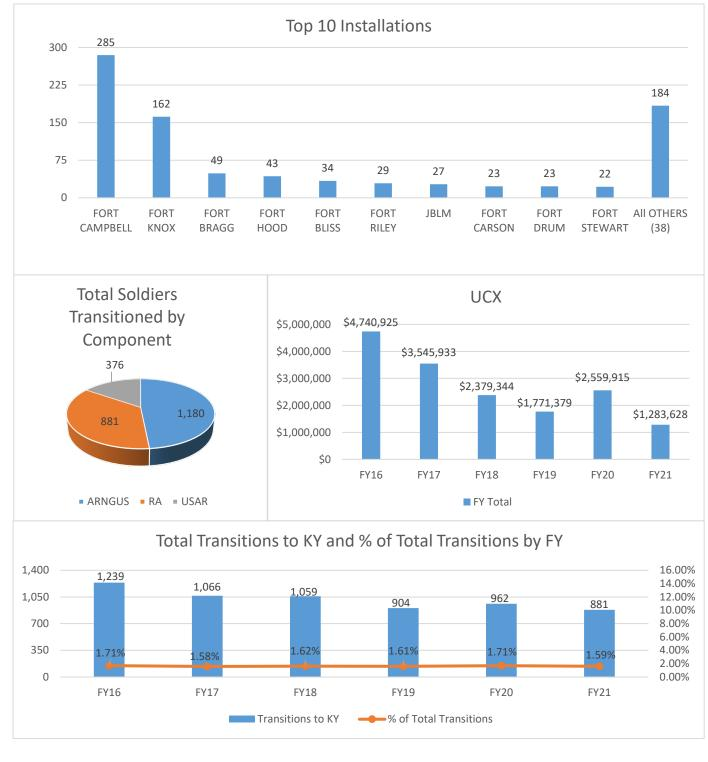


41

85%

The above table and charts contain data extracted from the annual TRANSPROC report and is filtered to show Active Component Soldiers receiving either an Honorable or an Other than Honorable General Discharge. Some of the data in the above charts contain blank fields and may not reflect the Total number of Soldiers Transitioned to the state

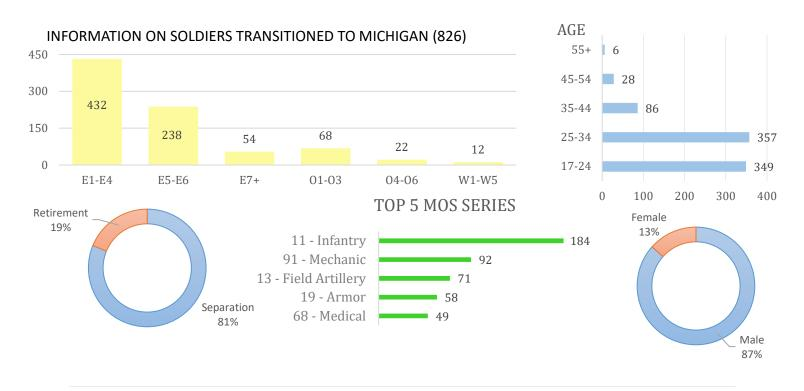




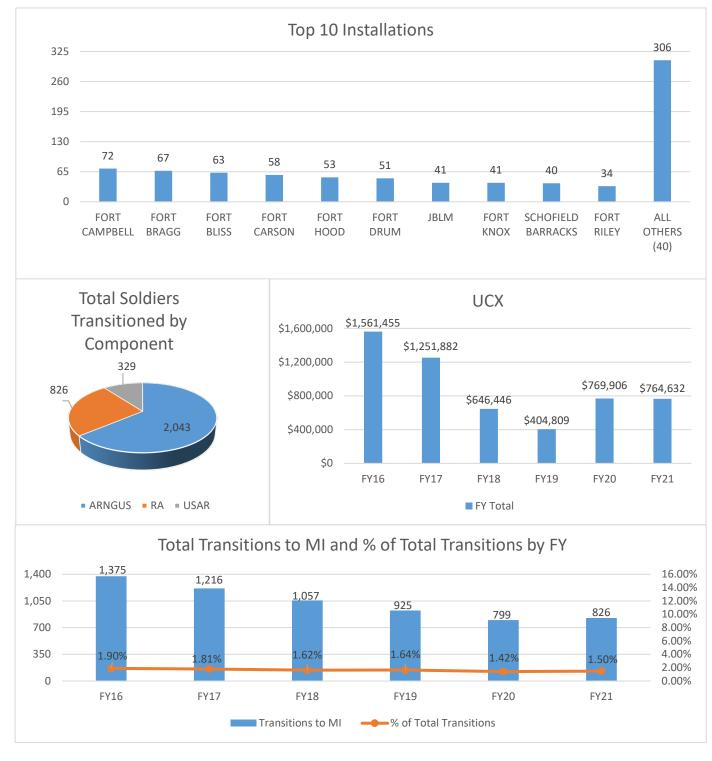
42

Michigan

Michigan					
Total Army Records	55,247				
Total Soldiers Entered in MI	1,053				
Total from MI staying in MI	609		Loss of 444 Michiganians		
Total Soldiers Transitioned to	MI 826		Gain of 217 non-Michigan	ians	
Entered in MI (1,053)	Transitioned from a base in MI	0	Staying in MI	0	
	N/A		Going to another state		0
	Transitioned from a base NOT in MI	1,053	Going to MI	609	
			Going to another state		444
Did not enter in MI (54,194)	Transitioned from a base in MI	0	Staying in MI	0	
			Going to another state		0
	Transitioned from a base NOT in MI	54,194	Going to MI	217	
			Going to another state		53 <i>,</i> 977
			Total to Michigan	826	
			Total to another state		54,421



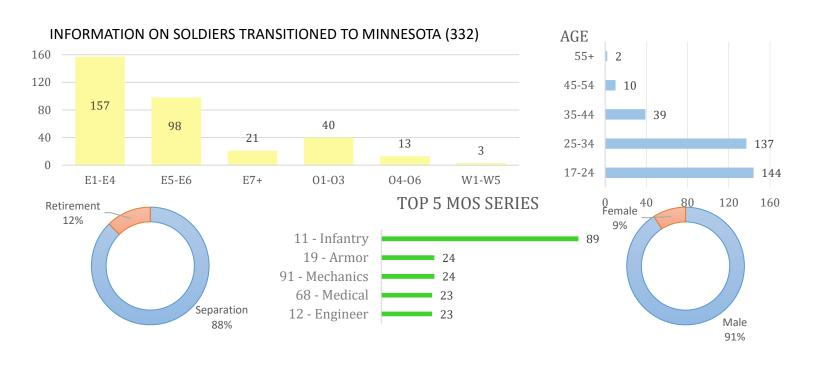
43



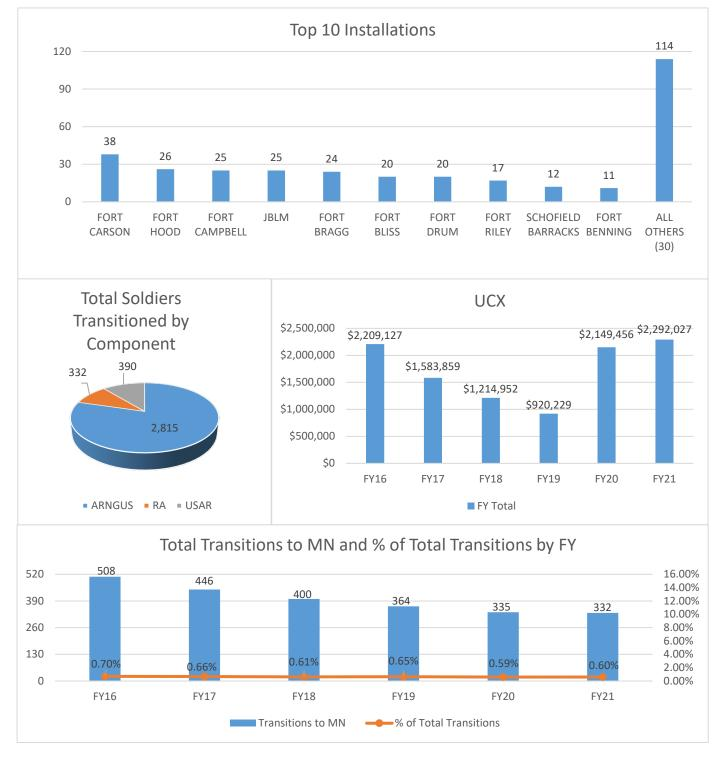
Information on Soldiers Transitioned to Michigan (826)

Minnesota

Minnesota					
Total Army Records	55,247				
Total Soldiers Entered in MN	389				
Total from MN staying in MN	Loss of 1742 Minnesotans				
Total Soldiers Transitioned to	MN 332		Gain of 117 non-Minnesota	ans	
Entered in MN (389)	Transitioned from a base in MN	0	Staying in MN	0	
	N/A		Going to another state		0
	Transitioned from a base NOT in MN	389	Going to MN	215	
			Going to another state		174
Did not enter in MN (54,858)	Transitioned from a base in MN	0	Staying in MN	0	
			Going to another state		0
	Transitioned from a base NOT in MN	54,858	Going to MN	117	
			Going to another state		54,741
			Total to Minnesota	332	
			Total to another state		54,915



45



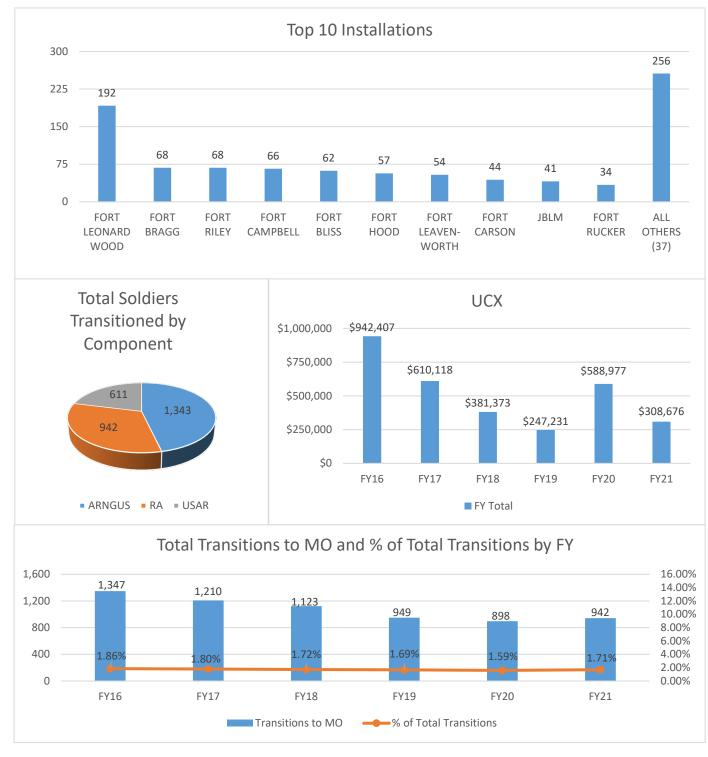
Information on Soldiers Transitioned to Minnesota (332)

46

Missouri

55,247			
1,807			
541			
VIO 942	G	ain of 401 non-Missourians	
Transitioned from a base in MO Fort Leonard Wood 51(37/14)	51	Staying in MO37Going to another state	14
Transitioned from a base NOT in MO	1,756	Going to MO504Going to another state1	,252
Transitioned from a base in MO	507	Staying in MO 155 Going to another state	352
Transitioned from a base NOT in MO	52,933	Going to another state 52	,687
			,305
DIERS TRANSITIONED TO MISSOURI (942)		AGE 55+ 9	
		45-54 66	
		35-44 180	
138		25.24 247	
59 55	14		
E7+ 01-03 04-06 W	1-W5		50
TOP 5 MOS	SERIES		
11 - Infantry 12 Engineer 13 - Field Artillery Separation 71% 91 - Mechanic	1 1 1	177	
	1,807 541 MO 942 Transitioned from a base in MO Fort Leonard Wood 51(37/14) Transitioned from a base NOT in MO Transitioned from a base in MO Transitioned from a base NOT in MO DIERS TRANSITIONED TO MISSOURI (942) 138 59 55 E7+ 01-03 04-06 W TOP 5 MOS 11 - Infantry 12 Engineer 71% 91 - Mechanic 64	1,807 541 L MO 942 G Transitioned from a base in MO 51 Fort Leonard Wood 51(37/14) Transitioned from a base NOT in MO 1,756 Transitioned from a base in MO 507 Transitioned from a base NOT in MO 52,933 DIERS TRANSITIONED TO MISSOURI (942) 138 E7+ 01-03 04-06 W1-W5 TOP 5 MOS SERIES $11 - Infantry$ 12 Engineer 13 - Field Artillery 91 - Mechanic 64	1,807 541 Loss of 1,266 Missourians MO 942 Gain of 401 non-Missourians Transitioned from a base in MO Fort Leonard Wood 51(37/14) Transitioned from a base NOT in MO 1,756 Going to another state Transitioned from a base in MO 507 Staying in MO 155 Going to another state Transitioned from a base NOT in MO 52,933 Going to another state Total to Missouri 138 59 55 14 17 138 59 55 14 17 11 - Infantry 12 Engines 13 - Field Artillery Separation 91 - Mechanic 31 - Military Police 64 63 10 10 10 10 10 10 10 10 10 10

47



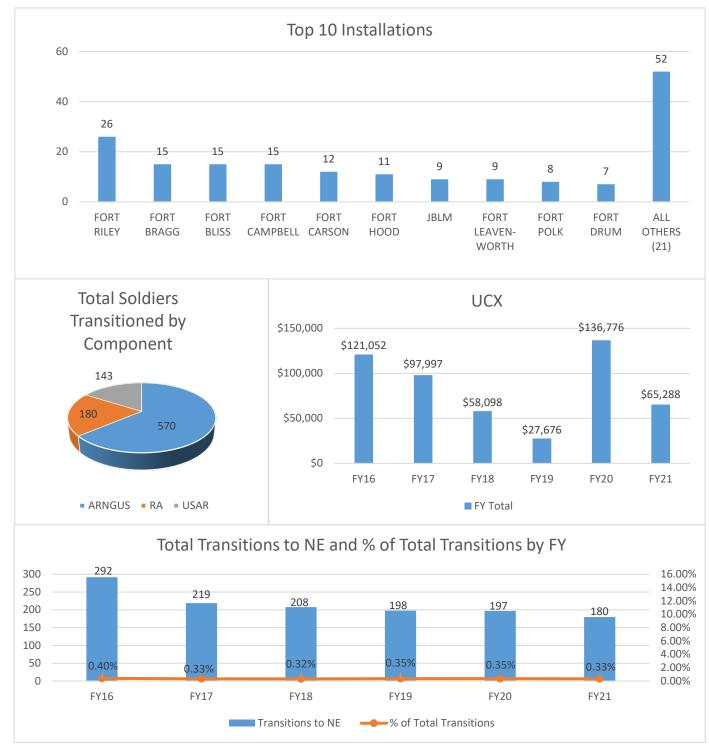
Information on Soldiers Transitioned to Missouri (942)

48

Nebraska

Nebraska				
Total Army Records Total Soldiers Entered in NE	55,247 208			
Total from NE staying in NE	208	L	oss of 91 Nebraskans	
Total Soldiers Transitioned to I			ain of 63 non-Nebraskans	
Entered in NE (208)	Transitioned from a base in NE	0	Staying in NE	0
	N/A		Going to another state	(
	Transitioned from a base NOT in NE	208	Going to NE Going to another state	117 9:
Did not enter in NE (55,039)	Transitioned from a base in NE	0	Staying in NE Going to another state	0
	Transitioned from a base NOT in NE	52,933	Going to NE	63
			Going to another state	54,97
			Total to Nebraska Total to another state	180 55,06
INFORMATION ON SOLU	DIERS TRANSITIONED TO NEBRASKA (18	60)	AGE 55+ 0 45-54 ■ 6	
75 —			35-44 21	
50 - 97				
25 — 49	10 9 12	2	25-34	65
0		3	17-24	105
E1-E4 E5-E6	E7+ 01-03 04-06	W1-W5	0 50	100 150
Retirement 19%		10S SERIE	11%	
	Separation 91 - Mechanic	18 15 15	41	
	81% 68 - Medical 1	4		Male

49



Information on Soldiers Transitioned to Nebraska (180)

The above table and charts contain data extracted from the annual TRANSPROC report and is filtered to show Active Component Soldiers receiving either an Honorable or an Other than Honorable General Discharge. Some of the data in the above charts contain blank fields and may not reflect the Total number of Soldiers Transitioned to the state

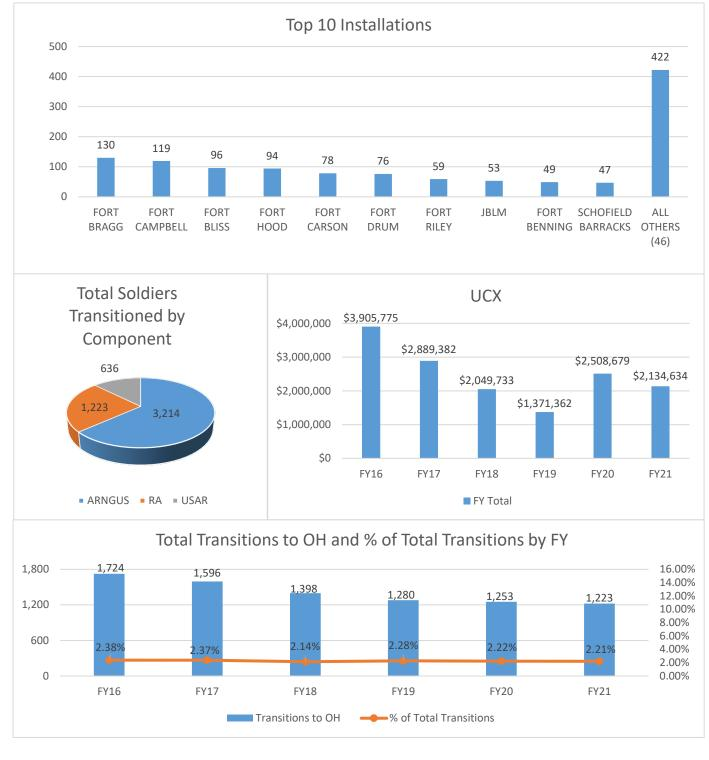
50

Ohio

Total fro	ldiers Ent m OH sta	rds tered in OH aying in OH ansitioned to	ОН		55,247 1,753 969 1,223		oss of 784 Ohioans ain of 254 non-Ohioans		
Entered	in OH (1	,753)	Transitionec N/A	l from a base	in OH	0	Staying in OH Going to another state	0	0
			Transitionec	l from a base	NOT in OH	1,753	Going to OH Going to another state	969	784
Did not e	enter in (ОН (53,494)		l from a base		0	Staying in OH Going to another state		0
			Transitionec	l from a base	NOT in OH	53,494	Going to OH Going to another state Total to Ohio Total to another state	1,223	53,240 54,024
INF 750 — 500 —	ORMAT	ION ON SOI	DIERS TRANSI	TIONED TO	OHIO (1,223)		AGE 55+ 6 45-54 32		
250 —	719	305	59	92	39	1	35-44 100 25-34 17-24	485	600
0 —	E1-E4	E5-E6	E7+	01-03	04-06 TOP 5	07+ MOS SERIE	0 250 ES	500	750
	Retireme	ent		11 - Inf 91 - Mech 13 - Filed Art 92 - Quarterm n 12 - Eng	anics tillery naster	95 90 85 84	Female 258 12%		Male 88%

51





The above table and charts contain data extracted from the annual TRANSPROC report and is filtered to show Active Component Soldiers receiving either an Honorable or an Other than Honorable General Discharge. Some of the data in the above charts contain blank fields and may not reflect the Total number of Soldiers Transitioned to the state

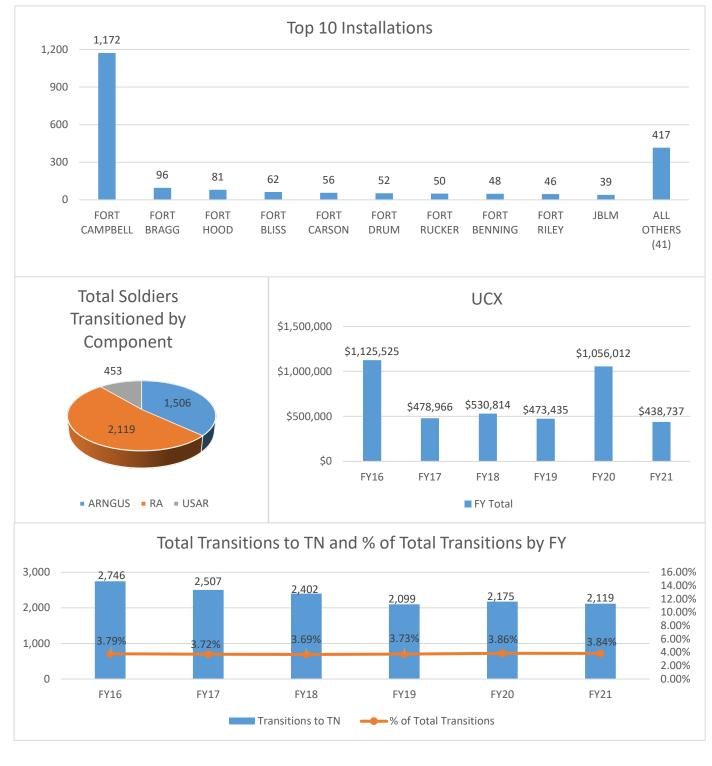
52

Tennessee

Tennessee Total Army Recor Total Soldiers Ent Total from TN sta Total Soldiers Tra	ered in TN lying in TN	TN			55,247 1,746 698 2,119		ss of 1,052 Tennesseans in of 1,425 non-Tennesse	eans	
Entered in TN (1,	746)	Transit N/A	ioned from	a base in T	N	0	Staying in TN Going to another state	0	0
		Transit	ioned from	a base NO	Γ in TN	1,746	Going to TN Going to another state	694	1,052
Did not enter in T	FN (53,501)		ioned from ioned from			0 53,501	Staying in TN Going to another state Going to TN Going to another state Total to Tennessee Total to another state	0 1,425 2,119	0 52,076 53,128
INFORMATI 1,000 750 —	ON ON SOL	DIERS TR	ANSITIONI	ED TO TEN	NESSEE (2	2,119)	AGE 55+ 16 45-54 118		
500 — ⁹⁵⁸ - 250 — -	585	302	139	64	1	70	35-44 25-34 17-24	400	871 14
0E1-E4	E5-E6	E7+	01-03	04-06 T(⁰⁷⁺ OP 5 MO	W1-W5 S SERIES	0 250	500 750	1,000
Retirement 29%			15 - <i>1</i> 92 - Quarte	Medical		215 174 159 155	464 15%		Male 85%

53

Information on Soldiers Transitioned to Tennessee (2,119)

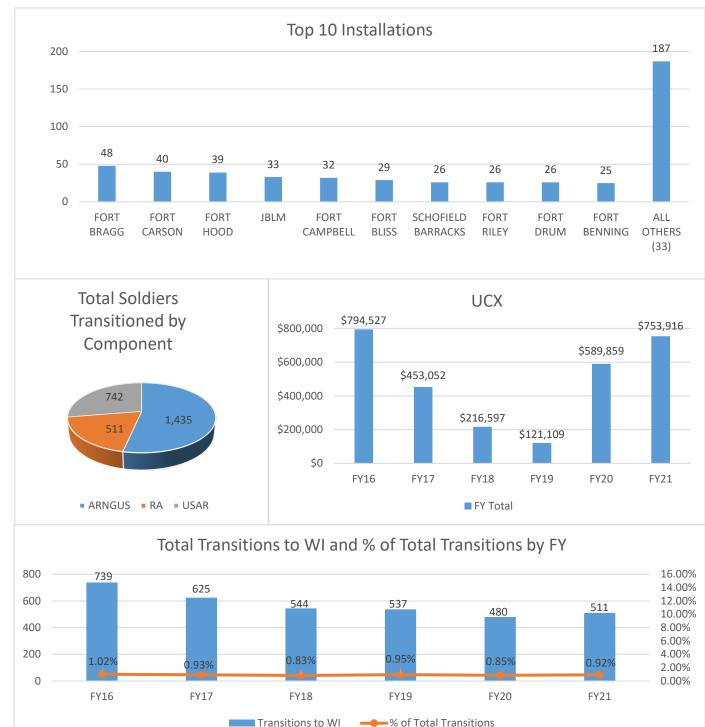


54

Wisconsin

Wisconsin						
Fotal Army Records		55,247				
Total Soldiers Entered in WI		730				
Total from WI staying in WI		359	Le	oss of 371 Wisconsins		
Total Soldiers Transitioned to	WI	511	G	ain of 152 non-Wisconsing	S	
Intered in M/L (720)	Transitioned from a ba		10	Staving in W/	6	
Entered in WI (730)	Fort McCoy 10(6/4)		10	Staying in WI Going to another state	0	4
				Going to another state		_
	Transitioned from a ba	ise NOT in WI	720	Going to WI	353	
				Going to another state		36
Did not enter in WI (54,517)	Transitioned from a ba	ise in WI	82	Staying in WI	16	
				Going to another state		6
	Transitioned from a ba	ise NOT in WI	54,435	Going to WI	136	
						54,29
				Going to another state		54,25
				Total to Wisconsin	211	
					211	54,736
			11)	Total to Wisconsin	211	
INFORMATION ON SOL	DIERS TRANSITIONED T	O WISCONSIN (5	511)	Total to Wisconsin Total to another state	211	
300	DIERS TRANSITIONED T	O WISCONSIN (5	511)	Total to Wisconsin Total to another state AGE 45-54 22	211	
300	DIERS TRANSITIONED T	O WISCONSIN (5	511)	Total to Wisconsin Total to another state AGE	211	
300	DIERS TRANSITIONED T	O WISCONSIN (5	511)	Total to Wisconsin Total to another state AGE 45-54 22	211	
300	27 20			Total to Wisconsin Total to another state AGE 45-54 22 35-44 61 25-34		54,73
300	27 20	²⁰ 1	5 11) 4	Total to WisconsinTotal to another stateAGE45-542235-4461		
300	37 38	20		Total to Wisconsin Total to another stateAGE2245-542235-446125-3417-24		54,736
300 225 150 259 75 152 0 E1-E4 E5-E6 Retirement	37 38	20 <u>1</u> 4-06 07+	4	Total to Wisconsin Total to another stateAGE2245-542235-446125-3417-24	180	54,73 (248
300	37 38 E7+ 01-03 0	²⁰ 1 4-06 07+ TOP 5 MC	4 W1-W5	Total to Wisconsin Total to another state AGE 45-54 22 35-44 61 25-34 17-24 0 75 1 Female 8%	180	54,73 248
300 225 150 259 75 152 0 E1-E4 E5-E6 Retirement	37 38 E7+ 01-03 0 11 - Infantry	20 1 4-06 07+ TOP 5 MC	4 W1-W5	Total to Wisconsin Total to another state AGE 45-54 22 35-44 61 25-34 17-24 0 75 1 Female	180	54,73 (248
300 225 150 259 75 152 0 E1-E4 E5-E6 Retirement	37 38 E7+ 01-03 0 11 - Infantry 19 - Armor	²⁰ 1 4-06 07+ TOP 5 MC	4 W1-W5	Total to Wisconsin Total to another state AGE 45-54 22 35-44 61 25-34 17-24 0 75 1 Female 8%	180	54,73 248
300 225 150 259 75 152 0 E1-E4 E5-E6 Retirement	37 38 E7+ 01-03 0 11 - Infantry	²⁰ 1 4-06 07+ TOP 5 MC 40 36	4 W1-W5	Total to Wisconsin Total to another state AGE 45-54 22 35-44 61 25-34 17-24 0 75 1 Female 8%	180	54,73 248
300 225 150 259 75 152 0 E1-E4 E5-E6 Retirement	37 38 E7+ 01-03 0 11 - Infantry 19 - Armor 12 - Engineer	20 1 4-06 07+ TOP 5 M0 40 36 35	4 W1-W5	Total to Wisconsin Total to another state AGE 45-54 22 35-44 61 25-34 17-24 0 75 1 Female 8%	180	54,73 (248 300

55



Information on Soldiers Transitioned to Wisconsin (511)

Northeast Region

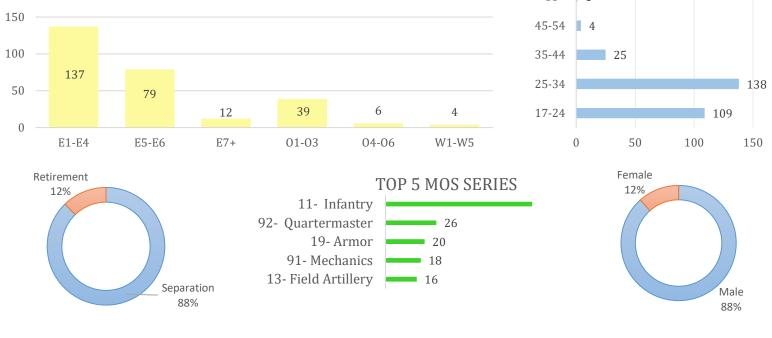
Contact Information: LTC Keith Wilson keith.w.wilson8.mil@mail.mil MSG Lorena Wilson lorena.j.wilson.mil@mail.mil



PAGE INTENTIONALLY LEFT BLANK

Connecticut

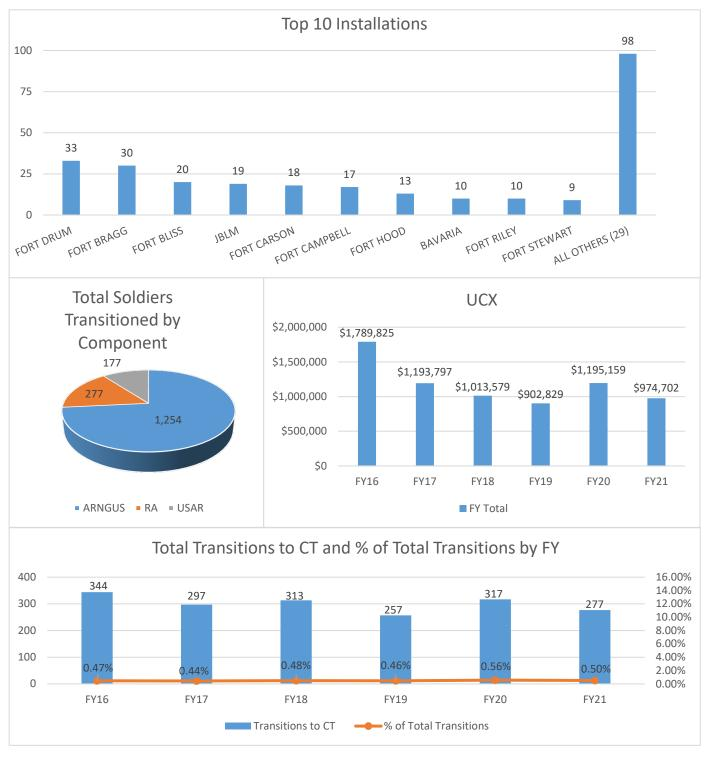
Connecticut					
Total Army Records	55,247				
Total Soldiers Entered in CT	15				
Total from CT Staying in CT	7		Loss of 8 Connecticuters		
			Gain of 270 non-		
Total Soldiers Transitioned to CT	277		Connecticuters		
Entered in CT (15)	Transitioned from a base in CT	0	Staying in CT	0	
	N/A		Going to another state		0
	Transitioned from a base NOT in CT	15	Going to CT	7	
			Going to another state		8
Did not enter in CT (55,232)	Transitioned from a base in CT	0	Staying in CT	0	
			Going to another state		0
	Transitioned from a base NOT in CT	55,232	Going to CT	270	
			Going to another state		54,962
			Total to Connecticut	277	
			Total to another state		54,970
		רבר/ דוו׳)	AGE		
INFORMATION ON SOL	DIERS TRANSITIONED TO CONNECTIO	.01 (277)	55+ 1		
150					



The above table and charts contain data extracted from the annual TRANSPROC report and is filtered to show Active Component Soldiers receiving either an Honorable or an Other than Honorable General Discharge. Some of the data in the above charts contain blank fields and may not reflect the Total number of Soldiers Transitioned to the state.

59

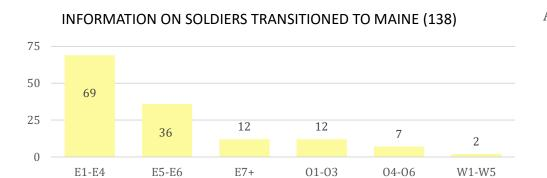
Information on Soldiers Transitioned to Connecticut (277)

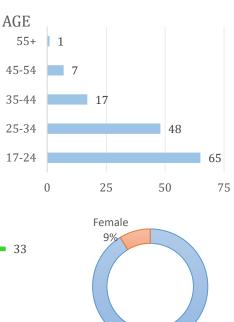


60

Maine

Maine					
Total Army Records	55,247				
Total Soldiers Entered in ME	442				
Total from ME Staying in ME	104		Loss of 338 Mainers		
Total Soldiers Transitioned to ME	138		Gain of 34 non-Mainers		
Entered in ME (442)	Transitioned from a base in ME	0	Staying in ME	0	
	N/A		Going to another state		0
	Transitioned from a base NOT in ME	442	Going to ME	104	
			Going to another state		338
Did not enter in ME (54,805)	Transitioned from a base in ME	0	Staying in ME	0	
			Going to another state		0
	Transitioned from a base NOT in ME	54,805	Going to ME	34	
			Going to another state		54,771
			Total to Maine	138	
			Total to another state		55,109

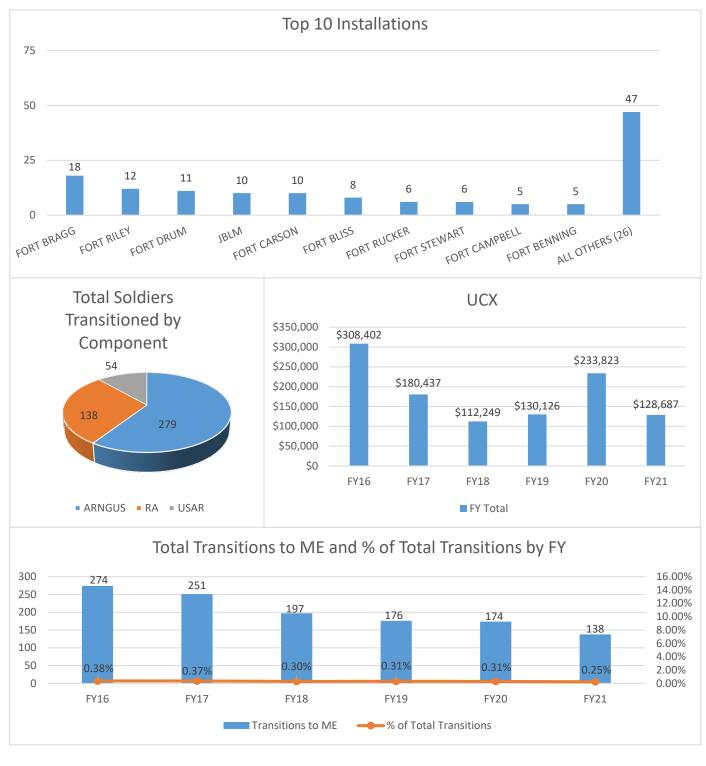




Retirement **TOP 5 MOS SERIES** 20% 11- Infantry 33 91- Mechanics 16 13- Field Artillery 12 68- Medical 11 25- Signal 9 Separation Male 80% 91%

61

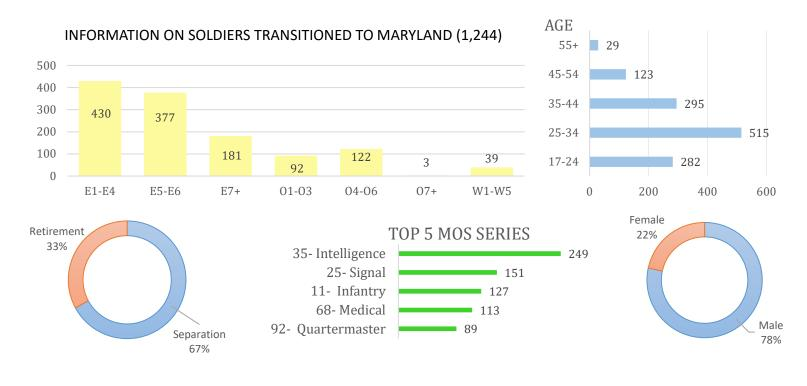
Information on Soldiers Transitioned to Maine (138)



62

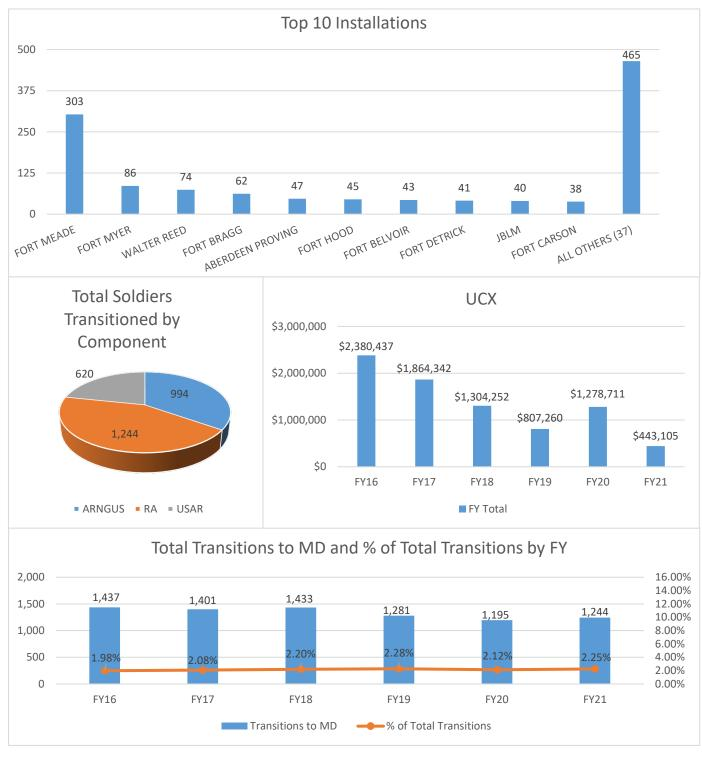
Maryland

Maryland					
Total Army Records	55,247				
Total Soldiers Entered in MD	1,340				
Total from MD Staying in MD	464		Loss of 876 Marylanders		
Total Soldiers Transitioned to MD	1,244		Gain of 780 non-Maryland	ders	
Entered in MD (1,340)	Transitioned from a base in MD	66	Staying in MD	54	
	Fort Meade 36(33/3)		Going to another state		12
	Aberdeen Proving Ground 4(2/2)				
	Walter Reed 23(17/6)				
	Fort Detrick 3(2/1)				
	Transitioned from a base NOT in MD	1,274	Going to MD	410	
			Going to another state		864
Did not enter in MD (53,907)	Transitioned from a base in MD	832	Staying in MD	411	
			Going to another state		421
	Transitioned from a base NOT in MD	53,075	Going to MD	369	
			Going to another state		52,706
			Total to Maryland	1,244	
			Total to another state		54,003



63

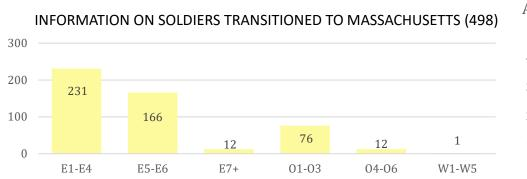
Information on Soldiers Transitioned to Maryland (1,244)

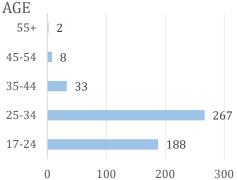


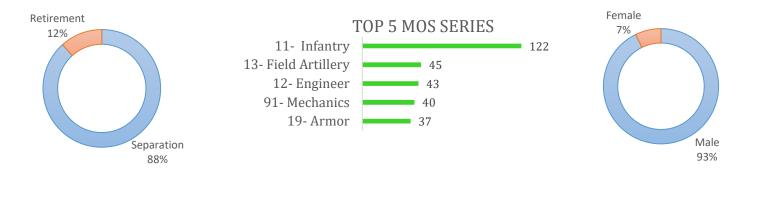
64

Massachusetts

Massachusetts					
Total Army Records	55,247				
Total Soldiers Entered in MA	1,036				
Total from MA Staying in MA	310		Loss of 726 Massachusettsa	ins	
Total Soldiers Transitioned to MA	498		Gain of 188 non-Massachus	settsans	
Entered in MA (1,036)	Transitioned from a base in MA	0	Staying in MA	0	
	N/A		Going to another state		0
	Transitioned from a base NOT in MA	1,036	Going to MA	310	
			Going to another state		726
Did not enter in MA (54,211)	Transitioned from a base in MA	0	Staying in MA	0	
			Going to another state		0
	Transitioned from a base NOT in MA	54,211	Going to MA	188	
			Going to another state		54,023
			Total to Massachusetts	498	
			Total to another state		54,749

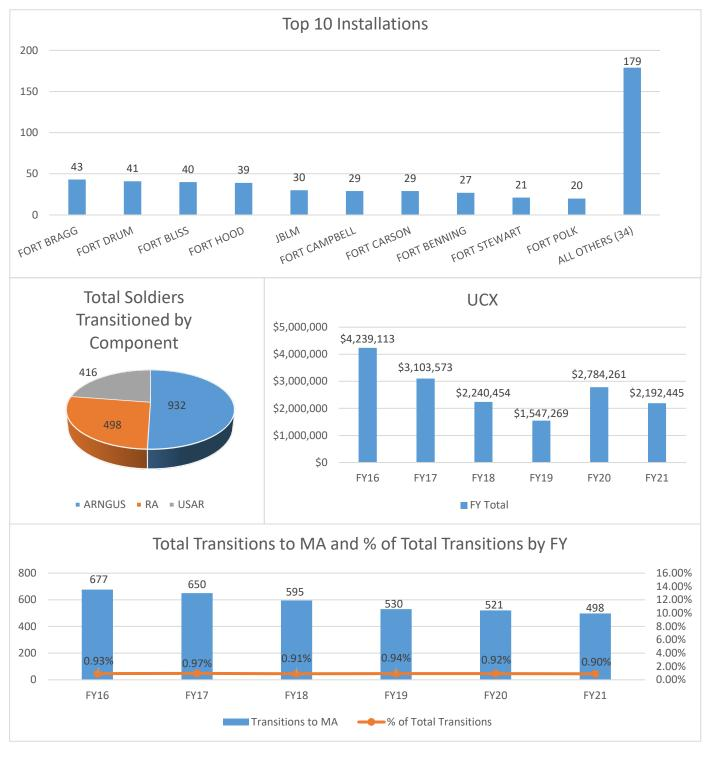






65

Information on Soldiers Transitioned to Massachusetts (498)



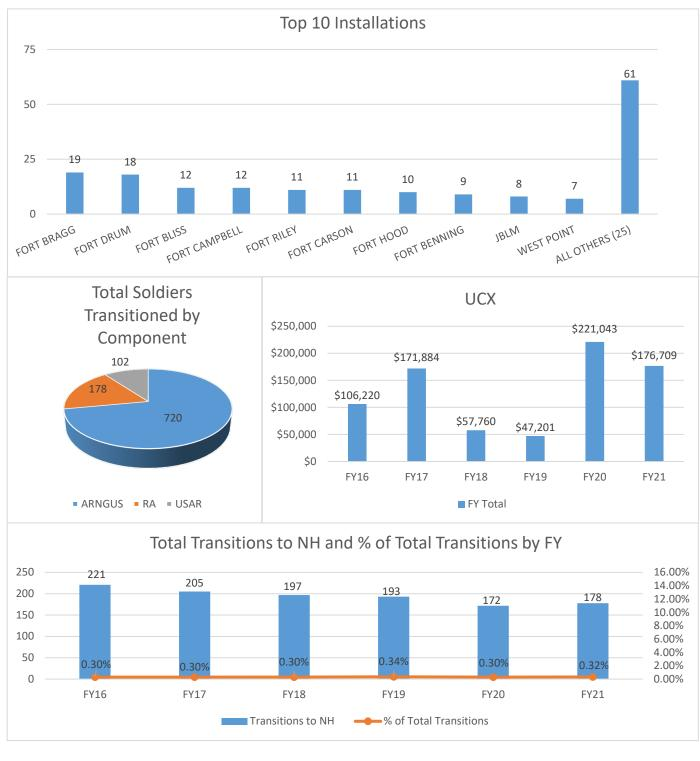
66

New Hampshire

New Hampshir Total Army Rec Total Soldiers E Total from NH S Total Soldiers T	ords Intered in NH Staying in NH				55,247 21 8 178			13 New F	-				
NH					1/8		Gain of	170 non-	new	Hamps	nintes		
Entered in NH	(21)		ransitioned from a A	base in N	Η	0	Staying Going to	in NH o anothe	r state	9	0		0
		Т	ransitioned from a	base NOT	in NH	21	Going to Going to	o NH o anothe	r state	e	8	1	13
Did not enter i	n NH (55,226) Т	ransitioned from a	base in N	Н	0	Staying Going to	in NH 5 anothe	r state	9	0		0
		Т	ransitioned from a	base NOT	in NH	55,226	Going to Going to		r state	9	170 178	55,05	56
							Total to	another	state	9		55,06	59
INFOF 100		I SOL	DIERS TRANSITIC	ONED TO I	NEW HAI	MPSHIRE	: (178)	AGE 55+ 45-54	2				
50 — 25 — 0 —	90	46	5	23	12		2	35-44 25-34 17-24		14		75	1
	E1-E4 I	E5-E6	E7+	01-03	04-06	5 W	1-W5						
Retirement 17%	Separa 83%		1 91- M 12-	Infantry 9- Armor echanics Engineer Artillery		1OS SER 19 18 15 0	AIES 41	0		25 Female 12%	50	75 Mal. 88%	

67

Information on Soldiers Transitioned to New Hampshire (178)



68

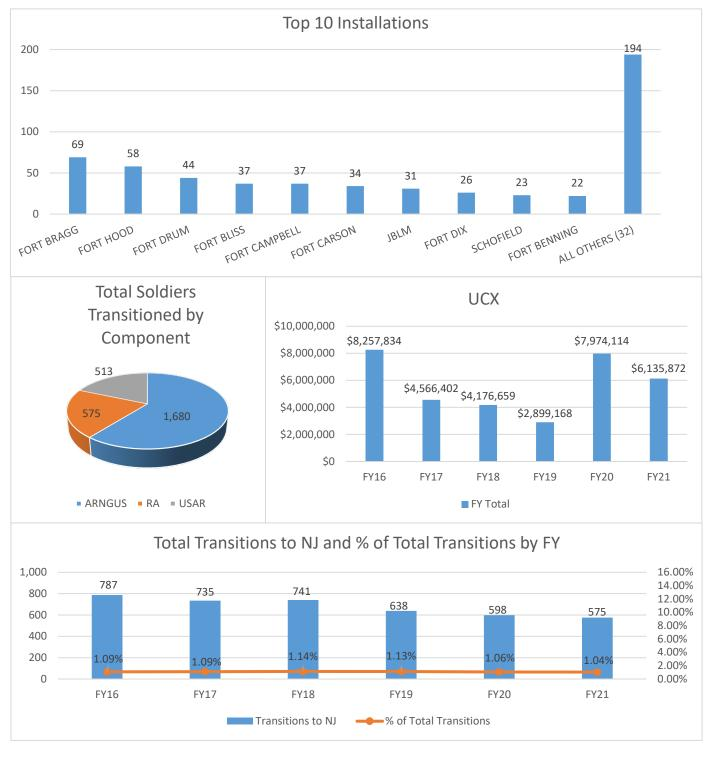
86%

New Jersey

New Jersey Total Army Records Total Soldiers Entered in NJ Total from NJ Staying in NJ Total Soldiers Transitioned to NJ	55,247 732 208 575	Loss of 524 New Jerseyans Gain of 367 non-New Jerseyans
Entered in NJ (732)	Transitioned from a base in NJ 5 Fort Dix 5(2/3)	Staying in NJ2Going to another state3
	Transitioned from a base NOT in NJ 727	Going to NJ206Going to another state521
Did not enter in NJ (54,515)	Transitioned from a base in NJ57Transitioned from a base NOT in NJ54,458	Staying in NJ24Going to another state33Coing to NU242
	Transitioned from a base NOT in NJ 54,458	Going to NJ343Going to another state54,115Total to New Jersey575Total to another state54,672
300 250 —	DIERS TRANSITIONED TO NEW JERSEY (575)	AGE 55+ 4 45-54 14
$ \begin{array}{cccccccccccccccccccccccccccccccccccc$		35-44 54 25-34 270
50 0 E1-E4 E5-E6 E7		17-24 233 0 100 200 300
Retirement 14% Separation	TOP 5 MOS SERIES 11- Infantry 91- Mechanics 92- Quartermaster 13- Field Artillery 12- Engineer 35	- 131 Female

86%

Information on Soldiers Transitioned to New Jersey (575)



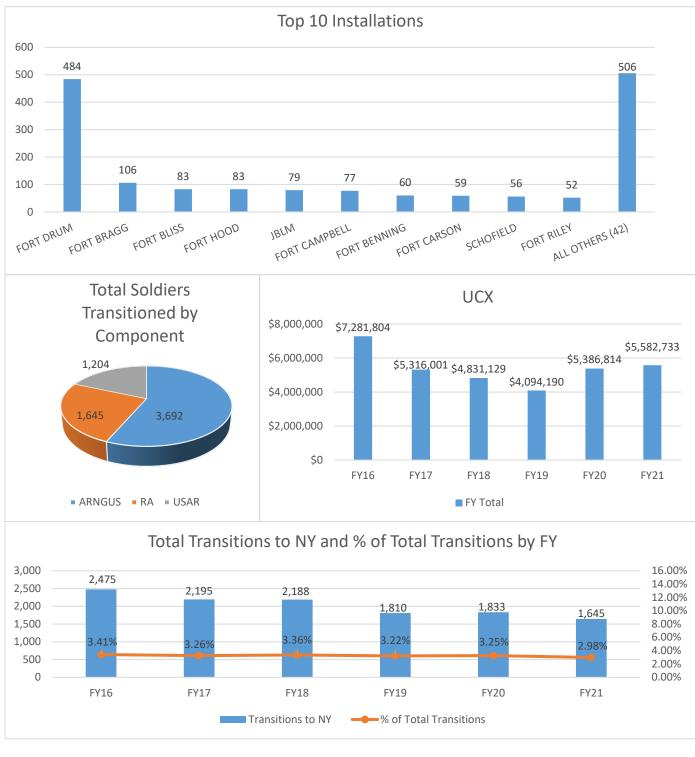
70

New York

Total Sold Total fron	iy Records liers Entere n NY Staying					55,247 3,557 1,114 1,645		oss of 2,443 New Yorkers Gain of 531 non-New Yorkers				
Entered in NY (3,557)		Transitioned from a base in NY Fort Drum 288(207/81) West Point 55(19/36)			343	Staying in N Going to an		226	117			
			Transitio	oned from	n a base NO	T in NY	3,214	Going to NY Going to an		888	2,326	
Did not e	nter in NY (51,690)	Transitio	oned from	n a base in N	NY	2,207	Staying in N		306	1.004	
			Transitio	oned from	n a base NO	T in NY	49,483	Going to an Going to NY Going to an Total to Ne Total to an	, other state w York	225 1,645	1,901 49,258 53,602	
IN 1100 880 660 440 220 0	849	ON ON SOLE	DIERS TRA	ANSITION	IED TO NEV	N YORK (1,645) 18	AGE 55+ 45-54 35-44 25-34 17-24	11 50 193	601	790	
Retire 19		E5-E6		01-03 11- Inf Quarterm 91- Mech Field Art 68- Me	antry aster anics illery	07+ 5 MOS 1 12 112	176 35 0	333	0 Femal 15%	500 e	1000 Male	

71

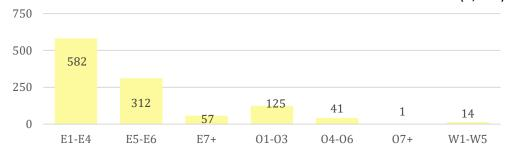
Information on Soldiers Transitioned to New York (1,645)

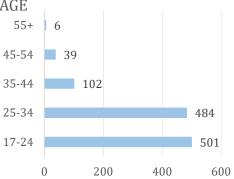


72

Pennsylvania

Pennsylvania					
Total Army Records	55	5,247			
Total Soldiers Entered in PA	1	1,180			
Total from PA Staying in PA		536	Loss of 644 Pennsylv	anians	
Total Soldiers Transitioned to PA	1	1,132	Gain of 596 non-Pen	nsylvanian	S
Entered in PA (1,180)	Transitioned from a base in PA	10	Staying in PA	8	
	Carlisle Barracks 10(8/2)		Going to another state		2
	Transitioned from a base NOT in PA	1,170	Going to PA	528	
			Going to another state		642
		20		40	
Did not enter in PA (54,067)	Transitioned from a base in PA	38	Staying in PA	19	10
			Going to another state		19
	Transitioned from a base NOT in PA	54,029	Going to PA	577	
			Going to another state		53,452
			Total to Pennsylvania	1,132	
			Total to another state		54,115
			AGE		
INFORMATION ON SOL	DIERS TRANSITIONED TO PENNSYLVA	ANIA (1,13	2) 55+ 6		

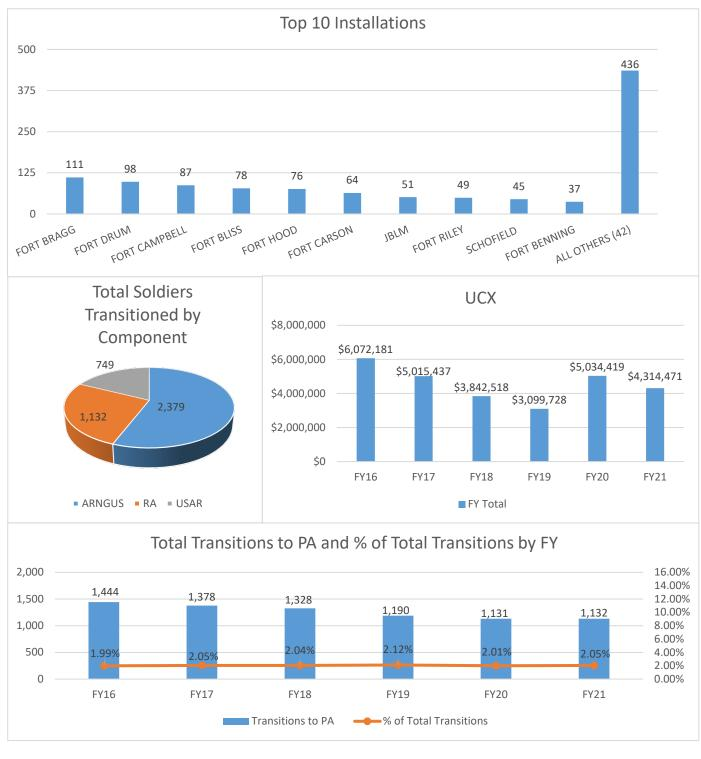






73


Information on Soldiers Transitioned to Pennsylvania (1,132)



74

Virginia

	rmy Recor						5,247				
		ered in VA					1,532				
	om VA Sta						687		845 Virginia		
Total So	oldiers I ra	nsitioned to	VA				2,356	Gain of	1,669 non-V	/irginians	
Entered	d in VA (1,	532)	Transi	tioned from	a base in	VA	164	Staying in V	4	136	
			Fort N	lyer 41(30/	11)			Going to and	other state		28
			Fort E	ustis 46(40/	6)						
				elvoir 47(39)/8)						
				e 30(27/3)							
			Transi	tioned from	i a base NC	OT in VA	1,368	Going to VA		551	
								Going to and	other state		817
Did not	ontor in \	/A (53,715)	Tranci	tioned from	a haca in	\/A	2,111	Staying in V	^	853	
Dia not	. enter m v	/A (55,715)	11 01151			VA	2,111	Going to and		000	1,258
			Transi	tioned from	a hase NC)T in VΔ	51,604	Going to VA	Siller State	816	1,230
			mansi				51,004	Going to and	other state	010	50,788
								Total to Virg		2,356	,
								Total to and	•	_,	52,891
IN	FORMATI	ON ON SOL				IRGINIA (2 356)	AGE	L		
850 -							2,3307	55+	38		
680 -								45-54		380	
510 -								35-44		533	
	717	634									
340 —			363		361			25-34			859
170 —			505	197		14	70	17-24		546	
0 —	E1-E4	E5-E6	E7+	01-03	04-06	07+		· · · · · · · · · · · · · · · · · · ·	0	500	1000
	LT-LT	LJ-LU	L/ '	01-03	01-00	07+	VV T - VV	5			

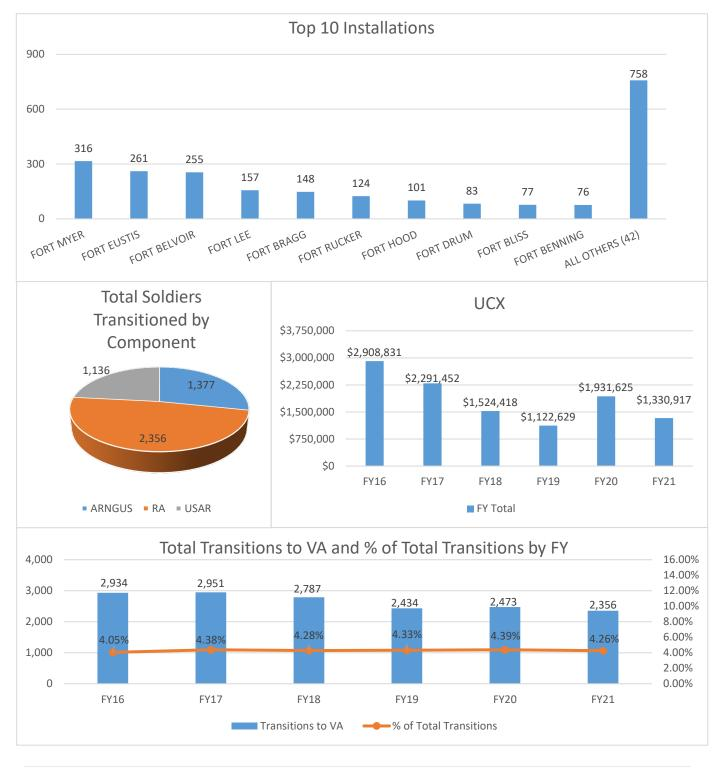


75

Male

81%

Information on Soldiers Transitioned to Virginia (2,356)



76

West Virginia

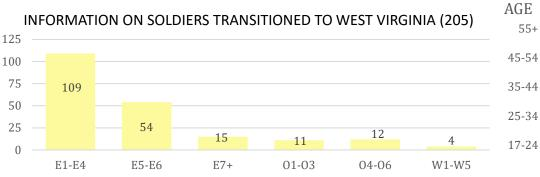
Retirement

19%

Separation

81%

West Virginia					
Total Army Records	55,247				
Total Soldiers Entered in WV	306				
Total from WV Staying in WV	74		Loss of 232 West Virginians		
Total Soldiers Transitioned to WV	205		Gain of 131 non-West Vir	ginians	
Entered in WV (306)	Transitioned from a base in WV	0	Staying in WV	0	
	N/A		Going to another state		0
	Transitioned from a base NOT in WV	306	Going to WV	74	
			Going to another state		232
Did not enter in WV (54,941)	Transitioned from a base in WV	0	Staying in WV	0	
			Going to another state		0
	Transitioned from a base NOT in WV	54,941	Going to WV	131	
			Going to another state		54,810
			Total to West Virginia	205	
			Total to another state		55,042



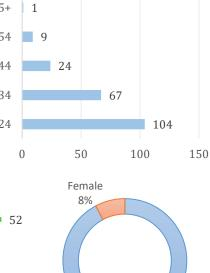
11- Infantry

91- Mechanics

19- Armor

15-Aviation

13- Field Artillery



92%

Male

77

The above table and charts contain data extracted from the annual TRANSPROC report and is filtered to show Active Component Soldiers receiving either an Honorable or an Other than Honorable General Discharge. Some of the data in the above charts contain blank fields and may not reflect the Total number of Soldiers Transitioned to the state.

TOP 5 MOS SERIES

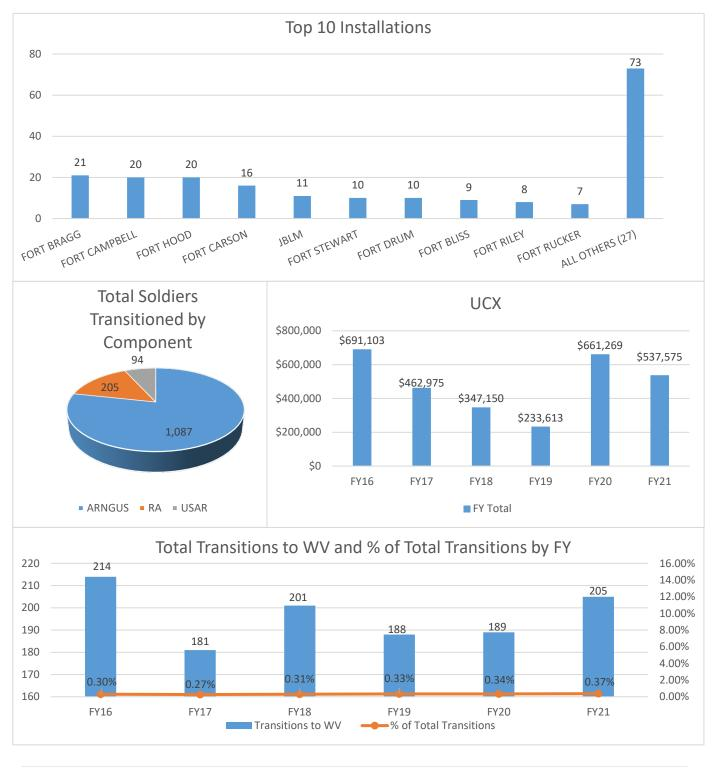
20

18

15

12

Information on Soldiers Transitioned to West Virginia (205)



78

SOUTH

Southern Region

Contact Information: LTC Keith Wilson keith.w.wilson8.mil@mail.mil 1SG Jerry Delancey Jr jerry.l.delancey2.mil@mail.mil



SOUTH

PAGE INTENTIONALLY LEFT BLANK

Alabama

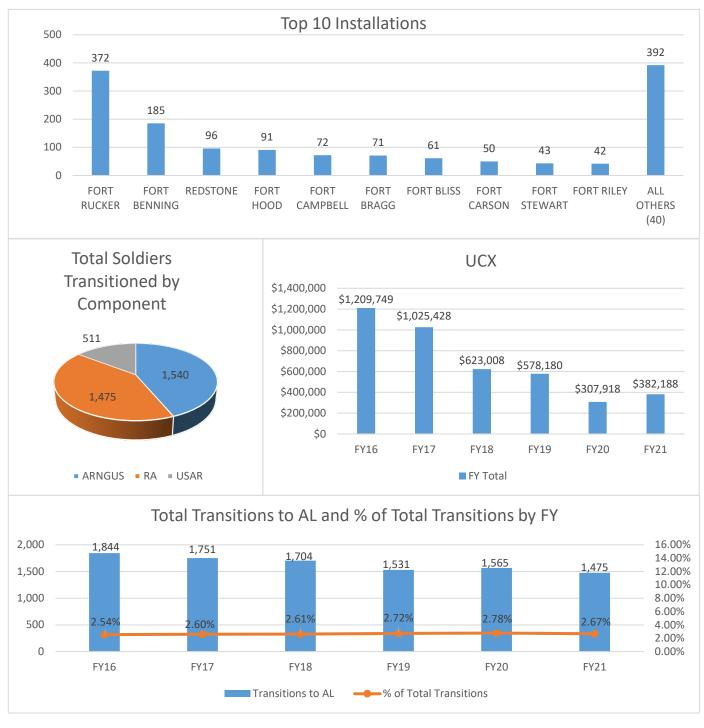
Alabama					
Total Army Records	55,247				
Total Soldiers Entered in AL	2,136				
Total from AL staying in AL	629		Loss of 1,507 Alabamans		
Total Soldiers Transitioned to AL	1,475		Gain of 846 non-Alabama	ans	
Entered in AL (2,136)	Transitioned from a base in AL	155	Staying in AL	91	
	Fort Rucker 145(81/64)		Going to another state		64
	Redstone Arsenal 10(10/0)				
	Transitioned from a base NOT in AL	1,981	Going to AL	538	
			Going to another state		1,443
Did not enter in AL (53,111)	Transitioned from a base in AL	1,891	Staying in AL	377	
			Going to another state		1,514
	Transitioned from a base NOT in AL	51,220	Going to AL	469	
			Going to another state		50,751
			Total to Alabama	1,475	
			Total to another state		53,772

AGE INFORMATION ON SOLDIERS TRANSITIONED TO ALABAMA (1,475) 55+ 25 600 45-54 160 450 35-44 278 507 490 235 300 25-34 610 104 150 79 58 17-24 402 2 0 0 200 400 600 800 E1-E4 E5-E6 E7+ 01-03 04-06 07+ W1-W5 Female 12% **TOP 5 MOS SERIES** Retirement 34% 15-Aviation 247 11- Infantry 246 92- Quartermaster **1**49 68- Medical 90 91- Mechanics 86 Male Separation 88% 66%

The above table and charts contain data extracted from the annual TRANSPROC report and is filtered to show Active Component Soldiers receiving either an Honorable or an Other than Honorable General Discharge. Some of the data in the above charts contain blank fields and may not reflect the Total number of Soldiers Transitioned to the state.

81

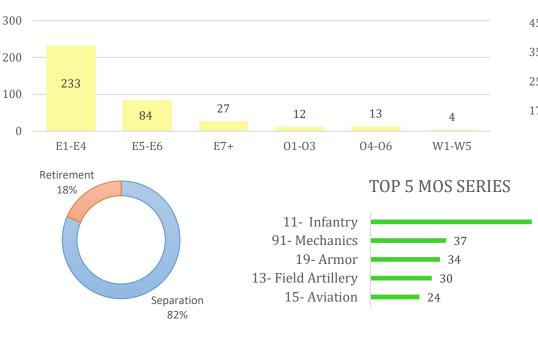
Information on Soldiers Transitioned to Alabama (1,475)

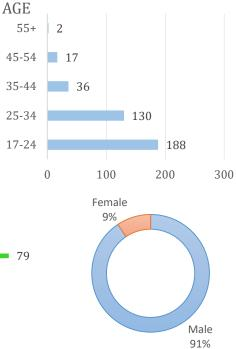


Arkansas

Arkansas					
Total Army Records	55,247				
Total Soldiers Entered in AR	408				
Total from AR staying in AR	208		Loss of 200 Arkansans		
Total Soldiers Transitioned to AR	373		Gain of 165 non-Arkansa	ins	
Entered in AR (408)	Transitioned from a base in AR	0	Staying in AR	0	
	N/A		Going to another state		0
	Transitioned from a base NOT in AR	408	Going to AR	208	
			Going to another state		200
Did not enter in AR (54,839)	Transitioned from a base in AR	0	Staying in AR	0	
			Going to another state		0
	Transitioned from a base NOT in AR	54,839	Going to AR	165	
			Going to another state		54,674
			Total to Arkansas	373	
			Total to another state		54,874

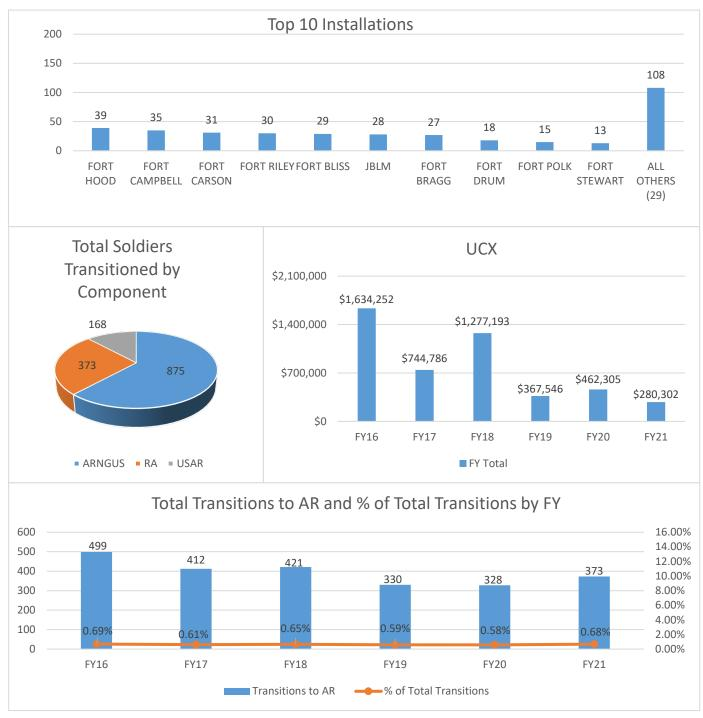
INFORMATION ON SOLDIERS TRANSITIONED TO ARKANSAS (373)





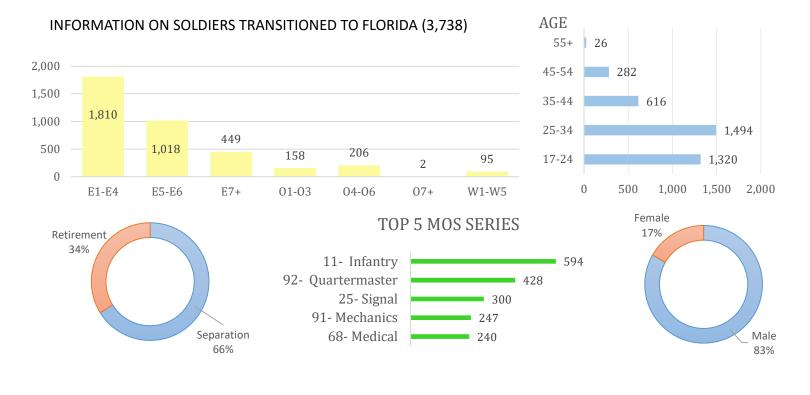
83

Information on Soldiers Transitioned to Arkansas (373)



Florida

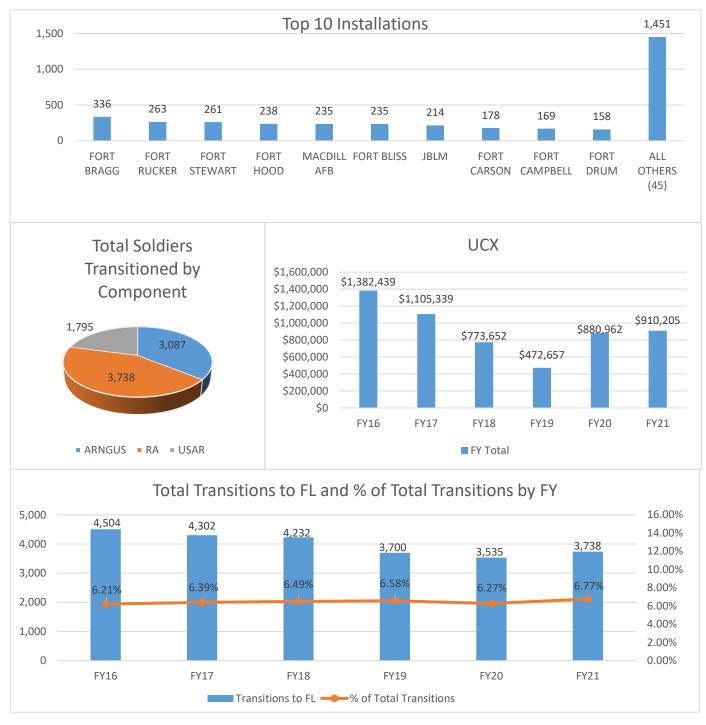
Florida					
Total Army Records		55,247			
Total Soldiers Entered in FL		4,259			
Total from FL staying in FL		2,249	Loss of 2,010 Floridians		
Total Soldiers Transitioned to FL		3,738	Gain of 1,489 non-Floridia	ans	
Entered in FL (4,259)	Transitioned from a base in FL	32	Staying in FL	32	
	MacDill, AFB 32(32/0)		Going to another state		0
	Transitioned from a base NOT in FL	4,227	Going to FL	2,217	
			Going to another state		2,010
Did not enter in FL (50,988)	Transitioned from a base in FL	257	Staying in FL	203	
			Going to another state		54
	Transitioned from a base NOT in FL	50,731	Going to FL	1,286	
			Going to another state		49,445
			Total to Florida	3,738	
			Total to another state		51,509



The above table and charts contain data extracted from the annual TRANSPROC report and is filtered to show Active Component Soldiers receiving either an Honorable or an Other than Honorable General Discharge. Some of the data in the above charts contain blank fields and may not reflect the Total number of Soldiers Transitioned to the state.

85

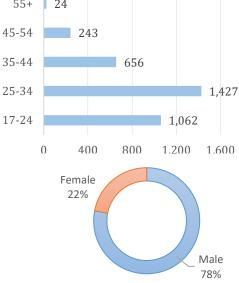
Information on Soldiers Transitioned to Florida (3,738)



Georgia

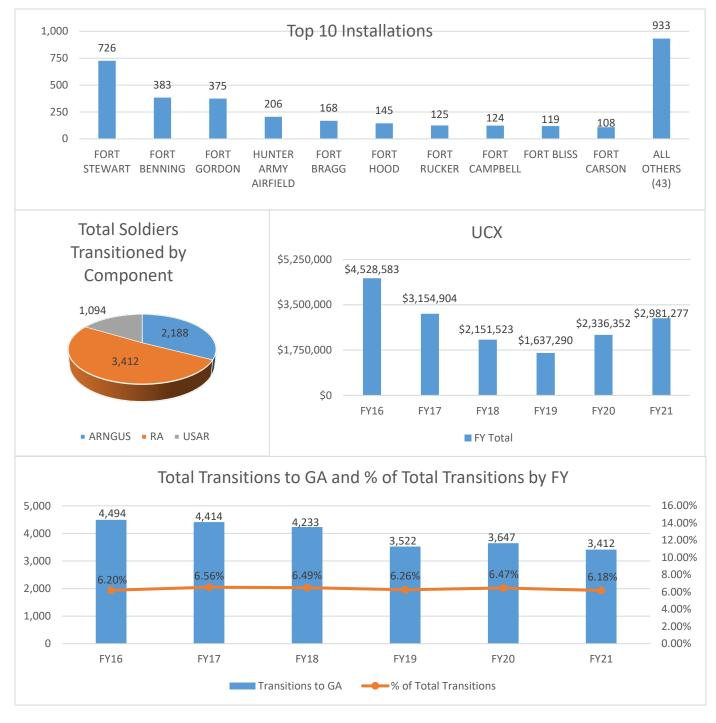
Georgia					
Total Army Records	55,247				
Total Soldiers Entered in GA	2,771				
Total from GA staying in GA	1,094		Loss of 1,677 Georgians		
Total Soldiers Transitioned to GA	3,412		Gain of 2,318 non-Georg	ians	
Entered in GA (2,771)	Transitioned from a base in GA	414	Staying in GA	301	
	Fort Benning 159(95/64)		Going to another state		113
	Fort Gordon 55(47/8)				
	Fort Stewart 156(119/37)				
	Hunter Army Airfield 44(40/4)				
	Transitioned from a base NOT in GA	2,357	Going to GA	793	
			Going to another state		1,564
Did not enter in GA (52,476)	Transitioned from a base in GA	5 <i>,</i> 032	Staying in GA	1,389	
			Going to another state		3,643
	Transitioned from a base NOT in GA	47,444	Going to GA	929	
			Going to another state		46,515
			Total to Georgia	3,412	
			Total to another state		51,835
INFORMATION ON SOLDIER	S TRANSITIONED TO GEORGIA (3,412)	AGE		
1,600		,	55+ 24		
1,000			45-54 243		
1,200 —					
800 1,434			35-44 6	56	
800	89				4 405





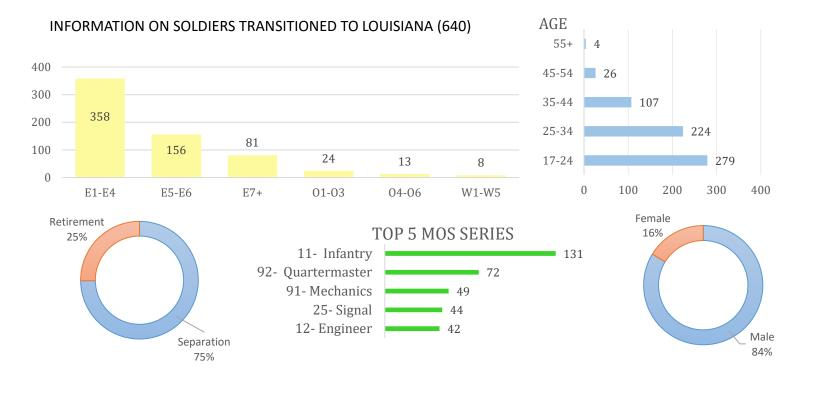
87

Information on Soldiers Transitioned to Georgia (3,412)



Louisiana

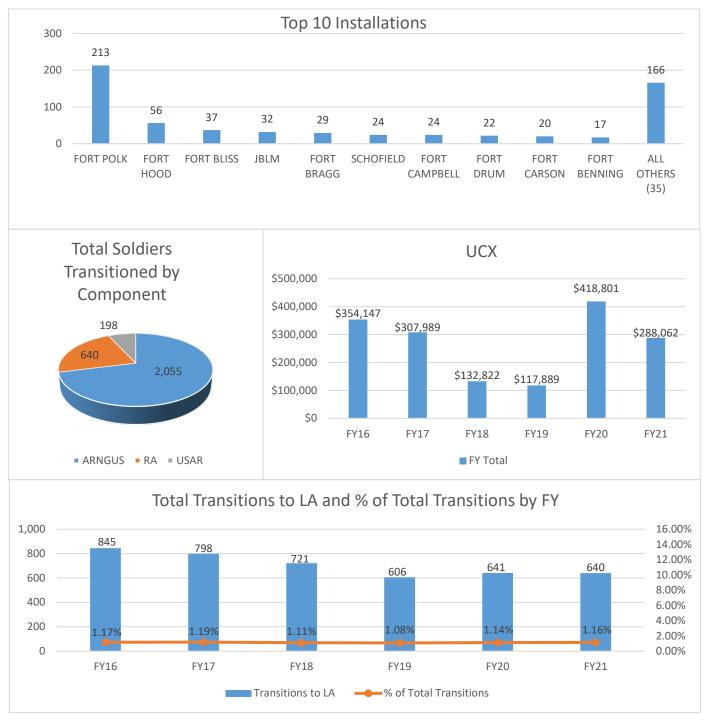
Louisiana					
Total Army Records	55,247				
Total Soldiers Entered in LA	1,103				
Total from LA staying in LA	365		Loss of 738 Louisianians		
Total Soldiers Transitioned to LA	640		Gain of 275 non-Louisiania	ans	
Entered in LA (1,103)	Transitioned from a base in LA	87	Staying in LA	54	
	Fort Polk 87(54/33)		Going to another state		33
	Transitioned from a base NOT in LA	1,016	Going to LA	311	
			Going to another state		705
Did not enter in LA (54,144)	Transitioned from a base in LA	1,265	Staying in LA	159	
			Going to another state		1,106
	Transitioned from a base NOT in LA	52,879	Going to LA	116	
			Going to another state		52,763
			Total to Louisiana	640	
			Total to another state		54,607



The above table and charts contain data extracted from the annual TRANSPROC report and is filtered to show Active Component Soldiers receiving either an Honorable or an Other than Honorable General Discharge. Some of the data in the above charts contain blank fields and may not reflect the Total number of Soldiers Transitioned to the state.

89

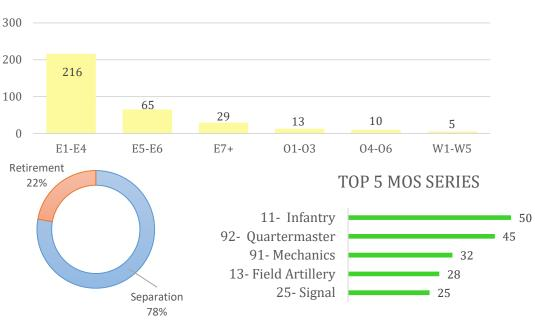
Information on Soldiers Transitioned to Louisiana (640)

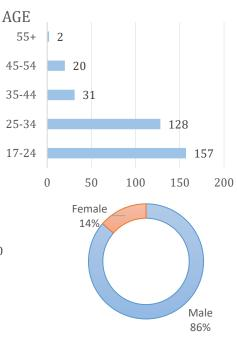


Mississippi

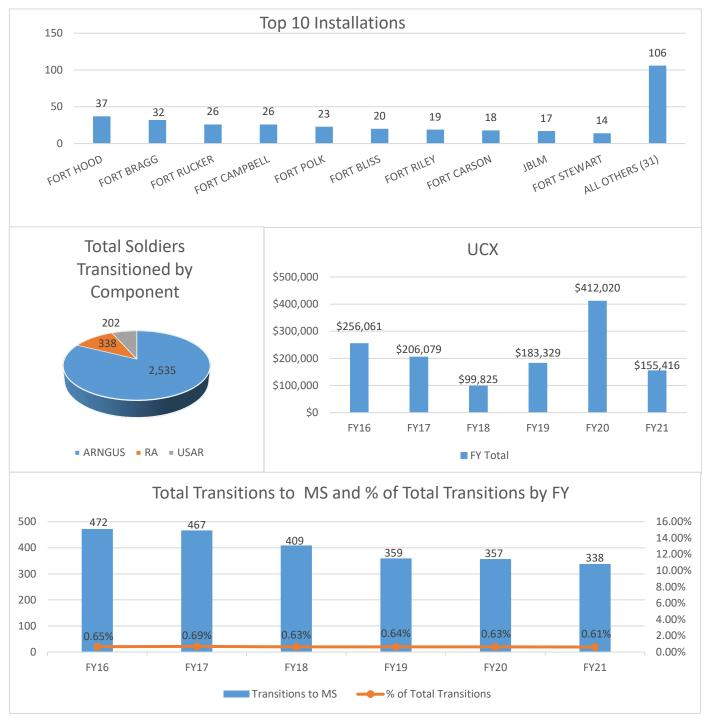
Mississippi					
Total Army Records	55,247				
Total Soldiers Entered in MS	292				
Total from MS staying in MS	127		Loss of 165 Mississippians		
Total Soldiers Transitioned to MS	338		Gain of 211 non-Mississip	pians	
Entered in MS (292)	Transitioned from a base in MS	0	Staying in MS	0	
	N/A		Going to another state		0
	Transitioned from a base NOT in MS	292	Going to MS	127	
			Going to another state		165
Did not enter in MS (54,955)	Transitioned from a base in MS	0	Staying in MS	0	
			Going to another state		0
	Transitioned from a base NOT in MS	54,955	Going to MS	211	
			Going to another state		54,744
			Total to Mississippi	338	
			Total to another state		54,909

INFORMATION ON SOLDIERS TRANSITIONED TO MISSISSIPPI (338)



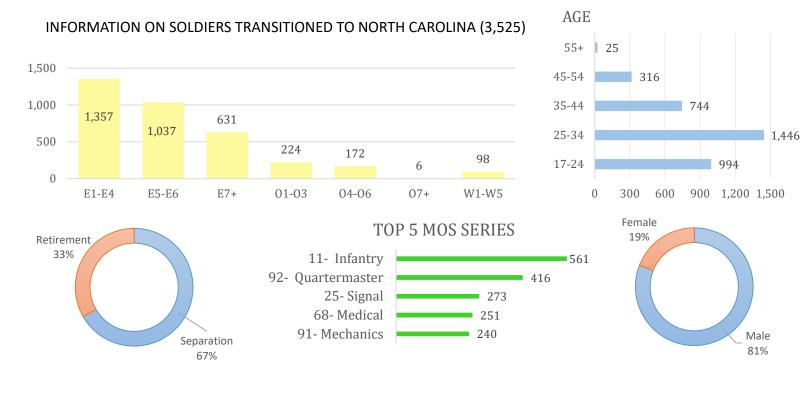


Information on Soldiers Transitioned to Mississippi (338)



North Carolina

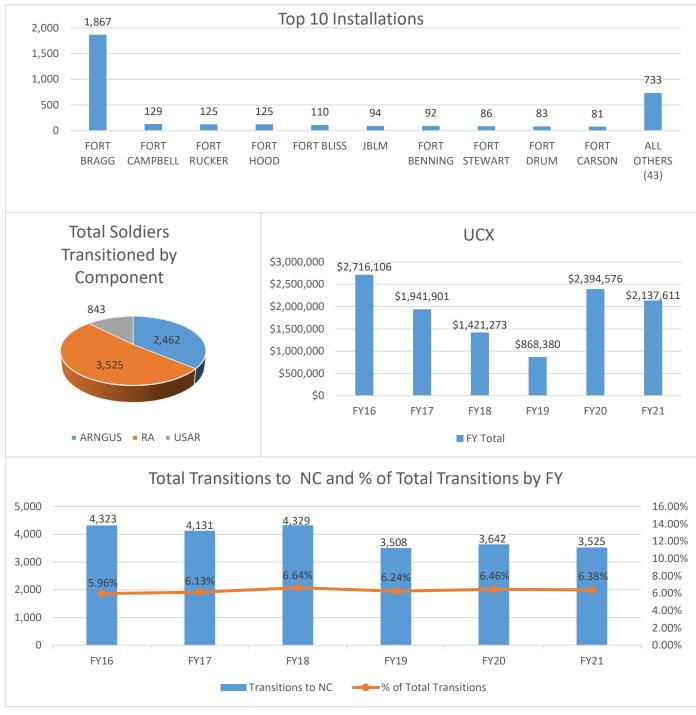
North Carolina					
Total Army Records	55,247				
Total Soldiers Entered in NC	2,435				
Total from NC staying in NC	1,335		Loss of 1,100 North Caroli	nians	
Total Soldiers Transitioned to NC	3,525		Gain of 2,190 non-North C	arolinians	
Entered in NC (2,435)	Transitioned from a base in NC	414	Staying in NC	347	
	Fort Bragg 414(347/67)		Going to another state		67
	Transitioned from a base NOT in NC	2,021	Going to NC	988	
			Going to another state		1,033
Did not enter in NC (52,812)	Transitioned from a base in NC	4,738	Staying in NC	1,520	
			Going to another state		3,218
	Transitioned from a base NOT in NC	48,074	Going to NC	670	
			Going to another state		47,404
			Total to North Carolina	3,525	
			Total to another state		51,722



The above table and charts contain data extracted from the annual TRANSPROC report and is filtered to show Active Component Soldiers receiving either an Honorable or an Other than Honorable General Discharge. Some of the data in the above charts contain blank fields and may not reflect the Total number of Soldiers Transitioned to the state.

93

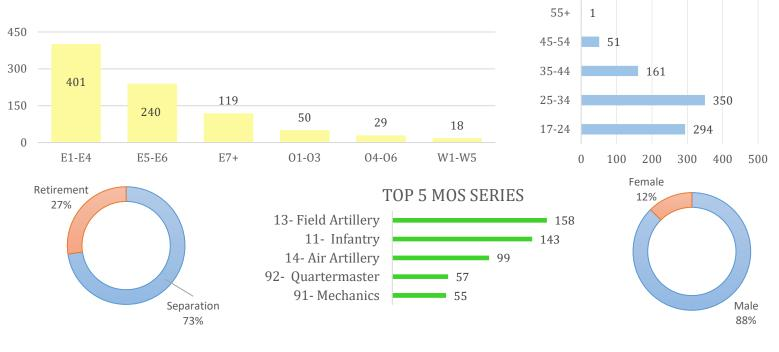
Information on Soldiers Transitioned to North Carolina (3,525)



Oklahoma

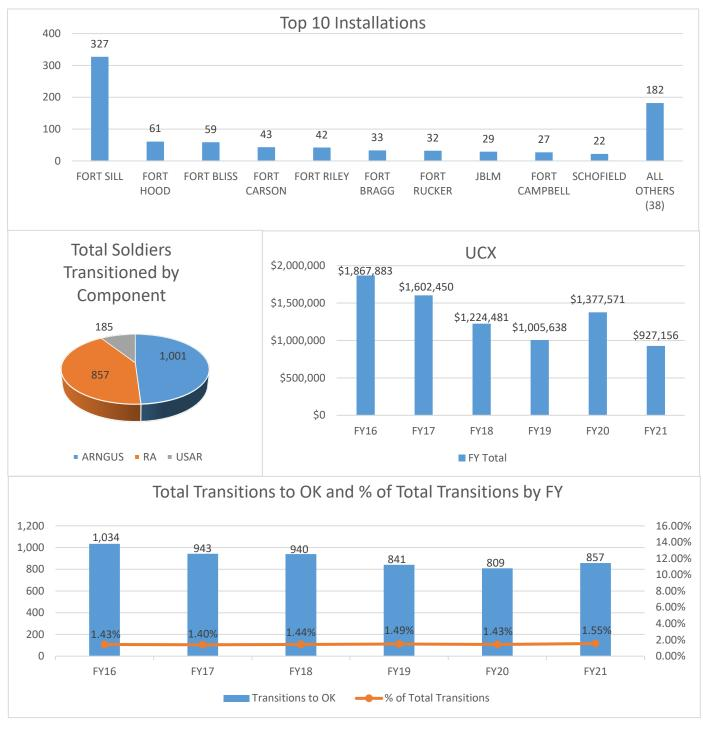
Oklahoma					
Total Army Records	55,247				
Total Soldiers Entered in OK	968				
Total from OK staying in OK	377		Loss of 591 Oklahomans		
Total Soldiers Transitioned to OK	857		Gain of 480 non-Oklahom	ans	
Entered in OK (968)	Transitioned from a base in OK	79	Staying in OK	49	
	Fort Sill 79(49/30)		Going to another state		30
	Transitioned from a base NOT in OK	889	Going to OK	328	
			Going to another state		561
Did not enter in OK (54,279)	Transitioned from a base in OK	1,010	Staying in OK	278	
			Going to another state		732
	Transitioned from a base NOT in OK	53,269	Going to OK	202	
			Going to another state		53,067
			Total to Oklahoma	857	
			Total to another state		54,390

INFORMATION ON SOLDIERS TRANSITIONED TO OKLAHOMA (857)



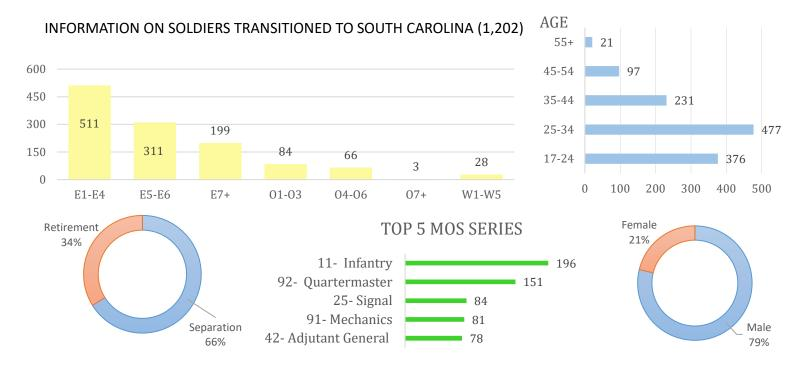
AGE

Information on Soldiers Transitioned to Oklahoma (857)

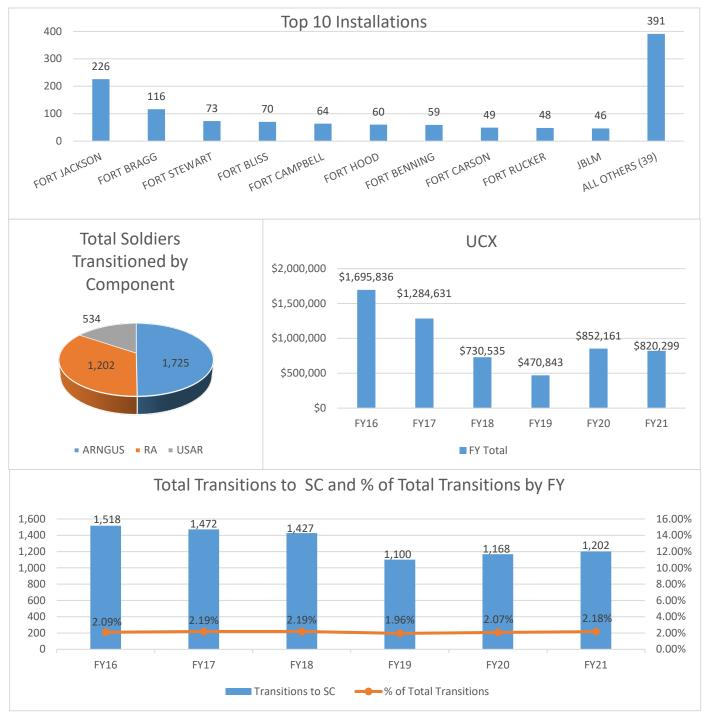


South Carolina

South Carolina					
Total Army Records	55,247				
Total Soldiers Entered in SC	1,380				
Total from SC staying in SC	613		Loss of 767 Sou	uth Carolin	ians
Total Soldiers Transitioned to SC	1,202		Gain of 589 no	n-South Ca	rolinians
Entered in SC (1,380)	Transitioned from a base in SC	51	Staying in SC	42	
	Fort Jackson 51(42/9)		Going to another state		9
	Transitioned from a base NOT in SC	1,329	Going to SC	571	
			Going to another state		758
Did not enter in SC (53,867)	Transitioned from a base in SC	676	Staying in SC	184	
			Going to another state	-	492
	Transitioned from a base NOT in SC	53,191	Going to SC	405	
			Going to another state		52,786
			Total to South Carolina	1,202	
			Total to another state		54,045



Information on Soldiers Transitioned to South Carolina (1,202)



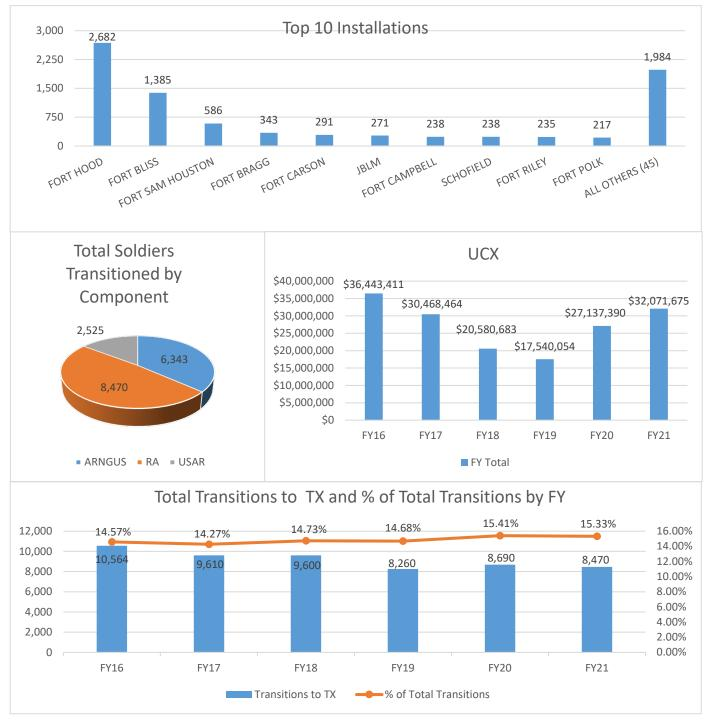
70%

Texas

Texas Total Army Records Total Soldiers Entered in TX Total from TX staying in TX Total Soldiers Transitioned to TX				55,247 5,744 3,976 8,470			Loss of 1,768 Texans Gain of 4,494 non-Texans			
Entered in TX (5,744) Did not enter in TX (49,503)				Transitioned from a base in TX Fort Hood 948(872/76) Fort Bliss 599(517/82) Fort Sam Houston 171(149/22)				Staying in TX Going to another state	1,538	180
				Transitioned	l from a ba	ase NOT in TX	4,026	Going to TX Going to another state	2,438	1,588
				Transitioned from a base in TX8,Transitioned from a base NOT in TX41,				Staying in TX Going to another state	3,115	5,261
								Going to TX Going to another state	1,379	39,748
								Total to Texas Total to another state	8,470	46,777
INFORMATION ON SOLDIERS TRANSITIONED TO TEXAS (8							0)	AGE 55+ 81		
4,000 — 3,000 —								45-54 697		
2,000 —	3,895		1 101					35-44	1,612	
1,000 -		2,368	1,191	388	432	6	190	25-34		3,149 2,931
0 —	E1-E4	E5-E6	E7+	01-03	04-06	07+	W1-W5	0 1,000	2,000 3,	000 4,000
Retirem 30%		Separa	ation	92- Quart 68 91- M	Infantry	OP 5 MOS S	90 90 777 723 567	Femal 19% 1,173		Male 81%

99

Information on Soldiers Transitioned to Texas (8,470)



100

Contact Information

 TANYA WRIGHT RESEARCH ANALYST
 JOSEPH PRESTIGIACOMO SR. RESEARCH ANALYST

 Image: Constraint of the second second

Tel (703) 545-8242 Tanya.t.wright.ctr@army.mil

Tel (703) 545-8269 joseph.prestigiacomo4.ctr@army.mil

Company Information

U.S. Army Soldier for Life 251 18th Street South, Arlington, VA 22202 Tel (703) 545-2637 Fax (703) 601-1240 soldierforlife.army.mil

